

# **Table of Contents**

1. Overview	2. BASIC Scores History
3. BASIC Measures	4. KPI: BASIC Measures by Cargo Group
5. Estimated ISS Score	6. Investigation Results
7. Penalties History	8. Acute Critical Violations
9. Red Flag Violation Details	10. DOT Registration Information
11. DOT MCS-150 History	12. Crash Summary
13. Inspection Summary	14. KPI: Inspection Viol OOS Rates by Cargo Group
15. FHWA Registration Information	16. FHWA Insurance Information
17. FHWA Authorities	18. Severe Violations
19. Violation Report	20. Violation Summary
21. Violation Enforcement Chronology	22. Inspection Violations & OOS Counts
23. Radius Of Operation	24. Inspection & Crash Locations
25. Cargo Hot Spots	26. Inspection Violations & OOS Chronology
27. Percent of Insp & Crash by State	28. VIN Insp Summary by State
29. Violations By Unit Type	30. Equipment Ownership
31. Equipment Details	32. Vehicle Age
33. States of Power Unit Registrations	34. Equipment Acquisitions
35. Driver Details	36. Shared VIN Summary
37. Shipper Table	38. Safety Summary
39. Safety Details	40. Crash Detail Color Coded
41. Inspections with Shared Equipment	42. Inspection Tabular Details
43. Inspection Summary By Month	44. VIN Inspection Violation Details
45. Inspection History	



Business Address Contact Info FHWA Address Mailing Address

42 CAINA CT (916)-849-5565 42 CAINA CT 42 CAINA CT

SACRAMENTO, CA SACRAMENTO, CA SACRAMENTO, CA

95828 GAGANHEER2050@YAHOO.COM **Phone:**(916)-849-5565 95828

Overview ToC

Operating Status: NOT AUTHORIZED \*Please Note: NOT AUTHORIZED does not apply to Private or

Intrastate operations.

One other company viewed this DOT in the past two months

Crash/PU ratio: 0.0%
Clean Inspection ratio: 100.0%

#### Estimated BASIC Scores (as of 12/27/2024)

	Unsafe Driving	Hours of Service	Driver Fitness	Controlled Sub. and Alcohol	Vehicle Maintenance	HM Compliance	Crash
Relative Scores	0% ⊕	0% ○	0% ○	0% ○	0% ⊕	0% ○	0% ○
Alert Status	No	No	No	No	No	No	No



**Estimated Inspection Selection System (ISS) Score:** 67

Category: Optional Inspect

\* The Estimated ISS score is based on Insufficient Data Algorithm \*

BASIC Scores Histor	y - Unsafe Driving	ToC
---------------------	--------------------	-----

There are no Scores for this BASIC

BASIC Scores History - Hours of Service ToC

There are no Scores for this BASIC

BASIC Scores History - Driver Fitness ToC

There are no Scores for this BASIC

BASIC Scores History - Controlled Substance ToC

There are no Scores for this BASIC



BASIC Scores History - Vehicle Maintenance ToC

There are no Scores for this BASIC

BASIC Scores History - Crash ToC

There are no Scores for this BASIC

BASIC Scores History - Hazmat ToC

There are no Scores for this BASIC



<sup>\*</sup> BASIC Measures are the absolute SMS scores that are compared within each Safety Event Group to determine the BASIC Score percentiles. Averages based on fleets with 1-5 power units.



WHERE TRUTH BUILDS															
BASIC I	Measures	s * - Tabl	e ToC												
UD-Unsafe	Driving, HOS	-Hours of Se	rvice, DF-Dri	ver Fitness,	CS-Controlle	d Substance	s, VM-Vehicl	e Maintenan	ce						
Date	UD Measure	UD AC	UD with Viol	HOS Measure	HOS AC	HOS with Viol	DF Measure	DF AC	DF with Viol	CS Measure	CS AC	CS with Viol	VM Measure	VM AC	VM with Viol
12/2024	0.00	N	0	0.00	N	0	0.00	N	0	0.00	N	0	0.00	N	0
11/2024	7.00	N	1	0.00	N	0	0.00	N	0	0.00	N	0	3.00	N	1
10/2024	7.00	N	1	0.00	N	0	0.00	N	0	0.00	N	0	3.00	N N	1
09/2024	7.00	N	1	0.00	N	0	0.00	N	0	0.00	N	0	3.00	N N	1
08/2024 07/2024	7.00 7.00	N N	1	0.00	N N	0	0.00	N N	0	0.00	N N	0	3.00	N N	1
06/2024	7.00	N	1	0.00	N	0	0.00	N	0	0.00	N	0	3.00	N N	1
05/2024	7.00	N	1	0.00	N	0	0.00	N	0	0.00	N	0	3.00	N	1
04/2024	7.00	N	1	0.00	N	0	0.00	N	0	0.00	N	0	3.00	N	1
03/2024	7.00	N	1	0.00	N	0	0.00	Ν	0	0.00	Ν	0	1.50	N	1
02/2024	5.89	N	1	0.00	N	0	0.00	N	0	0.00	N	0	1.50	N	1
01/2024	5.89	N	1	0.00	N	0	0.00	N	0	0.00	N	0	1.50	N	1
12/2023	5.89	N	1	0.00	N	0	0.00	N	0	0.00	N	0	1.50	N	1
11/2023	11.78	N	1	0.00	N	0	0.00	N	0	0.00	N	0	2.50	N	2
10/2023	11.78	N	1	0.00	N	0	0.00	N	0	0.00	N	0	2.50	N N	2
09/2023 08/2023	11.78	N N	1	0.00	N N	0	1.42 1.42	N N	1	0.00	N N	0	2.50	N N	2
07/2023	11.78 11.78	N N	1	0.00	N N	0	2.50	N N	1	0.00	N N	0	2.50 2.50	N N	2
06/2023	11.78	N	1	0.00	N	0	2.50	N	1	0.00	N	0	2.50	N	2
05/2023	17.68	N	1	0.00	N	0	2.00	N	1	0.00	N	0	2.60	N	2
04/2023	17.68	N	1	0.00	N	0	2.00	Ν	1	0.00	Ν	0	2.60	N	2
03/2023	17.68	N	1	0.00	N	0	1.65	N	1	0.00	N	0	2.16	N	2
02/2023	16.17	N	1	0.00	N	0	1.65	N	1	0.00	N	0	2.16	N	2
01/2023	16.17	N	1	0.00	N	0	1.65	N	1	0.00	N	0	2.16	N	2
12/2022	16.17	N	1	0.00	N	0	1.65	N	1	0.00	N	0	2.16	N	2
11/2022	0.00	N	0	0.00	N	0	5.00	N	1	0.00	N	0	2.00	N N	1
10/2022 09/2022	0.00	N N	0	0.00	N N	0	5.00 4.00	N N	1	0.00	N N	0	2.00 1.60	N N	1
08/2022	0.00	N	0	0.00	N	0	4.00	N	1	0.00	N	0	1.60	N	1
07/2022	0.00	N	0	0.00	N	0	4.00	N	1	0.00	N	0	1.60	N	1
06/2022	0.00	N	0	0.00	N	0	4.00	N	1	0.00	N	0	1.60	N	1
05/2022	0.00	N	0	0.00	N	0	5.00	N	1	0.00	N	0	2.00	N	1
04/2022	0.00	N	0	0.00	N	0	5.00	N	1	0.00	N	0	2.00	N	1
03/2022	0.00	N	0	0.00	N	0	10.00	N	1	0.00	N	0	4.00	N	1
02/2022	0.00	N	0	0.00	N	0	10.00	N	1	0.00	N	0	4.00	N	1
01/2022	0.00	N	0	0.00	N	0	10.00	N	1	0.00	N	0	4.00	N N	1
12/2021 11/2021	0.00	N	0	0.00	N	0	10.00	N	1	0.00	N	0	4.00	N N	1
10/2021	0.00	N N	0	0.00	N N	0	0.00	N N	0	0.00	N N	0	0.00	N N	0
09/2021	0.00	N	0	0.00	N	0	0.00	N	0	0.00	N	0	0.00	N	0
08/2021	0.00	N	0	0.00	N	0	0.00	N	0	0.00	N	0	0.00	N	0
07/2021	0.00	N	0	0.00	N	0	0.00	N	0	0.00	N	0	0.00	N	0
06/2021	0.00	N	0	0.00	N	0	0.00	N	0	0.00	N	0	0.00	N	0
05/2021	0.00	N	0	0.00	N	0	0.00	N	0	0.00	N	0	0.00	N	0
04/2021	0.00	N	0	0.00	N	0	0.00	N	0	0.00	N	0	0.00	N	0
03/2021	0.00	N	0	0.00	N	0	0.00	N	0	0.00	N	0	0.00	N	0
02/2021	0.00	N	0	0.00	N	0	0.00	N	0	0.00	N	0	0.00	N N	0
01/2021	0.00	N N	0	0.00	N N	0	0.00	N N	0	0.00	N N	0	0.00	N N	0
12/2020 11/2020	0.00	N N	0	0.00	N N	0	0.00	N N	0	0.00	N N	0	0.00	N N	0
10/2020	0.00	N	0	0.00	N	0	0.00	N	0	0.00	N	0	0.00	N N	0
09/2020	0.00	N	0	0.00	N	0	0.00	N	0	0.00	N	0	0.00	N	0
08/2020	0.00	N	0	0.00	N	0	0.00	N	0	0.00	N	0	0.00	N	0
07/2020	0.00	N	0	0.00	N	0	0.00	N	0	0.00	N	0	0.00	N	0
06/2020	0.00	N	0	0.00	N	0	0.00	N	0	0.00	N	0	0.00	N	0
05/2020	0.00	N	0	0.00	N	0	0.00	N	0	0.00	N	0	0.00	N	0
04/2020	0.00	N	0	0.00	N	0	0.00	N	0	0.00	N	0	0.00	N	0



# 1-800-646-5152 in fo@CarrierSoftware.com

| 03/2020 | 0.00 | N | 0 |
|---------|------|---|---|------|---|---|------|---|---|------|---|---|------|---|---|
| 02/2020 | 0.00 | N | 0 |
| 01/2020 | 0.00 | N | 0 |

<sup>\*</sup> BASIC Measures are the absolute SMS scores that are compared within each Safety Event Group to determine the BASIC Score percentiles.

KPI: BASIC Measures by Fleet Size and Cargo Group ToC														
Fleet Size: 1-5 PUs														
	Unsafe Driving Hours of Service Driver Fitness Controlled Vehicle HM Compliance Crash Substance Maintenance											sh		
Cargo Group (Companies)	Avg.	Comp. to Avg.	Avg.	Comp. to Avg.	Avg.	Comp. to Avg.	Avg.	Comp. to Avg.	Avg.	Comp. to Avg.	Avg.	Comp. to Avg.	Avg.	Comp. to Avg.
General Freight (487017)	0.79	Better	0.23	Better	0.20	Better	0.02	Better	1.90	Better	0.01	Better	0.06	Better
HEER TRUCKING INC 0.00 0.00 0.00 0.00 0.00 0.00 0.00														

Estimated ISS Score: 67 Optional Inspect **ToC About the Inspection Selection System** 



Date	Estimated ISS Score	Recommendation	Algorithm
12/27/2024	67	Optional Inspect	Insufficient Data Algorithm
11/29/2024	74	Optional Inspect	Insufficient Data Algorithm
10/25/2024	74	Optional Inspect	Insufficient Data Algorithm
09/27/2024	74	Optional Inspect	Insufficient Data Algorithm
08/30/2024	74	Optional Inspect	Insufficient Data Algorithm
07/26/2024	74	Optional Inspect	Insufficient Data Algorithm
06/28/2024	74	Optional Inspect	Insufficient Data Algorithm
05/31/2024	74	Optional Inspect	Insufficient Data Algorithm
04/26/2024	74	Optional Inspect	Insufficient Data Algorithm
03/29/2024	1	Pass	Safety Algorithm
02/23/2024	1	Pass	Safety Algorithm
01/26/2024	1	Pass	Safety Algorithm
12/29/2023	1	Pass	
	1		Safety Algorithm
11/24/2023		Pass	Safety Algorithm
10/27/2023	1	Pass	Safety Algorithm
09/29/2023	1	Pass	Safety Algorithm
08/25/2023	1	Pass	Safety Algorithm
07/28/2023	1	Pass	Safety Algorithm
06/30/2023	1	Pass	Safety Algorithm
05/26/2023	1	Pass	Safety Algorithm
04/28/2023	1	Pass	Safety Algorithm
03/31/2023	1	Pass	Safety Algorithm
02/24/2023	1	Pass	Safety Algorithm
01/27/2023	1	Pass	Safety Algorithm
12/30/2022	1	Pass	Safety Algorithm
11/25/2022	74	Optional Inspect	Insufficient Data Algorithr
10/28/2022	74	Optional Inspect	Insufficient Data Algorithr
09/30/2022	74	Optional Inspect	Insufficient Data Algorithr
08/26/2022	74	Optional Inspect	Insufficient Data Algorithm
07/29/2022	74	Optional Inspect	Insufficient Data Algorithr
06/24/2022	74	Optional Inspect	Insufficient Data Algorithr
05/27/2022	74	Optional Inspect	Insufficient Data Algorithr
04/29/2022	74	Optional Inspect	Insufficient Data Algorithr
03/25/2022	64	Optional Inspect	Insufficient Data Algorithr
02/25/2022	67	Optional Inspect	Insufficient Data Algorithr
01/28/2022	63	Optional Inspect	Insufficient Data Algorithr
12/31/2021	63	Optional Inspect	Insufficient Data Algorithr
11/26/2021	63	Optional Inspect	Insufficient Data Algorithr
10/29/2021	63	Optional Inspect	Insufficient Data Algorithr
09/24/2021	63	Optional Inspect	Insufficient Data Algorithr
08/27/2021	63	Optional Inspect	Insufficient Data Algorithr
07/30/2021	63	Optional Inspect	Insufficient Data Algorithr
06/25/2021	63	Optional Inspect	Insufficient Data Algorithr
05/28/2021	63	Optional Inspect	Insufficient Data Algorithr
04/30/2021	63	Optional Inspect	Insufficient Data Algorithi
03/26/2021	63	Optional Inspect	Insufficient Data Algorithr
02/26/2021	63	Optional Inspect	Insufficient Data Algorithr
01/29/2021	63	Optional Inspect	Insufficient Data Algorithm
12/18/2020	63	Optional Inspect	Insufficient Data Algorithm
11/27/2020	63	Optional Inspect	Insufficient Data Algorithm
10/30/2020	63	Optional Inspect	Insufficient Data Algorithm
09/25/2020	63	Optional Inspect	Insufficient Data Algorithm
08/28/2020	63		
		Optional Inspect	Insufficient Data Algorithm
07/31/2020	65	Optional Inspect	Insufficient Data Algorithm
06/26/2020	65	Optional Inspect	Insufficient Data Algorithm
05/29/2020	66	Optional Inspect	Insufficient Data Algorithm
04/24/2020 03/27/2020	71 71	Optional Inspect	Insufficient Data Algorithn



02/28/2020	71	Optional Inspect	Insufficient Data Algorithm
01/31/2020	71	Optional Inspect	Insufficient Data Algorithm

Investigation Results ToC

No Investigations reported on FMCSA website

Penalties History ToC

There is a problem with the Penalties data on FMCSA website.

Acute Critical Violations (Based on Investigations as per CSA Methodology Appendix A) ToC

No Data

No red flag violations in the last 24 months

DOT Registration Info	OOT Registration Information: The following information on this specific DOT # is from the Federal DOT (as of Operating Authority										
DOT Registration: 07/09/20	115 Total Power Uni	ts: 1 Total T	rucks: 1 To	otal Trailers: 0 Total Passenger Vehicles							
Status	Entity Type	Organization Type	Nation	Total Cars	Drivers / CDL Drivers						
Α	С	-	US	0	1/1						
MCS-150 Date	Op Codes	Shipper Op Codes	Shipper HazMat Op Codes	Latest Review Type	Latest Review Document Number(Date)						
04/18/2024	А				- (01/01/1900)						
MCS-150 Mileage (Year)	Record Update Date	Transports Hazmats	DOT Census Date	Recordable Accident Rate	Preventable Accident Rate						
78,358 (2023)	04/18/2024	N	07/09/2015	0%	0%						
MCS-151 Mileage	Safety Rating (Date)	SEA Accident	SEA Driver	SEA Vehicle	SEA Management						
0	None (None)	0%	0%	0%	0%						
Classificat	ion Codes	Cargo Carried (per MCS-150)									
Authorize	d-For-Hire	·	Genera	l Freight	General Freight						

DOT MCS-15	0 History To	oC	(as of 03/09/2023 DOT census)									
Census Date	MCS-150 Date	MCS-150 Mileage	VMT Year	Power Units	Drivers	Trailers	Company Rep1	Company Rep2	Email			
3/9/2023	2/28/2023	105029	2022	1	1	1	GAGANDEEP HEER		HEER.TRUCKING@YAHOO.COM			
4/9/2022	3/10/2022	119813	2021	1	1	1	GAGANDEEP HEER		HEER.TRUCKING@YAHOO.COM			
4/9/2021	3/31/2021	79393	2020	1	1	1	GAGANDEEP HEER		HEER.TRUCKING@YAHOO.COM			
3/9/2020	3/6/2020	142094	2019	1	1	1	GAGANDEEP HEER		HEER.TRUCKING@YAHOO.COM			
4/9/2019	3/22/2019	113755	2018	1	1	1	GAGANDEEP HEER		HEER.TRUCKING@YAHOO.COM			
8/9/2018	3/9/2018	120407	2017	1	1	1	GAGANDEEP HEER		HEER.TRUCKING@YAHOO.COM			
4/11/2017	3/18/2016	38431	2015	1	1	1	GAGANDEEP HEER		HEER.TRUCKING@YAHOO.COM			
8/10/2015	7/9/2015	10	2014	1	1	1	GAGANDEEP HEER					

Crash Summary Chart Toccrashes Summary - Chart (based on all available crash data)

No Data



Crashes Summary - Table	(ba	sed on all a	available cr	ash data)	ToC						
	TOTAL	Last 6 months	7-12 months	13-18 months	19-24 months	25-30 months	30-36 months	37-41 months	42-48 months	Over 49 months	
Total Reportable	0	0	0	0	0	0	0	0	0	0	
Fatalities	0	0	0	0	0	0	0	0	0	0	
Injuries	0	0	0	0	0	0	0	0	0	0	
Tow Away	0	0	0	0	0	0	0	0	0	0	
With Citations	0	0	0	0	0	0	0	0	0	0	
Federal Recordable	0	0	0	0	0	0	0	0	0	0	
Preventable	0	0	0	0	0	0	0	0	0	0	
Crash per Pwr Unit	-	0.0%	0.0%	0.0%	0.0%	0.0%	0.0%	0.0%	0.0%	-	

Inspection Summary ToC			
The following inspection information is based vehicle, driver and h		2025. Please note that the total inspections by have included any combination of the be	
Overall	Vehicle	Driver	Hazmat
(Please note that the total inspections number is not necessarily the total of the vehicle, driverand hazmat inspections, as one inspection may have included any combination of the below inspections)  Total Inspections: 1 Total Out of Service: 0 Out of Service: 0% National Average: 20.82% Difference: -20.82%	Total Inspections: 0 Total Out of Service: 0 Out of Service: 0.00% National Average: 24.68% Difference: -24.68%	Total Inspections: 1 Total Out of Service: 0 Out of Service: 0.00% National Average: 6.67% Difference: -6.67%	Total Inspections: 0 Total Out of Service: 0 Out of Service: 0.00% National Average: 2.97% Difference: -2.97%

KPI: Inspection Viol OOS Rates by Cargo Group ToC									
OVERALL VEHICLE DRIVER HAZMAT							MAT		
Cargo Group	Average	Compared to Average							
General Freight	28.74%	Better	24.98%	Better	12.59%	Better	0.22%	Better	
HEER TRUCKING INC	0%		0%		0	%	0%		

FHWA Registr	FHWA Registration Information: The following data on this Motor Carrier is from the Federal Hwy Administration (as of 6/17/2024)										
Docket Number	DOT Number	Company Name	DBA Name	Address	City	State	Country	ZIP Code			
MC925989	2780507	HEER TRUCKING INC		42 CAINA CT	SACRAMENTO	CA	US	95828			
Phone Number	Fax Number	Mail Address	Mail City	Mail State	Mail Contry	Mail ZIP Code	Mail Phone Number	Mail Fax Number			
(916)-849-5565											
Date of Last Change	Freight	Passenger	Household Goods	Active Authority	Pending Authority	Revocation Pending Authority					
6/17/2024	Υ	N	N	/	/	/					

Insurance Required (as of 02/07	7/2025) ToC		
Docket Number	Insurance Type	Insurance Required	Insurance on File
MC925989	BIPD	\$750k	\$0k
MC925989	Cargo	No	No
MC925989	Bond	No	No



Active / Pending Insurance (as of 02/07/2025)

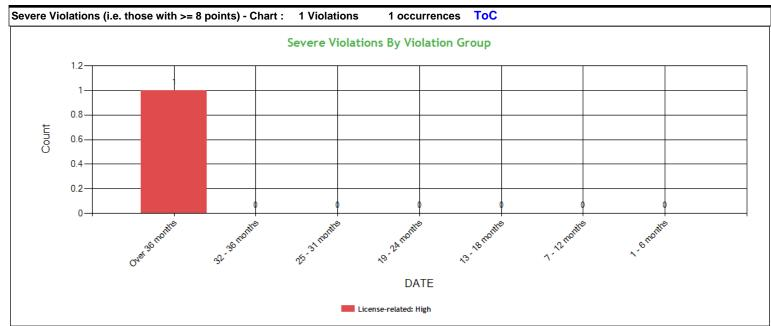
No Data

Insurance H	istory	(as of 02/07	7/2025)					
Docket Number	Form	Туре	Insurance Carrier	Policy/Surety	Coverage From	Coverage To	Effective Date From	Effective Date To
MC925989	91X	BIPD/Primar y	WILSHIRE INSURANCE COMPANY	BA2606930	\$0k	\$750k	05/13/2024	05/13/2024 Cancelled
MC925989	91X	BIPD/Primar y	NORTHLAND INSURANCE COMPANY	WN370424	\$0k	\$750k	03/20/2024	05/29/2024 Cancelled
MC925989	91X	BIPD/Primar y	WILSHIRE INSURANCE COMPANY	BA2606930	\$0k	\$750k	03/20/2021	05/13/2024 Cancelled
MC925989	91X	BIPD/Primar y	WILSHIRE INSURANCE COMPANY	BA2606930	\$0k	\$750k	03/20/2021	03/20/2024 Replaced
MC925989	91X	BIPD/Primar y	NORTHLAND INSURANCE COMPANY	WN253500	\$0k	\$750k	03/20/2019	04/21/2021 Cancelled
MC925989	91X	BIPD/Primar y	NORTHLAND INSURANCE COMPANY	WN253500	\$0k	\$750k	03/20/2019	03/20/2021 Replaced
MC925989	91X	BIPD/Primar y	UNITED FINANCIAL CASUALTY COMPANY	CA 6636493	\$0k	\$750k	03/20/2018	03/20/2019 Replaced
MC925989	91X	BIPD/Primar y	WILSHIRE INSURANCE COMPANY	BA2604756	\$0k	\$750k	03/30/2017	03/20/2018 Replaced
MC925989	91X	BIPD/Primar y	WILSHIRE INSURANCE COMPANY	BA2602618	\$0k	\$750k	09/02/2015	04/06/2017 Cancelled
MC925989	91X	BIPD/Primar y	WILSHIRE INSURANCE COMPANY	BA2602618	\$0k	\$750k	09/02/2015	03/30/2017 Replaced

FHWA Authorities (as of 02/07/2025) ToC											
Docket#	L&I Name	Active Authority	Inactive Authority	Pending Authority	Revocation Pending Authority	Freight	Passenger	Household Goods			
MC925989	HEER TRUCKING INC		Contract /			Yes	No	No			

Authority History (as of 02/07/2025)									
Docket Number	Sub	Auth Type	Original Action	Disposition					
MC925989		CONTRACT	INVOLUNTARY REVOCATION 3/10/2017 12:00:00 AM	DISCONTINUED REVOCATION 3/31/2017 12:00:00 AM					
MC925989		CONTRACT	GRANTED 9/10/2015 12:00:00 AM	REVOKED 6/17/2024 12:00:00 AM					



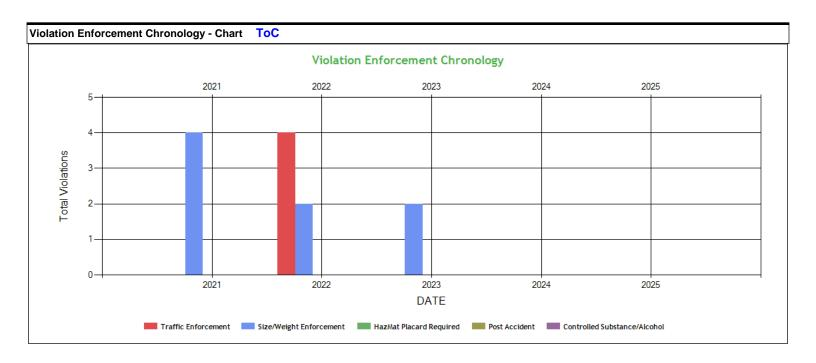


Severe Violation	ons (i.e. those with >= 8 points) - Table : 1 Violations	1 occu	rrences	ToC							
Code	Description	Category	BASIC Weight	Total count	Last 6 month s	7-12 month s	13-18 month s	19-24 month s	25-31 month s	32-36 month s	Over 36 month s
	Driver operating a CMV without proper endorsements or in violation of restrictions.	License- related: High	8	1	0	0	0	0	0	0	1

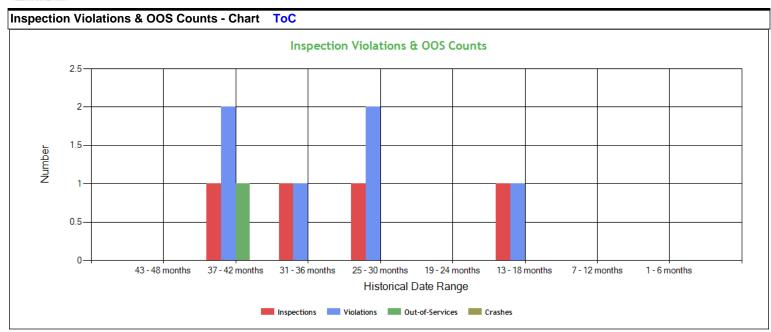
Inspection Date	Inspection State	BASIC	Violation Description	oos	VIN	Severity Points
08/08/2023	CA	-	392.2SLLEWG1 - State/Local Laws - Excessive Weight - 1-2500 Lbs Over On Allowable Gross Weight.	No	3AKJGLD50FSGE3555	0
12/09/2022	AZ	Vehicle Maintenance	393.11LR - Lower retroreflective sheeting/reflex reflectors - Trailer manufactured on or after 12/1/1993	No	1UYVS2530GU508309	3
12/09/2022	AZ	Unsafe Driving	392.2SLLS3 - State/Local Laws - Speeding 11-14 miles per hour over the speed limit	No	3AKJGLD50FSGE3555	7
04/07/2022	CA	-	392.2RG - State vehicle registration or License Plate violation	No	3AKJGLD50FSGE3555	0
12/23/2021	CA	Driver Fitness	391.11B4DEN - Driver operating a CMV without proper endorsements or in violation of restrictions.	Yes	3AKJGLD50FSGE3555	8
12/23/2021	CA	Vehicle Maintenance	393.45D - Brake connections with leaks/constrictions	No	3AKJGLD50FSGE3555	4
05/16/2018	NM	-	392.2SLLS1 - State/Local Laws - Speeding 1-5 Miles Per Hour Over The Speed Limit	No	3AKJGLD50FSGE3555	0
08/21/2016	TX	Vehicle Maintenance	393.55C2 - ABS - all other CMVs manufactured on or after 3/1/1998 air brake system	No	1UYVS2530GU508309	4



<b>Violation Summary</b>	ToC									
BASIC	Violation Group	Code	Description	# of Violations	# of OOS Violations	Severity Points				
	Not used in SMS Calculation	392.2SLLEWG1	State/Local Laws - Excessive Weight - 1- 2500 Lbs Over On Allowable Gross Weight.	1	0	0				
No filters were applied whe	lo filters were applied when generating this report, see the live report for more options.									



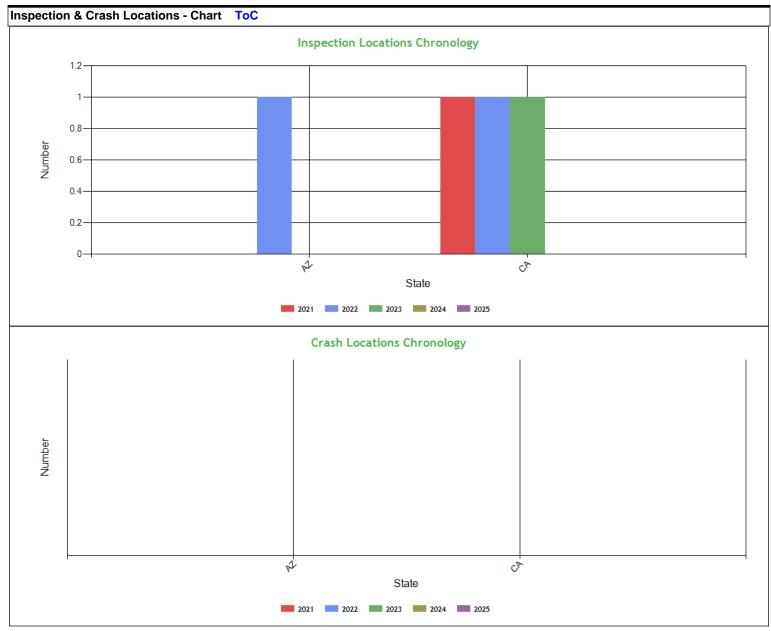
Violation Enforcement Chronology - Table	ToC				
	2021	2022	2023	2024	2025
Traffic Enforcement	0	4	0	0	0
Size/Weight Enforcement	4	2	2	0	0
HazMat Placard Required	0	0	0	0	0
Post Accident	0	0	0	0	0
Controlled Substance/Alcohol	0	0	0	0	0



Inspection Violations & O	OS Counts - Table ToC			
Date Range	Inspections	Violations	Out-of-Services	Crashes
TOTAL	4	6	1	0
1 - 6 months	0	0	0	0
7 - 12 months	0	0	0	0
13 - 18 months	1	1	0	0
19 - 24 months	0	0	0	0
25 - 30 months	1	2	0	0
31 - 36 months	1	1	0	0
37 - 42 months	1	2	1	0
43 - 48 months	0	0	0	0

Radius of Ope	Radius of Operation (based on Inspections and Crashes during the past 3 years) ToC										
	Total	Drive between 0 and 50 miles radius	Drive between 51 and 200 miles radius	Drive between 201 and 300 miles radius	Drive between 301 and 400 miles radius	Drive between 401 and 500 miles radius	Drive between 501 and 600 miles radius	Drive beyond 600 miles radius			
Power Units (i.e. unique VINs)	1	0	0	0	0	0	0	1			
Percent	100%	0%	0%	0%	0%	0%	0%	100%			

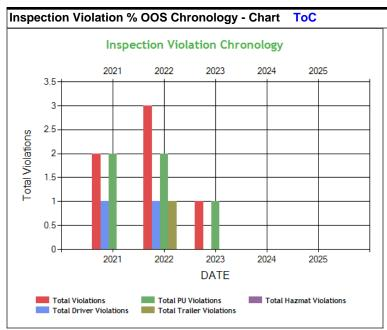


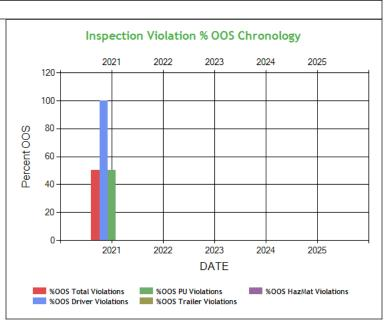


Inspec	nspection & Crash Locations - Table ToC																			
01.11	Inspections						\	/iolation	s			Out	-of-Servi	ices				Crashes		
State	2021	2022	2023	2024	2025	2021	2022	2023	2024	2025	2021	2022	2023	2024	2025	2021	2022	2023	2024	2025
TOTA	1	2	1	0	0	2	3	1	0	0	1	0	0	0	0	0	0	0	0	0
L																				
AZ	0	1	0	0	0	0	2	0	0	0	0	0	0	0	0	0	0	0	0	0
CA	1	1	1	0	0	2	1	1	0	0	1	0	0	0	0	0	0	0	0	0

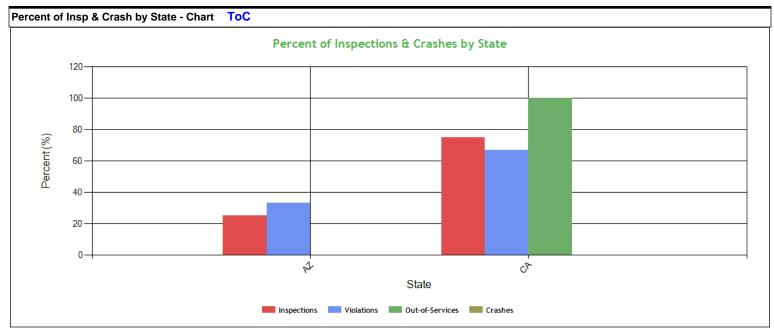
No hot spot data in the last 12 months







Inspection Violation % OOS Chronology - Ta	ble ToC				
	2021	2022	2023	2024	2025
Total Violations	2	3	1	0	0
Total Out Of Services	1	0	0	0	0
%OOS Total Violations	50.0	0	0	0	0
Total Driver Violations	1	1	0	0	0
Total Driver Out Of Services	1	0	0	0	0
%OOS Driver Violations	100	0	0	0	0
Total PU Violations	2	2	1	0	0
Total PU Out Of Services	1	0	0	0	0
%OOS PU Violations	50.0	0	0	0	0
Total Trailer Violations	0	1	0	0	0
Total Trailer Out Of Services	0	0	0	0	0
%OOS Trailer Violations	0	0	0	0	0
Total Hazmat Violations	0	0	0	0	0
Total Hazmat Out Of Services	0	0	0	0	0
%OOS HazMat Violations	0	0	0	0	0



Percent of Insp	p & Crash by S	tate - Table	(based on Inspection data from the last 4 years) ToC								
Ctata	Inspe	ctions	Viola	tions	Out-of-S	Services	Crashes				
State	Total Percent Total Percent To		Total	Percent	Total	Percent					
	4 100		6	100	1	100	0	100			
AZ	1	25	2	33.3	0	0	0	0			
CA	CA 3 75		4	66.7	1	100	0	0			

VIN Insp Summary by	y State (based on insp	pection from the last 2	years) ToC									
				Counts in	each State							
VIN	Insp	Viol Pts	C	Viol Pts 10 7 3								
			Insp	Viol Pts	Insp	Viol Pts						
TOTALS	8/ 38*	4/ 22**	3	12	1	10						
3AKJGLD50FSGE3555	4	19	3	12	1	7						
1UYVS2530GU508309	1	3	0	0	1	3						
* <total insp<="" number="" of="" td=""><td colspan="12">*<total 2="" for="" inspections="" number="" of="" these="" vin(s)="">/n<total 2="" for="" inspections="" number="" of="" state(s)="" these=""></total></total></td></total>	* <total 2="" for="" inspections="" number="" of="" these="" vin(s)="">/n<total 2="" for="" inspections="" number="" of="" state(s)="" these=""></total></total>											
** <total severity="" sum<="" td=""><td>for these 2 VIN(s)&gt;/n<t< td=""><td>otal severity sum for the</td><td>ese 2 state(s)&gt;</td><td></td><td></td><td></td></t<></td></total>	for these 2 VIN(s)>/n <t< td=""><td>otal severity sum for the</td><td>ese 2 state(s)&gt;</td><td></td><td></td><td></td></t<>	otal severity sum for the	ese 2 state(s)>									

Violations By Unit Type ToC										
f of Violations: 1 Total Severity: 0 based on inspections in the last 2 years										
Violation Unit: Power Unit	# of Violations: 1	Total Severity: 0	% of Total: 0							
Viol. Group: Not used in SMS Calculation	# of Violations: 1	Total Severity: 0	% of Total: 0							
Violation	Number of Occurences	Viol. Severity	Total Severity							
392.2SLLEWG1:State/Local Laws - Excessive Weight - 1-2500 Lbs O	1	0	0							



<b>Equipment Owne</b>	rship ToCEquipment	Ownership (based on MCS-150	0 dated 4/18/2024)		Vans						
	Trucks	Tractors	Trailers	Motor Coaches	Vans						
Owned	0	1	0	0	0						
Term Leased	0	0	0	0	0						
Trip Leased	0	0	0	0	0						
Total No.	0	1	0	0	0						

Equipment D	quipment Details Power Units ToC												
VIN	Latest Insp Date	Year	Make	Model	Body Class	Body Type	Axles	Len	Fuel Type				
3AKJGLD50FS GE3555	08/08/2023	2015	FREIGHTLINER	Cascadia	Truck-Tractor	-	-	-	Diesel				
Equipment Details Trailers													
VIN	Latest Insp Date	Year	Make	Model	Body Class	Body Type	Axles	Len	Fuel Type				
1UYVS2534HU7 93324	08/08/2023	2017	UTILITY	Utility Trailer Manufacturer	Trailer	Van Trailer	2	53	-				
1UYVS2530GU5 08309	12/09/2022	2016	UTILITY	Utility Trailer Manufacturer	Trailer	Van Trailer	2	53	-				

Vehicle Age ToC											
Year	# Power Units	PU Percentage	# Trailers	Trailres Percentage							
2017	0	0.00%	1	100.00%							
2015	2015 1 100.00% 0 0.00%										
Based on 24 months of inspection data, see the live report for more options											

States of Power Unit Registrations ToC		
State	AZ	CA
Number of Power Units	1	1

Equipment Acquisitions - Table ToC											
	Power Units inspected for 1st time in past 12 months	Power Units inspected for 1st time in past 24 months	Power Units inspected during entire date range		Trailers inspected for 1st time in past 12 months	Trailers inspected for 1st time in past 24 months	Trailers inspected during entire date range				
Unique VINs	0	1	1		0	1	2				
Unique License Plates	0	1	1		0	1	2				
License Plate States	0	1	1		0	1	1				

Driver Details ToCDriver Deta	Driver Details ToCDriver Details (based on MCS-150 dated 4/18/2024)										
	Within 100 mi	Beyond 100 mi	TOTAL								
# Drivers Interstate	0	1	1								
# Drivers Intrastate	0	0	0								
TOTAL	0	1	/								
Avg	Avg. # Trip Lease Drivers/Mo: 0 # Drivers Grand Total: 1 # Drivers Commercially Licensed: 1										



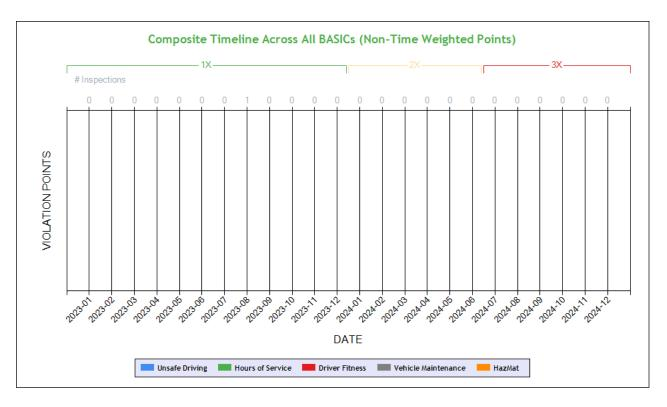
Shared VIN Summary ToC										
Dot No Company Name City State PU PU Trailers Trailers VIN Owned Leased							VIN	Unit Type	Most recent Insp Date	
1230832	DHALIWAL BROS CARRIER INC	MADERA	CA	205	0	205	0	1UYVS2530GU508309	Trailer	11/2019

# SHIPPERS DETAIL ToC based on Inspection results for the last 4 years

Shipper Name	Number of Inspections	Shipper Name	Number of Inspections
No Shipper listed	2	FRESH EXPRESS	1
ROYAL OAK	1		



## Carrier Underwriting Report Safety Summary ToC



Time-Weighted Violation Points - no data available to draw a chart
Time-Weighted Violation Points by Vehicle - no data available to draw a chart

## See the Excel file for the complete analysis

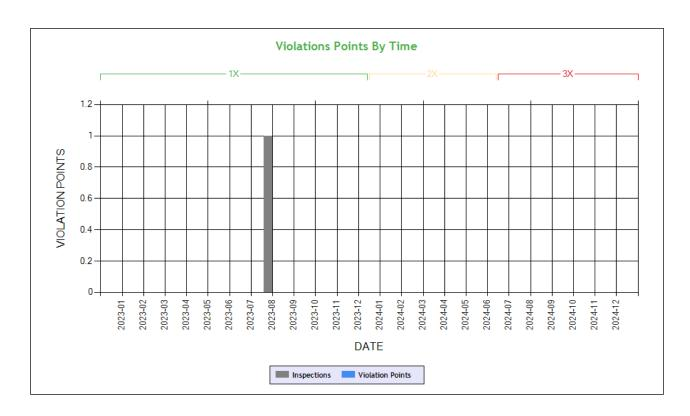
### # Violations is in (1-6/7-12/13-24mo)

Shaded = Out Of Service Violation	1	
Violation Group		
Violation Description	Total Time-weighted Points by VIN	% of Total Time-weighted Points by VIN
Driver Resp		
Total Time-weighted Points		
% Total Time-Wt Pts		



### SAFETY ANALYSIS TOC

# **Unsafe Driving**



Time-Weighted Violation Points - no data available to draw a chart
Time-Weighted Severity Points by Vehicle - no data available to draw a chart

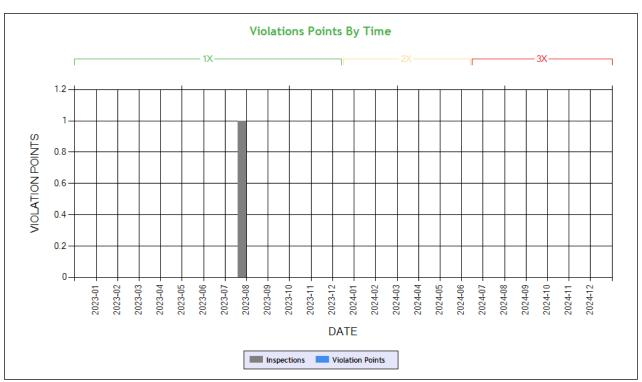
# See the Excel file for the complete analysis

# Violations is in (1-6/7-12/13-24mo)

Shaded = Out Of Service Violation									
Violation Group									
Violation Description	Total Time-weighted Points by VIN	% of Total Time-weighted Points by VIN							
Driver Resp									
Total Time-weighted Points									
% Total Time-Wt Pts									

### **HOS Compliance**

Time-Weighted Violation Points - no data available to draw a chart Time-Weighted Severity Points by Vehicle - no data available to draw a chart





CONFIDENTIAL - Intended for use by Amerigo Insurance Agency - Date: 2/7/2025

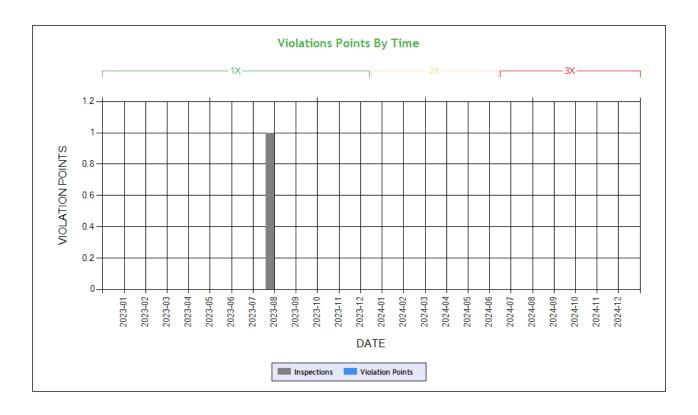
HEER TRUCKING INC - DOT# 2780507 / MC925989

# See the Excel file for the complete analysis

# Violations is in (1-6/7-12/13-24mo)

Shaded = Out Of Service Violation									
Violation Group									
Violation Description	Total Time-weighted Points by VIN	% of Total Time-weighted Points by VIN							
Driver Resp									
Total Time-weighted Points									
% Total Time-Wt Pts									

### **Driver Fitness**



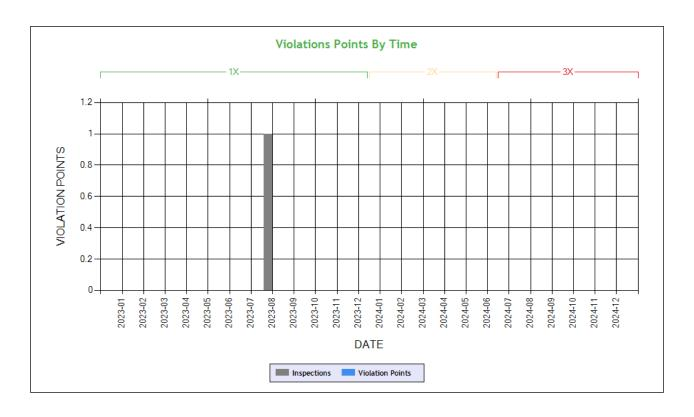
Time-Weighted Violation Points - no data available to draw a chart Time-Weighted Severity Points by Vehicle - no data available to draw a chart

# See the Excel file for the complete analysis

# # Violations is in (1-6/7-12/13-24mo)

Shaded = Out Of Service Violation		
Violation Group		
Violation Description	Total Time-weighted Points by VIN	% of Total Time-weighted Points by VIN
Driver Resp		
Total Time-weighted Points		
% Total Time-Wt Pts		

#### **Vehicle Maintenance**



Time-Weighted Violation Points - no data available to draw a chart
Time-Weighted Severity Points by Vehicle - no data available to draw a chart

# See the Excel file for the complete analysis

# # Violations is in (1-6/7-12/13-24mo)

Shaded = Out Of Service Violation									
Violation Group									
Violation Description	Total Time-weighted Points by VIN	% of Total Time-weighted Points by VIN							
Driver Resp									
Total Time-weighted Points									
% Total Time-Wt Pts									

### COLOR CODED CRASH TABLE ToC

No crashes have been reported by the DOT on this Motor Carrier



**LEGEND** 

**Vehicle Information** 

Inspection for DOT # being analyzed

Inspection for Different DOT #

**Crash Information for specific VIN** 

**INSPECTIONS WITH SHARED EQUIPMENT:** ToCThis section only contains inspection data on VINs where the vehicle was inspected under the DOT number being analyzed, then a different DOT number and then subsequently under the DOT number being analyzed.

# **POWER UNIT Inspections Section**

No data

## TRAILER Inspections Section

VIN: 1UYVS2530GU508309			Unit: Semi Trailer Year: 2016			Υ	
<b>DOT No: 2409</b>	463	Docket No: N	/IC829110	Name: BSD CARRIERS INC	Inters	state: Yes	
Date	Unit License	Unit Lic State	Violation Unit	Violation Description	Severity	oos	Citation
11/06/2024	4WM5155	CA	2	393.48ABLMCBAD - AIR DISC BRAKE - LOOSE CHAMBER/CALIPER MOUNTING BOLT(S).	4	No	
<b>DOT No: 2780</b>	507	Docket No: N	/C925989	Name: HEER TRUCKING INC	Inters	state: Yes	
Date	Unit License	Unit Lic State	Violation Unit	Violation Description	Severity	oos	Citation
12/09/2022	4NN3743	CA	2	393.11LR - Lower retroreflective sheeting/reflex reflectors - Trailer manufactured on or after 12/1/1993	3	No	
04/07/2022	4NN3743	CA	-	-	-	-	-
12/23/2021	4NN3743	CA	=	-	-	-	-
<b>DOT No: 1230</b>	832	Docket No: N	/IC485913	Name: DHALIWAL BROS CARRIER INC	Inters	state: Yes	
Date	Unit License	Unit Lic State	Violation Unit	Violation Description	Severity	oos	Citation
11/08/2019	4NN3743	CA	-	-	-	_	-
<b>DOT No: 2780</b>	507	Docket No: N	AC925989	Name: HEER TRUCKING INC	Inters	state: Yes	
Date	Unit License	Unit Lic State	Violation Unit	Violation Description	Severity	oos	Citation
08/14/2018	4NN3743	CA		-	-	_	-
05/16/2018	4NN3743	CA		-	-	-	-
09/28/2017	4NN3743	CA	-	<u>-</u>	-	-	-
09/06/2017	4NN3743	CA	-	<u>-</u>	-	-	-
11/25/2016	4NN3743	CA	-	<u>-</u>	-	-	-
11/16/2016	4NN3743	CA	=	-	-	-	-
08/21/2016	4NN3743	CA	2	393.55C2 - ABS - all other CMVs manufactured on or after 3/1/1998 air brake system	4	No	
<b>DOT No: 2437</b>	293	Docket No: N	/IC840519	Name: PUNJAB & HARYANA TRANSPORT INC	Inters	state: No	
Date	Unit License	Unit Lic State	Violation Unit	Violation Description	Severity	oos	Citation
02/20/2015	TEMP	UT	_	-	_	_	_



**LEGEND** 

**Vehicle Information** 

Inspection for DOT # being analyzed

Inspection for Different DOT #

**Crash Information for specific VIN** 

### **INSPECTION DETAILS for ALL Inspections**

PDF shows the first 100 Power Unit & Trailer VINs with most recent inspections using data from the last 4 years

## **POWER UNIT Inspections Section**

VIN: 3AKJGLI	D50FSGE3555		Un	it: Truck Tractor Year: 2015	Make: FREIG	HTLINER	
OOT No: 2780	507	Docket No: MC925989		IC925989 Name: HEER TRUCKING INC Interstate: Ye		EER TRUCKING INC Interstate: Yes	
Date Unit License Unit Lic Violation Violation Description State Unit		Violation Description	Severity	oos	Citation		
08/08/2023	WP52418	CA	1	392.2SLLEWG1 - State/Local Laws - Excessive Weight - 1-2500 Lbs Over On Allowable Gross Weight.	0	No	KR59634
12/09/2022	WP52418	CA	D	392.2SLLS3 - State/Local Laws - Speeding 11-14 miles per hour over the speed limit	7	No	
04/07/2022	WP52418	CA	1	392.2RG - State vehicle registration or License Plate violation	0	No	
12/23/2021	WP52418	CA	1	393.45D - Brake connections with leaks/constrictions	4	No	KR56361
12/23/2021	WP52418	CA	D	391.11B4DEN - Driver operating a CMV without proper endorsements or in violation of restrictions.	8	Yes	KR56361
08/14/2018	WP52418	CA	-	-	-	-	-
05/16/2018	WP52418	CA	D	392.2SLLS1 - State/Local Laws - Speeding 1-5 Miles Per Hour Over The Speed Limit	0	No	
09/28/2017	WP52418	CA	-	<u>-</u>	-	-	-
09/06/2017	WP52418	CA	_	-	-	-	-
11/25/2016	WP52418	CA	_	-	-	-	-
11/16/2016	WP52418	CA		-	=	=	-
08/21/2016	WP52418	CA	-	-	=	-	-
OOT No: 2437	293	Docket No: N	MC840519	Name: PUNJAB & HARYANA TRANSPORT INC	Inters	state: No	
Date	Unit License	Unit Lic State	Violation Unit	Violation Description	Severity	oos	Citation
07/04/2015	WP52418	CA	-	-	-	-	-
02/20/2015	TEMP	MN	-	-	-	-	-
02/19/2015	TEMP	MN	-	<u>-</u>	-	-	-

## **TRAILER Inspections Section**

VIN: 3AKJGLD50FSGE3555	Un	it: Truck Tractor	Year: 2015	Make: FREIGHTLINER	
DOT No: 2780507	Docket No: MC925989	Name: HEER TRUCKING INC		Interstate: Yes	



Date	Unit License	Unit Lic State	Violation Unit	Violation Description	Severity	oos	Citation
08/08/2023	WP52418	CA	1	392.2SLLEWG1 - State/Local Laws - Excessive Weight - 1-2500 Lbs Over On Allowable Gross Weight.	0	No	KR59634
12/09/2022	WP52418	CA	D	392.2SLLS3 - State/Local Laws - Speeding 11-14 miles per hour over the speed limit	7	No	
04/07/2022	WP52418	CA	1	392.2RG - State vehicle registration or License Plate violation	0	No	
12/23/2021	WP52418	CA	1	393.45D - Brake connections with leaks/constrictions	4	No	KR56361
12/23/2021	WP52418	CA	D	391.11B4DEN - Driver operating a CMV without proper endorsements or in violation of restrictions.	8	Yes	KR56361
08/14/2018	WP52418	CA		-	-	-	
05/16/2018	WP52418	CA	D	392.2SLLS1 - State/Local Laws - Speeding 1-5 Miles Per Hour Over The Speed Limit	0	No	
09/28/2017	WP52418	CA	-	-	-	-	-
09/06/2017	WP52418	CA		-	-	_	
11/25/2016	WP52418	CA		-	-	-	
11/16/2016	WP52418	CA	=	-	-	-	
08/21/2016	WP52418	CA	=	-	-	-	
<b>DOT No: 2437</b>	7293	Docket No: N	/IC840519	Name: PUNJAB & HARYANA TRANSPORT INC	Inters	state: No	
Date	Unit License	Unit Lic State	Violation Unit	Violation Description	Severity	oos	Citation
07/04/2015	WP52418	CA	-	-	-	-	-
02/20/2015	TEMP	MN	_	-	-	-	
02/19/2015	TEMP	MN	-	<u>-</u>	-	-	-

Inspection Summary By Month (based on inspections from the last 4 years) ToC										
Year-Month Number of Inspections Number of Power Units Total Violations Total OOS Inspections Total Severity Points Number of Crashes										
2023-08	1	1	1	0	0	0				
2022-12	1	1	2	0	10	0				
2022-04	1	1	1	0	0	0				
2021-12 1 1 1 2 0 12 0										
Note: The most recent mont	Note: The most recent month's counts may not include all the inspections for that month.									

VIN Inspection	Violation Deta	ils ToC							
# of VINs: 2 # of In	sp: 6 Severity Wei	ght: 37 Avg. Weight	/VIN: 6.2 (based on	inspections in the I	ast 4 years, showing	top 50 VINs inspect	ed most recently)		
VIN 3AKJGLE	50FSGE3555	# of Inspe	ections: 4	Total Se	verity: 22	Percentage of	Total: 59.46%	Avg. Weight Pe	r Inspection: 5.5
Inspection Date	Inspection ID	Inspection State	Location Description	Total Severity	# of Violations	Shipper Name	Inspection Level	Post Accident	Out of Service
08/08/2023	79369638	CA	CHOWCHILLA RIVER IF	0	1		3	No	No
BA	SIC	Unit	Туре	Sev	erity	Descr	iption	Out of	Service
		Truck	Fractor		0	392.2SLLEWG1:S Excessive Weigl	State/Local Laws - ht - 1-2500 Lbs O	N	lo
Inspection Date	Inspection ID	Inspection State	Location Description	Total Severity	# of Violations	Shipper Name	Inspection Level	Post Accident	Out of Service
12/09/2022	77350407	AZ	INTERSTATE 10	10	2		2	No	No
BA	SIC	Unit '	Туре	Sev	Severity		Description		Service
Unsafe	Driving	Truck	Гractor	,	7	392.2SLLS3:State/Local Laws - Speeding 11-14 miles per hour o		N	lo
Vehicle Ma	aintenance	Truck	Truck Tractor		3		393.11LR:Lower retroreflective sheeting/reflex reflectors -		lo
Inspection Date	Inspection ID	Inspection State	Location Description	Total Severity	# of Violations	Shipper Name	Inspection Level	Post Accident	Out of Service
04/07/2022	75259290	CA	SIDEWINDER PLATFORM SCALE	0	1	FRESH EXPRESS	1	No	No
BA	SIC	Unit	Туре	Sev	erity	Descr	iption	Out of	Service
		Truck	Truck Tractor		0	392.2RG:State veh License P	icle registration or late violat	No	
Inspection Date	Inspection ID	Inspection State	Location Description	Total Severity	# of Violations	Shipper Name	Inspection Level	Post Accident	Out of Service
12/23/2021	74466500	CA	CHOWCHILLA RIVER IF	12	2	ROYAL OAK	2	No	No
BA	SIC	Unit	Туре	Sev	erity	Descr	iption	Out of	Service



Driver Fitness		Truck Tractor		8		391.11B4DEN:Driver operating a CMV without proper endorsements		Yes	
Vehicle Maintenance		Truck Tractor		4		393.45D:Brake connections with leaks/constrictions		No	
VIN 1UYVS2530GU508309		# of Inspections: 2		Total Severity: 15		Percentage of Total: 40.54%		Avg. Weight Per Inspection: 7.5	
Inspection Date	Inspection ID	Inspection State	Location Description	Total Severity	# of Violations	Shipper Name	Inspection Level	Post Accident	Out of Service
12/09/2022	77350407	AZ	INTERSTATE 10	3	1		2	No	No
BASIC		Unit Type		Severity		Description		Out of Service	
Vehicle Maintenance		Semi Trailer		3		393.11LR:Lower retroreflective sheeting/reflex reflectors -		No	
Inspection Date	Inspection ID	Inspection State	Location Description	Total Severity	# of Violations	Shipper Name	Inspection Level	Post Accident	Out of Service
12/23/2021	74466500	CA	CHOWCHILLA RIVER IF	12	2	ROYAL OAK	2	No	No
BASIC		Unit Type		Severity		Description		Out of Service	
Driver Fitness		Semi Trailer		8		391.11B4DEN:Driver operating a CMV without proper endorsements		Yes	
Vehicle Maintenance		Semi Trailer		4		393.45D:Brake connections with leaks/constrictions		No	

Inspection Date	Report Number	Report State	Plate Number	Plate State	Type	Severity Weight	Time Weight
08/08/2023	UC13003321	CA	WP52418	CA	Truck Tractor	coronly margin	1
	5 - Power Unit - State/L	ocal Laws Violation: 3	92.2SLLEWG1State/Loc	cal Laws - Excessive W	/eight - 1-2500 Lbs	0	•
12/09/2022	0499000825	AZ	WP52418	CA	Truck Tractor		0
AKJGLD50FSGE355	5 - Power Unit - Unsafe	Driving Violation: 392	.2SLLS3State/Local Lav	vs - Speeding 11-14 m	iles per hour over the	7	
BAKJGLD50FSGE355 manufactured on or aff		e Maintenance Violatio	n: 393.11LRLower retro	reflective sheeting/refle	ex reflectors - Trailer	3	
04/07/2022	NDRG002808	CA	WP52418	CA	Truck Tractor		0
3AKJGLD50FSGE355	5 - Power Unit - State/L	ocal Laws Violation: 3	92.2RGState vehicle reg	gistration or License Pla	ate violation	0	
12/23/2021	NDLY004238	CA	WP52418	CA	Truck Tractor		0
3AKJGLD50FSGE355 or in violation of restric		Priver Fitness Violation	: 391.11B4DENDriver op	perating a CMV withou	t proper endorsements	8	
3AKJGLD50FSGE355	rictions	4					
08/14/2018	0Y24001666	AZ	WP52418	CA	Truck Tractor		0
05/16/2018	3638104766	NM	WP52418	CA	Truck Tractor		0
3AKJGLD50FSGE355 The Speed Limit	0						
09/28/2017	A130180818	CA	WP52418	CA	Truck Tractor		0
09/06/2017	A171050166	CA	WP52418	CA	Truck Tractor		0
11/25/2016	4RHA0ETRX1	TX	WP52418	CA	Straight Truck		0
11/16/2016	1823401440	CA	WP52418	CA	Truck Tractor		0
08/21/2016	4OTJ0MUKDR	TX	WP52418	CA	Truck Tractor		0
BAKJGLD50FSGE355 air brake system	5 - Power Unit - Vehicle	e Maintenance Violatio	n: 393.55C2ABS - all otl	her CMVs manufacture	ed on or after 3/1/1998	4	