

# **Table of Contents**

1. Overview	2. BASIC Scores History
3. BASIC Measures	4. KPI: BASIC Measures by Cargo Group
5. Estimated ISS Score	6. Investigation Results
7. Penalties History	8. Acute Critical Violations
9. Red Flag Violation Details	10. DOT Registration Information
11. DOT MCS-150 History	12. Crash Summary
13. Inspection Summary	14. KPI: Inspection Viol OOS Rates by Cargo Group
15. FHWA Registration Information	16. FHWA Insurance Information
17. FHWA Authorities	18. Severe Violations
19. Violation Report	20. Violation Summary
21. Violation Enforcement Chronology	22. Inspection Violations & OOS Counts
23. Radius Of Operation	24. Inspection & Crash Locations
25. Cargo Hot Spots	26. Inspection Violations & OOS Chronology
27. Percent of Insp & Crash by State	28. VIN Insp Summary by State
29. Violations By Unit Type	30. Equipment Ownership
31. Equipment Details	32. Vehicle Age
33. States of Power Unit Registrations	34. Equipment Acquisitions
35. Driver Details	36. Shared VIN Summary
37. Shipper Table	38. Safety Summary
39. Safety Details	40. Crash Detail Color Coded
41. Inspections with Shared Equipment	42. Inspection Tabular Details
43. Inspection Summary By Month	44. VIN Inspection Violation Details
45. Inspection History	



Business Address Contact Info FHWA Address Mailing Address

7506 BRISTOL SPRING AVENUE (661)-333-9030 7506 BRISTOL SPRING AVENUE 7506 BRISTOL SPRING AVENUE

BAKERSFIELD, CA BAKERSFIELD, CA,93313 BAKERSFIELD, CA

93313 FATEHEMPIRE01@GMAIL.COM **Phone:**(661)-333-9030 93313

#### Overview ToC

**Operating Status:** AUTHORIZED FOR Property 2 other companies viewed this DOT in the past two months

Crash/PU ratio: 0.0%
Clean Inspection ratio: 41.18%

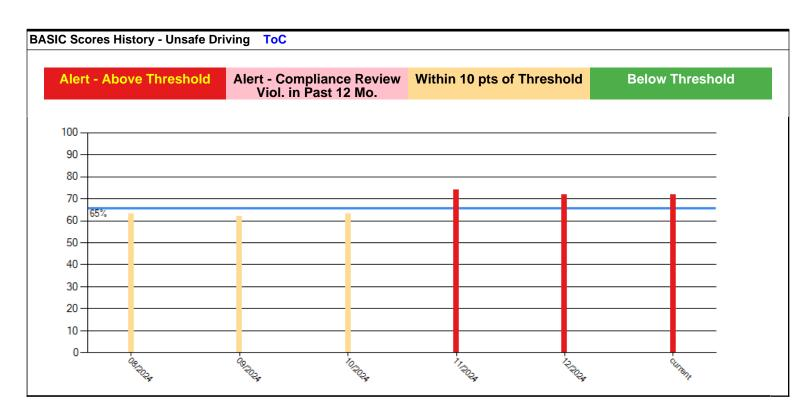
#### Estimated BASIC Scores (as of 1/31/2025)

	Unsafe Driving	Hours of Service			Vehicle Maintenance	HM Compliance	Crash
Relative Scores	72% 🕹	49% 🕣	0% ○	0% ○	0% 👁	0% ○	0% ○
Alert Status	ALERT (3)	No	No	No	No	No	No

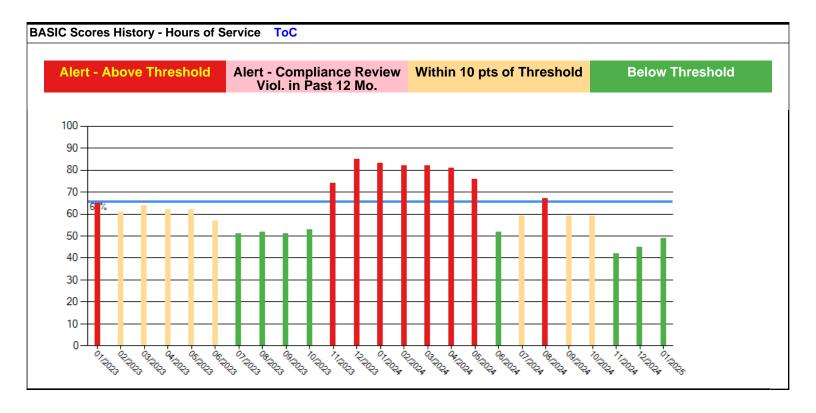


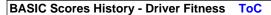
**Estimated Inspection Selection System (ISS) Score:** 58

Category: Optional Inspect





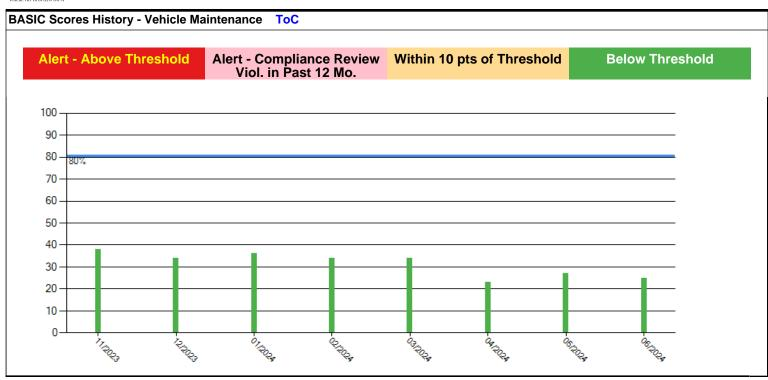




There are no Scores for this BASIC

## BASIC Scores History - Controlled Substance ToC

There are no Scores for this BASIC

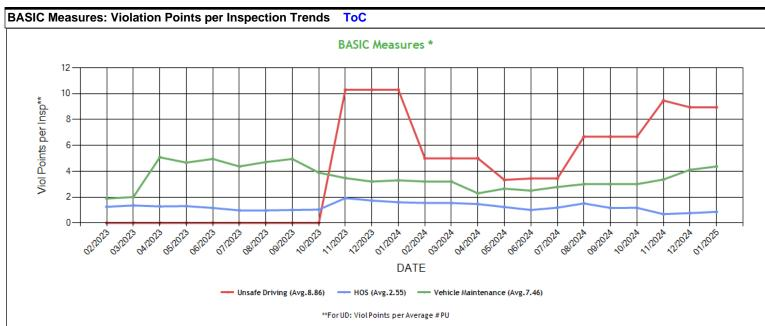




There are no Scores for this BASIC

### BASIC Scores History - Hazmat ToC

There are no Scores for this BASIC



<sup>\*</sup> BASIC Measures are the absolute SMS scores that are compared within each Safety Event Group to determine the BASIC Score percentiles. Averages based on fleets with 1-5 power units.



271010	BASIC Measures * - Table ToC  ID-Unsafe Driving, HOS-Hours of Service, DF-Driver Fitness, CS-Controlled Substances, VM-Vehicle Maintenance														
UD-Unsafe I	Driving, HOS	-Hours of Se	rvice, DF-Dri	ver Fitness,	CS-Controlle	d Substance	s, VM-Vehicle	Maintenand	ce			1	1		
Date	UD Measure	UD AC	UD with Viol	HOS Measure	HOS AC	HOS with Viol	DF Measure	DF AC	DF with Viol	CS Measure	CS AC	CS with Viol	VM Measure	VM AC	VM with Viol
01/2025	8.95	N	4	0.86	N	4	0.00	N	0	0.00	N	0	4.37	N	4
12/2024	8.95	N	4	0.76	N	4	0.00	N	0	0.00	N	0	4.11	N	4
11/2024	9.47	N	4	0.68	N	4	0.00	N	0	0.00	N	0	3.36	N	4
10/2024	6.67	N	3	1.17	N	4	0.00	N	0	0.00	N	0	3.00	N	4
09/2024	6.67	N	3	1.16	N	5	0.00	N	0	0.00	N	0	3.00	N	4
08/2024	6.67	N	3	1.51	N	5	0.00	N	0	0.00	N	0	3.00	N	4
07/2024	3.44	N	2	1.18	N	4	0.00	N	0	0.00	N	0	2.78	N	4
06/2024	3.44	N	2	1.00	N	4	0.00	N	0	0.00	N	0	2.50	N	5
05/2024	3.33	N	2	1.23	N	5	0.00	N	0	0.00	N	0	2.65	N	6
04/2024	5.00	N	2	1.46	N	5	0.00	N	0	0.00	N	0	2.29	N	6
03/2024	5.00	N	2	1.54	N	5	0.00	N	0	0.00	N	0	3.20	N	6
02/2024	5.00	N	2	1.55	N	5	0.00	N	0	0.00	N	0	3.20	N	6
01/2024	10.30	N	2	1.60	N	6	0.00	N	0	0.00	N	0	3.30	Ν	6
12/2023	10.30	N	2	1.73	N	6	0.00	N	0	0.00	N	0	3.20	N	5
11/2023	10.30	N	2	1.92	N	6	0.00	N	0	0.00	N	0	3.47	N	5
10/2023	0.00	N	0	1.03	N	5	0.00	N	0	0.00	N	0	3.89	N	4
09/2023	0.00	Ν	0	1.00	N	5	0.00	N	0	0.00	N	0	4.95	N	4
08/2023	0.00	N	0	0.97	N	5	0.00	N	0	0.00	N	0	4.71	N	4
07/2023	0.00	N	0	0.97	N	5	0.00	N	0	0.00	N	0	4.37	N	4
06/2023	0.00	N	0	1.16	N	5	0.00	N	0	0.00	N	0	4.95	N	4
05/2023	0.00	N	0	1.30	N	5	0.00	N	0	0.00	N	0	4.67	N	4
04/2023	0.00	N	0	1.28	N	4	0.00	N	0	0.00	N	0	5.08	N	4
03/2023	0.00	N	0	1.35	N	4	0.00	N	0	0.00	N	0	2.00	N	3
02/2023	0.00	N	0	1.25	N	3	0.00	N	0	0.00	N	0	1.89	N	3
01/2023	0.00	N	0	1.37	N	3	0.00	N	0	0.00	N	0	1.26	N	2
12/2022	0.00	N	0	0.82	N	2	0.00	N	0	0.00	N	0	1.33	N	2
11/2022	0.00	N	0	1.37	N	2	0.00	N	0	0.00	N	0	1.80	N	2
10/2022	0.00	N	0	1.26	N	2	0.00	N	0	0.00	N	0	1.62	N	2
09/2022	0.00	N	0	1.30	N	1	0.00	N	0	0.00	N	0	1.62	N	2
08/2022	0.00	N	0	1.41	N	1	0.00	N	0	0.00	N	0	1.88	N	2
07/2022	0.00	N	0	1.30	N	1	0.00	N	0	0.00	N	0	1.71	N	2
06/2022	0.00	N	0	0.00	N	0	0.00	N	0	0.00	N	0	0.00	N	0
05/2022	0.00	N	0	0.00	N	0	0.00	N	0	0.00	N	0	0.00	N	0
04/2022	0.00	N	0	0.00	N	0	0.00	N	0	0.00	N	0	0.00	N	0
03/2022	0.00	N	0	0.00	N	0	0.00	N	0	0.00	N	0	0.00	N	0
02/2022	0.00	N	0	0.00	N	0	0.00	N	0	0.00	N	0	0.00	N	0
01/2022	0.00	N	0	0.00	N	0	0.00	N	0	0.00	N	0	0.00	N	0
12/2021	0.00	N	0	0.00	N	0	0.00	N	0	0.00	N	0	0.00	N	0
11/2021	0.00	N	0	0.00	N	0	0.00	N	0	0.00	N	0	0.00	N	0
10/2021	0.00	N	0	0.00	N	0	0.00	N	0	0.00	N	0	0.00	N	0
09/2021	0.00	N	0	0.00	N	0	0.00	N	0	0.00	N	0	0.00	N	0
08/2021	0.00	N	0	0.00	N	0	0.00	N	0	0.00	N	0	0.00	N	0
07/2021	0.00	N	0	0.00	N	0	0.00	N	0	0.00	N	0	0.00	N	0
06/2021	0.00	N	0	0.00	N	0	0.00	N	0	0.00	N	0	0.00	N	0
05/2021	0.00	N	0	0.00	N	0	0.00	N	0	0.00	N	0	0.00	N	0
04/2021	0.00	N	0	0.00	N	0	0.00	N	0	0.00	N	0	0.00	N	0
03/2021	0.00	N	0	0.00	N	0	0.00	N	0	0.00	N	0	0.00	N	0
02/2021	0.00	Ν	0	0.00	N	0	0.00	N	0	0.00	N	0	0.00	N	0
01/2021	0.00	N	0	0.00	N	0	0.00	N	0	0.00	N	0	0.00	N	0

<sup>\*</sup> BASIC Measures are the absolute SMS scores that are compared within each Safety Event Group to determine the BASIC Score percentiles.



KPI: BASIC Measures	by Flee	Size a	nd Cargo	Group	ToC									
Fleet Size: 1-5 PUs														
Unsafe Driving Hours of Service Driver Fitness Controlled Vehicle HM Compliance Crash Substance Maintenance														
Cargo Group (Companies)	Avg.	Comp. to Avg.	Avg.	Comp. to Avg.	Avg.	Comp. to Avg.	Avg.	Comp. to Avg.	Avg.	Comp. to Avg.	Avg.	Comp. to Avg.	Avg.	Comp. to Avg.
General Freight (483104)	0.79	Worse	0.23	Worse	0.20	Better	0.02	Better	1.91	Worse	0.01	Better	0.06	Better
Refrigerated (64031)	1.52	Worse	0.56	Worse	0.16	Better	0.02	Better	2.64	Worse	0.01	Better	0.11	Better
FATEH EMPIRE INC	8.9	5	0.80	6	0.0	0	0.00	0	4.3	7	0.0	)	0.00	)

Estimated ISS Score: 58 Optional Inspect ToC About the Inspection Selection System



Date	Estimated ISS Score	Recommendation	Algorithm
01/31/2025	58	Optional Inspect	Safety Algorithm
12/27/2024	58	Optional Inspect	Safety Algorithm
11/29/2024	58	Optional Inspect	Safety Algorithm
10/25/2024	4	Pass	Safety Algorithm
09/27/2024	4	Pass	Safety Algorithm
08/30/2024	83	Inspect	Safety Algorithm
07/26/2024	4	Pass	Safety Algorithm
06/28/2024	4	Pass	Safety Algorithm
05/31/2024	82	Inspect	Safety Algorithm
04/26/2024	82	Inspect	Safety Algorithm
03/29/2024	82	Inspect	Safety Algorithm
02/23/2024	82	Inspect	Safety Algorithm
01/26/2024	82	Inspect	Safety Algorithm
12/29/2023	82	Inspect	Safety Algorithm
11/24/2023	82	Inspect	Safety Algorithm
10/27/2023	8	Pass	Safety Algorithm
09/29/2023	9	Pass	Safety Algorithm
08/25/2023	7	Pass	Safety Algorithm
07/28/2023	9	Pass	Safety Algorithm
06/30/2023	11	Pass	Safety Algorithm
	7		Safety Algorithm
05/26/2023 04/28/2023	9	Pass	
03/31/2023	6	Pass Pass	Safety Algorithm Safety Algorithm
	5		
02/24/2023 01/27/2023	75	Pass	Safety Algorithm
	4	Inspect	Safety Algorithm
12/30/2022		Pass	Safety Algorithm
11/25/2022 10/28/2022	5 6	Pass	Safety Algorithm Safety Algorithm
09/30/2022	6	Pass	Safety Algorithm
		Pass	
08/26/2022	4	Pass	Safety Algorithm
07/29/2022	37	Pass	Safety Algorithm
06/24/2022	1	Pass	Safety Algorithm
05/27/2022	1	Pass	Safety Algorithm
04/29/2022	1	Pass	Safety Algorithm
03/25/2022	1	Pass	Safety Algorithm
02/25/2022	1	Pass	Safety Algorithm
01/28/2022	1	Pass	Safety Algorithm
12/31/2021	1	Pass	Safety Algorithm
11/26/2021	1	Pass	Safety Algorithm
10/29/2021	1	Pass	Safety Algorithm
09/24/2021	1	Pass	Safety Algorithm
08/27/2021	1	Pass	Safety Algorithm
08/27/2021	62	Optional Inspect	Insufficient Data Algorith
07/30/2021	67	Optional Inspect	Insufficient Data Algorith
06/25/2021	65	Optional Inspect	Insufficient Data Algorith
05/28/2021	64	Optional Inspect	Insufficient Data Algorith
04/30/2021	65	Optional Inspect	Insufficient Data Algorith
03/26/2021	64	Optional Inspect	Insufficient Data Algorith
02/26/2021	64	Optional Inspect	Insufficient Data Algorith
01/29/2021	64	Optional Inspect	Insufficient Data Algorithi

Investigation Results ToC

No Investigations reported on FMCSA website



Penalties History ToC

There is a problem with the Penalties data on FMCSA website.

Acute Critical Violations (Based on Investigations as per CSA Methodology Appendix A) ToC

No Data

No red flag violations in the last 24 months

DOT Registration Info	rmation: The following	information on this sp	pecific DOT # is from the	ne Federal DOT (as of (	Operating Authority			
DOT Registration: 12/21/20	D20 Total Power Uni	ts: 5 Total T	rucks: 5 To	otal Trailers: 5 To	tal Passenger Vehicles: 0			
Status	Entity Type	Organization Type Nation		Total Cars	Drivers / CDL Drivers			
A	С	-	US	0	7/7			
MCS-150 Date	Op Codes	Shipper Op Codes Shipper HazMat Op Codes		Latest Review Type	Latest Review Document Number(Date)			
12/04/2024	А				()			
MCS-150 Mileage (Year)	Record Update Date	Transports Hazmats	DOT Census Date	Recordable Accident Rate	Preventable Accident Rate			
459,294 (2023)	12/04/2024	N	12/21/2020	0%	0%			
MCS-151 Mileage	Safety Rating (Date)	SEA Accident	SEA Driver	SEA Vehicle	SEA Management			
0	None (None)	0%	0%	0%	0%			
Classificat	ion Codes	Cargo Carried (per MCS-150)						
Authorized	d-For-Hire	Gene	General Freight, Meat, Refrigerated foods, Beverages, Paper products					

DOT MCS-15	0 History To	oC .	(as of 12/16/2024 DOT census)								
Census Date	MCS-150 Date	MCS-150 Mileage	VMT Year	Power Units	Drivers	Trailers	Company Rep1	Company Rep2	Email		
12/16/2024	12/4/2024	459294	2023	5	7	-	DAVINDER SINGH		FATEHEMPIRE01@GMAIL.COM		
9/9/2023	8/14/2023	491067	2022	3	4	3	DAVINDER SINGH		FATEHEMPIRE01@GMAIL.COM		
6/9/2023	6/6/2023	493361	2022	3	4	3	DAVINDER SINGH		FATEHEMPIRE01GMAIL.COM		
5/9/2023	4/29/2023	493361	2022	3	4	3	DAVINDER SINGH		FATEHEMPIRE01GMAIL.COM		
4/9/2023	4/5/2023	493361	2022	3	4	3	DAVINDER SINGH		FATEHEMPIRE01GMAIL.COM		
10/10/2022	9/23/2022	231438	2021	3	4	3	DAVINDER SINGH		FATEHEMPIRE01GMAIL.COM		
8/9/2022	8/3/2022	231438	2021	3	4	3	DAVINDER SINGH		FATEHEMPIRE01GMAIL.COM		
10/9/2021	9/24/2021	37106	2020	2	4	2	DAVINDER SINGH		fatehempire01gmail.com		
9/9/2021	8/19/2021	857	2020	1	2	1	DAVINDER SINGH		fatehempire01gmail.com		
8/9/2021	8/6/2021	857	2020	1	2	1	DAVINDER SINGH		fatehempire01gmail.com		
7/9/2021	6/25/2021	857	2020	1	2	1	DAVINDER SINGH				
1/9/2021	12/22/2020	1	2020	1	2	1	DAVINDER SINGH		SONUSHITTA93@GMAIL.COM		

Crash Summary Chart ToCcrashes Summary - Chart (based on all available crash data)

No Data



Crashes Summary - Table	(ba	sed on all	available cra	ash data)	ToC					
	TOTAL	Last 6 months	7-12 months	13-18 months	19-24 months	25-30 months	30-36 months	37-41 months	42-48 months	Over 49 months
Total Reportable	0	0	0	0	0	0	0	0	0	0
Fatalities	0	0	0	0	0	0	0	0	0	0
Injuries	0	0	0	0	0	0	0	0	0	0
Tow Away	0	0	0	0	0	0	0	0	0	0
With Citations	0	0	0	0	0	0	0	0	0	0
Federal Recordable	0	0	0	0	0	0	0	0	0	0
Preventable	0	0	0	0	0	0	0	0	0	0
Crash per Pwr Unit	-	0.0%	0.0%	0.0%	0.0%	0.0%	0.0%	0.0%	0.0%	-

Inspection Summary ToC											
The following inspection information is based on results for 24 months prior to: 03/05/2025. Please note that the total inspections number is not necessarily the total of the vehicle, driver and hazmat inspections, as one inspection may have included any combination of the below inspections.											
Overall	Vehicle	Driver	Hazmat								
(Please note that the total inspections number is not necessarily the total of the vehicle, driverand hazmat inspections, as one inspection may have included any combination of the below inspections)  Total Inspections: 17 Total Out of Service: 3  Out of Service: 17.65% National Average: 21.33% Difference: 3 68%	Total Inspections: 7 Total Out of Service: 1 Out of Service: 14.29% National Average: 25.44% Difference: -11.15%	Total Inspections: 17 Total Out of Service: 2 Out of Service: 11.76% National Average: 6.78% Difference: 4.98%	Total Inspections: 0 Total Out of Service: 0 Out of Service: 0.00% National Average: 2.97% Difference: -2.97%								

KPI: Inspection Viol OOS Rates by Cargo Group ToC											
OVERALL VEHICLE DRIVER HAZMAT											
Cargo Group	Average	Compared to Average									
General Freight	28.67%	Better	25.03%	Better	12.50%	Better	0.21%	Better			
Refrigerated	22.85%	Better	21.02%	Better	10.29%	Worse	0.08%	Better			
FATEH EMPIRE INC	17.0	65%	14.	29%	11.	76%	0	%			

FHWA Regist	FHWA Registration Information: The following data on this Motor Carrier is from the Federal Hwy Administration (as of 2/25/2025)												
Docket Number	DOT Number	Company Name	DBA Name	Address	City	State	Country	ZIP Code					
MC1181382	3539391	FATEH EMPIRE INC		7506 BRISTOL SPRING AVENUE	BAKERSFIELD	CA	US	93313					
Phone Number	Fax Number	Mail Address	Mail City	Mail State	Mail Contry	Mail ZIP Code	Mail Phone Number	Mail Fax Number					
(661)-333-9030													
Date of Last Change	Freight	Passenger	Household Goods	Active Authority	Pending Authority	Revocation Pending Authority							
2/25/2025	Υ	N	N	/ Common /	/	/ Common /							

Insurance Required (as of 02/25	5/2025) ToC		
Docket Number	Insurance Type	Insurance Required	Insurance on File
MC1181382	BIPD	\$750k	\$750k
MC1181382	Cargo	No	No
MC1181382	Bond	No	No

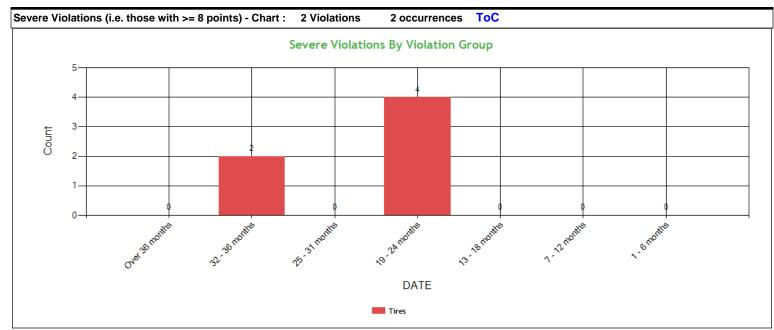


Active / Pe	nding Ir	nsurance	(as of 02/25/2025)								
Docket Number	Form	Туре	Insurance Carrier	Policy/Suret y	Coverage From	Coverage To	Required	On File	Effective Date	Cancel Date	
MC1181382	91X		SECURITY NATIONAL INSURANCE CO.	SMC1798212	\$0k	\$750k	\$750k	\$750k	03/23/2024	03/23/2025	

Insurance H	Insurance History (as of 02/25/2025)													
Docket Number	Form	Туре	Insurance Carrier	Policy/Surety	Coverage From	Coverage To	Effective Date From	Effective Date To						
MC1181382	91X	BIPD/Primar y	SECURITY NATIONAL INSURANCE CO.	SMC1798212	\$0k	\$750k	03/23/2023	03/23/2024 Cancelled						
MC1181382	91X	BIPD/Primar y	SECURITY NATIONAL INSURANCE CO.	SMC1798212	\$0k	\$750k	03/23/2022	03/23/2023 Cancelled						
MC1181382	91X	BIPD/Primar y	SECURITY NATIONAL INSURANCE CO.	SMC1798212	\$0k	\$750k	03/23/2021	03/23/2022 Cancelled						

FHWA Authoritie	FHWA Authorities (as of 02/25/2025) ToC													
Docket#	L&I Name	Active Authority	Inactive Authority	Pending Authority	Revocation Pending Authority	Freight	Passenger	Household Goods						
MC1181382	FATEH EMPIRE INC	Common /			Common /	Yes	No	No						

Authority History (as of 02/	25/2025)			
Docket Number	Sub	Auth Type	Original Action	Disposition
MC1181382		COMMON	INVOLUNTARY REVOCATION 2/26/2024 12:00:00 AM	DISCONTINUED REVOCATION 3/22/2024 12:00:00 AM
MC1181382		COMMON	INVOLUNTARY REVOCATION 2/24/2023 12:00:00 AM	DISCONTINUED REVOCATION 3/24/2023 12:00:00 AM
MC1181382		COMMON	INVOLUNTARY REVOCATION 2/24/2022 12:00:00 AM	DISCONTINUED REVOCATION 3/24/2022 12:00:00 AM
MC1181382		COMMON	GRANTED 4/2/2021 12:00:00 AM	



Severe Violation	ons (i.e. those with >= 8 points) - Table: 2 Violations	6 occı	irrences	ToC							
Code	Description	Category	BASIC Weight	Total count	Last 6 month s	7-12 month s	13-18 month s	19-24 month s	25-31 month s	32-36 month s	Over 36 month s
393.75C	Tire -other tread depth less than 2/32 of inch	Tires	8	4	0	0	0	2	0	2	0
393.75A3	Tire -flat and/or audible air leak	Tires	8	2	0	0	0	2	0	0	0

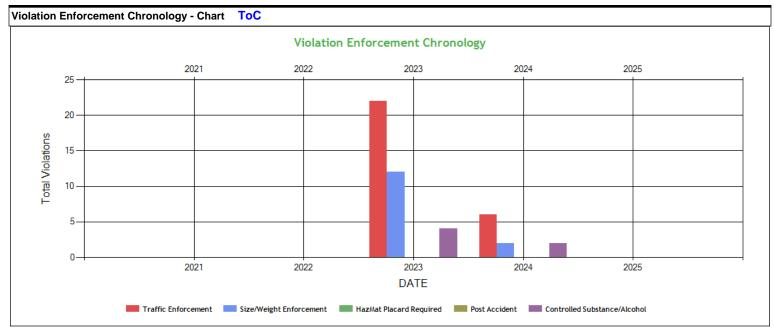


Inspection Date	Inspection State	BASIC	Violation Description	oos	VIN	Severity Poin
01/30/2025	AR	Hours-Of- Service	395.8EHOSPD - HOS (PROPERTY) - NO DRIVER MAY MAKE A FALSE REPORT IN CONNECTION WITH A DUTY STATUS. EXPLAIN:	Yes	3AKJHHDR9MSMG4678	7
11/17/2024	CA	Unsafe Driving	392.2SLLS3 - State/Local Laws - Speeding 11-14 miles per hour over the speed limit	No	3AKJHHDR2LSLB4846	7
08/10/2024	AZ	Hours-Of- Service	395.8A - Failing to require driver to make a record of duty status	No	3AKJHHDR9MSMG4678	5
08/10/2024	AZ	Unsafe Driving	392.2 - Operating a commercial motor vehicle not in accordance with the laws, ordinances, and regulations of the jurisdiction in which it is being operated - Unsafe Driving	No	3AKJHHDR9MSMG4678	0
08/06/2024	LA	Vehicle Maintenance	396.17C - Operating a CMV without proof of a periodic inspection	No	1GRAA0621HW701381	4
08/06/2024	LA	Vehicle Maintenance	396.17C - Operating a CMV without proof of a periodic inspection	No	3AKJHHDR2LSLB4846	4
01/20/2024	CA	Vehicle Maintenance	393.9 - Inoperative required lamps	No	1GRAA0621HW701381	2
11/15/2023	CA	Vehicle Maintenance	393.9 - Inoperative required lamps	No	3AKJHHDR0KSKF5908	2
11/15/2023	CA	Unsafe Driving	392.2T - Improper turns	No	3AKJHHDR0KSKF5908	5
11/05/2023	GA	Unsafe Driving	392.2LV - Lane Restriction violation	No	3AKJHHDR0KSKF5908	3
11/05/2023	GA	Hours-Of- Service	395.24C2III - Driver failed to manually add shipping document number	No	3AKJHHDR0KSKF5908	1
11/05/2023	GA	Unsafe Driving	392.2LV - Lane Restriction violation	No	3AKJHHDR0KSKF5908	3
11/05/2023	GA	Hours-Of- Service	395.3A2PROPN - Driving beyond 14 hour duty period (Property carrying vehicle) - Nominal Violation	Yes	3AKJHHDR0KSKF5908	1
11/05/2023	GA	Hours-Of- Service	395.24C2II - Driver failed to manually add the trailer number	No	3AKJHHDR0KSKF5908	1
11/05/2023	GA	Hours-Of- Service	395.3A3PROP - Driving beyond 11 hour driving limit in a 14 hour period. (Property Carrying Vehicle)	Yes	3AKJHHDR0KSKF5908	7
05/23/2023	CA	Hours-Of- Service	395.28 - Driver failed to select/deselect or annotate a special driving category or exempt status	No	3AKJHHDR0KSKF5908	1
04/23/2023	AZ	Vehicle Maintenance	393.78 - Windshield wipers inoperative/defective	No	3AKJHHDR0KSKF5908	1
04/23/2023	AZ	Vehicle Maintenance	393.75A3 - Tire -flat and/or audible air leak	Yes	3AKJHHDR0KSKF5908	8
04/23/2023	AZ	Vehicle Maintenance	393.9TS - Inoperative turn signal	No	3AKJHHDR0KSKF5908	6
04/23/2023	AZ	Vehicle Maintenance	393.75C - Tire -other tread depth less than 2/32 of linch	No	3AKJHHDR0KSKF5908	8

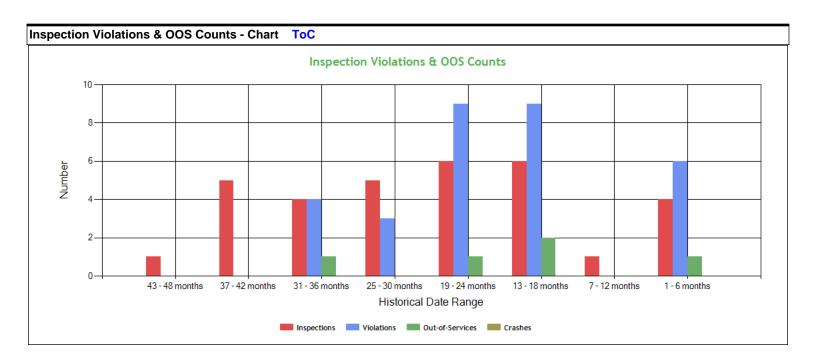


Violation Summary	/ ToC					
BASIC	Violation Group	Code	Description	# of Violations	# of OOS Violations	Severity Points
Vehicle Maintenance	Tires	393.75C	Tire -other tread depth less than 2/32 of inch	1	0	8
Vehicle Maintenance	Tires	393.75A3	Tire -flat and/or audible air leak	1	1	8
Hours-Of-Service (HOS) Compliance	Hours	395.3A3PROP	Driving beyond 11 hour driving limit in a 14 hour period. (Property Carrying Vehicle)	1	1	7
Unsafe Driving	Speeding 3	392.2SLLS3	2SLLS3 State/Local Laws - Speeding 11-14 miles per hour over the speed limit		0	7
Hours-Of-Service (HOS) Compliance	False Log	395.8EHOSPD	HOS (PROPERTY) - NO DRIVER MAY MAKE A FALSE REPORT IN CONNECTION WITH A DUTY STATUS. EXPLAIN:	1	1	7
Vehicle Maintenance	Lighting	393.9TS	Inoperative turn signal	1	0	6
Unsafe Driving	Dangerous Driving	392.2T	Improper turns	1	0	5
Hours-Of-Service (HOS) Compliance	Incomplete/Wrong Log	395.8A	Failing to require driver to make a record of duty status	1	0	5
Vehicle Maintenance	Inspection Reports	396.17C	Operating a CMV without proof of a periodic inspection	Operating a CMV 2 without proof of a		4
Unsafe Driving	Misc Violations	Misc Violations 392.2LV arance Identification 393.9 In		2	0	3
Vehicle Maintenance	Clearance Identification Lamps/Other	393.9	Inoperative required lamps	2	0	2
Hours-Of-Service (HOS) Compliance		395.24C2II	Driver failed to manually add the trailer number	2	0	1
Vehicle Maintenance	Windshield/ Glass/ Markings	393.78	Windshield wipers inoperative/defective	1	0	1
Hours-Of-Service (HOS) Compliance		395.24C2III	Driver failed to manually add shipping document number	2	0	1
Hours-Of-Service (HOS) Compliance	Hours, Nominal	395.3A2PROPN	Driving beyond 14 hour duty period (Property carrying vehicle) - Nominal Violation	1	1	1
Hours-Of-Service (HOS) Compliance	Other Log/Form & Manner	395.28	Driver failed to select/deselect or annotate a special driving category or exempt status	1	0	1
	Not used in SMS Calculation	390.17	Operating A Cmv While Using Additional Equipment Decreasing Safety Of Operation	1	0	0
Unsafe Driving	Not used in SMS Calculation	392.2	Operating a commercial motor vehicle not in accordance with the laws, ordinances, and regulations of the jurisdiction in which it is being operated - Unsafe Driving	1	0	0





Violation Enforcement Chronology - Tal	ole ToC				
	2021	2022	2023	2024	2025
Traffic Enforcement	0	0	22	6	0
Size/Weight Enforcement	0	0	12	2	0
HazMat Placard Required	0	0	0	0	0
Post Accident	0	0	0	0	0
Controlled Substance/Alcohol	0	0	4	2	0

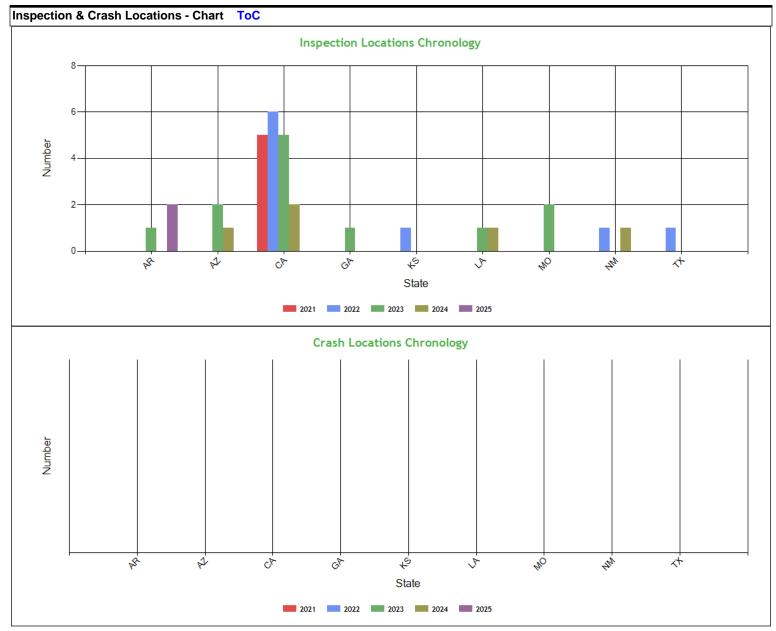




ection Violations & OO	S Counts - Table ToC					
Date Range	Inspections	Violations	Out-of-Services	Crashes		
TOTAL	33	31	5	0		
1 - 6 months	4	6	1	0		
7 - 12 months	1	0	0	0		
13 - 18 months	6	9	2	0		
19 - 24 months	6	9	1	0		
25 - 30 months	5	3	0	0		
31 - 36 months	4	4	1	0		
37 - 42 months	5	0	0	0		
43 - 48 months	1	0	0	0		

Radius of Ope	Radius of Operation (based on Inspections and Crashes during the past 3 years) ToC													
	Total	Drive between 0 and 50 miles radius	Drive between 51 and 200 miles radius	Drive between 201 and 300 miles radius	Drive between 301 and 400 miles radius	Drive between 401 and 500 miles radius	Drive between 501 and 600 miles radius	Drive beyond 600 miles radius						
Power Units (i.e. unique VINs)	4	0	0	0	0	0	0	4						
Percent	100%	0%	0%	0%	0%	0%	0%	100%						





Insped	ction 8	Crash	ı Loca	tions -	Table	ToC														
04.44		In	spection	าร			\	/iolation	s			Out	-of-Serv	ices				Crashes	3	
State	2021	2022	2023	2024	2025	2021	2022	2023	2024	2025	2021	2022	2023	2024	2025	2021	2022	2023	2024	2025
TOTA L	5	9	12	5	2	0	7	17	6	1	0	1	3	0	1	0	0	0	0	0
AR	0	0	1	0	2	0	0	0	0	1	0	0	0	0	1	0	0	0	0	0
ΑZ	0	0	2	1	0	0	0	7	2	0	0	0	1	0	0	0	0	0	0	0
CA	5	6	5	2	0	0	1	3	2	0	0	0	0	0	0	0	0	0	0	0
GA	0	0	1	0	0	0	0	6	0	0	0	0	2	0	0	0	0	0	0	0
KS	0	1	0	0	0	0	0	0	0	0	0	0	0	0	0	0	0	0	0	0
LA	0	0	1	1	0	0	0	0	2	0	0	0	0	0	0	0	0	0	0	0
МО	0	0	2	0	0	0	0	1	0	0	0	0	0	0	0	0	0	0	0	0
NM	0	1	0	1	0	0	3	0	0	0	0	0	0	0	0	0	0	0	0	0
TX	0	1	0	0	0	0	3	0	0	0	0	1	0	0	0	0	0	0	0	0

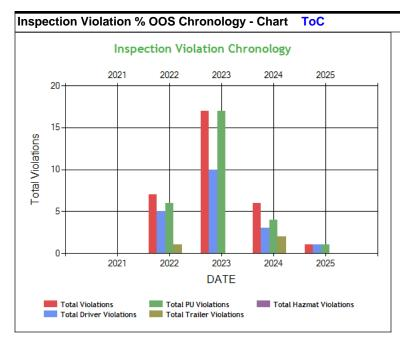


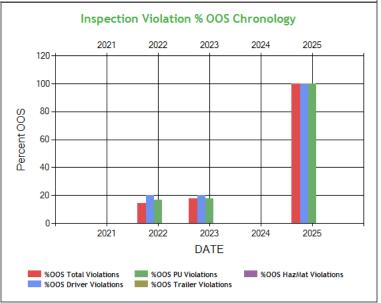
Hot Spo	ot Summary To	оС													
Year	Month	Level 5	Level 5 %	Level 4	Level 4 %	Level 3	Level 3 %	Level 2	Level 2 %	Level 1	Level 1 %	Level 0	Level 0	Levels 1 - 5	Levels 1 - 5 %
2025	February (Partial)	0	0.00%	0	0.00%	0	0.00%	0	0.00%	1	16.67%	0	0.00%	1	16.67%
2025	January	0	0.00%	0	0.00%	0	0.00%	0	0.00%	1	16.67%	0	0.00%	1	16.67%
2024	November	1	16.67%	0	0.00%	0	0.00%	0	0.00%	0	0.00%	0	0.00%	1	16.67%
2024	August	0	0.00%	0	0.00%	0	0.00%	0	0.00%	0	0.00%	2	33.33%	0	0.00%
2024	March	0	0.00%	0	0.00%	0	0.00%	0	0.00%	0	0.00%	1	16.67%	0	0.00%
	Totals	1	16.67%	0	0.00%	0	0.00%	0	0.00%	2	33.34%	3	50.00%	3	50.01%

Hot	Sp	ot	An	al۱	/Sis	
	VΡ	•	,	۷.,	,	•

State	County	Level	Count	Percentage
CA	San Bernardino	5	1	16.67%
AR	Carroll	1	1	16.67%
AR	Crawford	1	1	16.67%

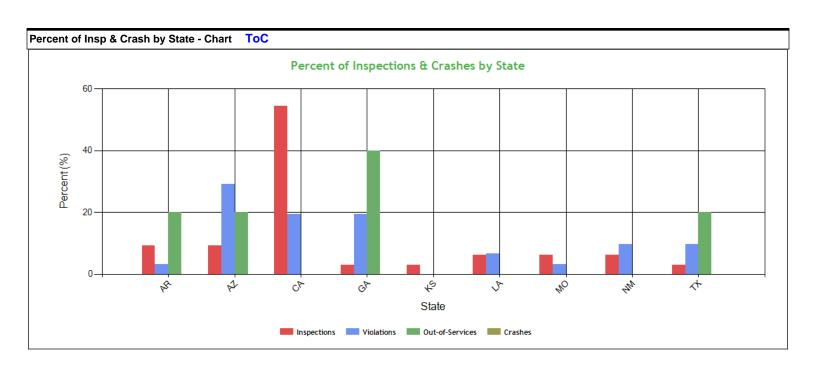
Report generated using the last 12 full months of inspection data







	2021	2022	2023	2024	2025
Total Violations	0	7	17	6	1
Total Out Of Services	0	1	3	0	1
%OOS Total Violations	0	14.29	17.65	0	100
Total Driver Violations	0	5	10	3	1
Total Driver Out Of Services	0	1	2	0	1
%OOS Driver Violations	0	20.0	20.0	0	100
Total PU Violations	0	6	17	4	1
Total PU Out Of Services	0	1	3	0	1
%OOS PU Violations	0	16.67	17.65	0	100
Total Trailer Violations	0	1	0	2	0
Total Trailer Out Of Services	0	0	0	0	0
%OOS Trailer Violations	0	0	0	0	0
Total Hazmat Violations	0	0	0	0	0
Total Hazmat Out Of Services	0	0	0	0	0
%OOS HazMat Violations	0	0	0	0	0



Percent of Ins	p & Crash by S	tate - Table (	based on Inspe	ection data from	the last 4 yea	rs) ToC			
04-4-	Inspe	ctions	Viola	ations	Out-of-	Services	Crashes		
State	Total	Percent	Total	Percent	Total	Percent	Total	Percent	
	33	100	31	100	5	100	0	100	
AR	3	9.1	1	3.2	1	20	0	0	
AZ	3	9.1	9	29	1	20	0	0	
CA	18	54.5	6	19.4	0	0	0	0	
GA	1	3	6	19.4	2	40	0	0	
KS	1	3	0	0	0	0	0	0	
LA	2	6.1	2	6.5	0	0	0	0	
МО	2	6.1	1	3.2	0	0	0	0	
NM	2	6.1	3	9.7	0	0	0	0	
TX	1	3	3	9.7	1	20	0	0	



VIN Insp Summary by State	e (base	ed on i	nspect	tion fro	om the	last 2	years	) <u>To</u>	C											
										Cou	unts in	each S	tate							
VIN	Insp	Viol	С	Α	A	R	Α	Z	L	Α	M	0	N	М	G	Α	К	s	Т	Χ
		Pts	Insp	Viol Pts	Insp	Viol Pts	Insp	Viol Pts	Insp	Viol Pts	Insp	Viol Pts	Insp	Viol Pts	Insp	Viol Pts	Insp	Viol Pts	Insp	Viol Pts
TOTALS	77/ 133*	33/ 105**	18	21	3	7	3	30	2	8	2	6	2	1	1	16	1	0	1	16
3AKJHHDR2LSLB4846	11	19	8	7	0	0	0	0	1	4	0	0	0	0	0	0	1	0	1	8
3AKJHHDR0KSKF5908	10	52	5	12	0	0	1	23	1	0	0	0	2	1	1	16	0	0	0	0
3AKJHHDR9MSMG4678	10	20	4	0	2	7	2	7	0	0	2	6	0	0	0	0	0	0	0	0
1UYVS2539L2797633	6	0	2	0	1	0	0	0	0	0	1	0	1	0	0	0	1	0	0	0
1GRAA0621JW101160	5	8	2	0	1	0	0	0	1	0	0	0	0	0	0	0	0	0	1	8
1GRAA0621HW701381	3	6	2	2	0	0	0	0	1	4	0	0	0	0	0	0	0	0	0	0
3AKJHHDR0RSVA7523	1	0	0	0	1	0	0	0	0	0	0	0	0	0	0	0	0	0	0	0

<sup>\*&</sup>lt;Total number of inspections for these 7 VIN(s)>/n<Total number of inspections for these 9 state(s)>

<sup>\*\*&</sup>lt;Total severity sum for these 7 VIN(s)>/n<Total severity sum for these 9 state(s)>

of Violations: 23 Total Severity: 78 based on inspections in the last	2 years		
Violation Unit: Driver	# of Violations: 14	Total Severity: 40	% of Total: 51.28%
Viol. Group: False Log	# of Violations: 1	Total Severity: 7	% of Total: 8.97%
Violation	Number of Occurences	Viol. Severity	Total Severity
395.8EHOSPD:HOS (PROPERTY) - NO DRIVER MAY MAKE A FALSE REPORT	1	7	7
Viol. Group: Hours	# of Violations: 1	Total Severity: 7	% of Total: 8.97%
395.3A3PROP:Driving beyond 11 hour driving limit in a 14 hour	1	7	7
Viol. Group: Speeding 3	# of Violations: 1	Total Severity: 7	% of Total: 8.97%
392.2SLLS3:State/Local Laws - Speeding 11-14 miles per hour o	1	7	7
Viol. Group: Dangerous Driving	# of Violations: 1	Total Severity: 5	% of Total: 6.41%
392.2T:Improper turns	1	5	5
Viol. Group: Incomplete/Wrong Log	# of Violations: 1	Total Severity: 5	% of Total: 6.41%
395.8A:Failing to require driver to make a record of duty	1	5	5
Viol. Group: None	# of Violations: 4	Total Severity: 4	% of Total: 5.13%
395.24C2II:Driver failed to manually add the trailer number	2	1	2
395.24C2III:Driver failed to manually add shipping document nu	2	1	2
Viol. Group: Misc Violations	# of Violations: 1	Total Severity: 3	% of Total: 3.85%
392.2LV:Lane Restriction violation	1	3	3
Viol. Group: Hours Nominal	# of Violations: 1	Total Severity: 1	% of Total: 1.28%
395.3A2PROPN:Driving beyond 14 hour duty period (Property carry	1	1	1
Viol. Group: Other Log/Form & Manner	# of Violations: 1	Total Severity: 1	% of Total: 1.28%
395.28:Driver failed to select/deselect or annotate a spe	1	1	1
Viol. Group: Not used in SMS Calculation	# of Violations: 2	Total Severity: 0	% of Total: 0%
390.17:Operating A Cmv While Using Additional Equipment D	1	0	0
392.2:Operating a commercial motor vehicle not in accord	1	0	0
iolation Unit: Power Unit	# of Violations: 7	Total Severity: 32	% of Total: 41.03%
Viol. Group: Tires	# of Violations: 2	Total Severity: 16	% of Total: 20.51%
Violation	Number of Occurences	Viol. Severity	Total Severity
393.75A3:Tire -flat and/or audible air leak	1	8	8
393.75C:Tire -other tread depth less than 2/32 of inch	1	8	8
Viol. Group: Lighting	# of Violations: 1	Total Severity: 6	% of Total: 7.69%
393.9TS:Inoperative turn signal	1	6	6
Viol. Group: Inspection Reports	# of Violations: 1	Total Severity: 4	% of Total: 5.13%
396.17C:Operating a CMV without proof of a periodic inspec	1	4	4
Viol. Group: Misc Violations	# of Violations: 1	Total Severity: 3	% of Total: 3.85%
392.2LV:Lane Restriction violation	1	3	3
Viol. Group: Clearance Identification Lamps/Other	# of Violations: 1	Total Severity: 2	% of Total: 2.56%
393.9:Inoperative required lamps	1	2	2
Viol. Group: Windshield/ Glass/ Markings	# of Violations: 1	Total Severity: 1	% of Total: 1.28%
393.78:Windshield wipers inoperative/defective	1	1	1
/iolation Unit: Trailer	# of Violations: 2	Total Severity: 6	% of Total: 7.69%
Viol. Group: Inspection Reports	# of Violations: 1	Total Severity: 4	% of Total: 5.13%



Violation	Number of Occurences	Viol. Severity	Total Severity
396.17C:Operating a CMV without proof of a periodic inspec	1	4	4
Viol. Group: Clearance Identification Lamps/Other	# of Violations: 1	Total Severity: 2	% of Total: 2.56%
393.9:Inoperative required lamps	1	2	2

<b>Equipment Owne</b>	rship ToCEquipment	Ownership (based on MCS-15)	0 dated 12/4/2024)		
	Trucks	Tractors	Trailers	Motor Coaches	Vans
Owned	0	5	5	0	0
Term Leased	0	0	0	0	0
Trip Leased	0	0	0	0	0
Total No.	0	5	5	0	0

<b>Equipment D</b>	etails Power	Units ToC							
VIN	Latest Insp Date	Year	Make	Model	Body Class	Body Type	Axles	Len	Fuel Type
3AKJHHDR0RS VA7523	02/13/2025	2024	FREIGHTLINER	Cascadia	Truck-Tractor	-	1	ı	-
3AKJHHDR9MS MG4678	01/30/2025	2021	FREIGHTLINER	New Cascadia 126" Sleepercab	Truck-Tractor	-	-	1	Diesel
3AKJHHDR2LS LB4846	11/17/2024	2020	FREIGHTLINER	New Cascadia 126" Sleepercab	Truck-Tractor	-	-	1	Diesel
3AKJHHDR0KS KF5908	03/25/2024	2019	FREIGHTLINER	New Cascadia 126" Sleepercab	Truck-Tractor	-	-	1	Diesel
<b>Equipment D</b>	etails Trailers	3							
VIN	Latest Insp Date	Year	Make	Model	Body Class	Body Type	Axles	Len	Fuel Type
1UYVS2539L27 97633	02/13/2025	2020	UTILITY	Utility Trailer Manufacturer	Trailer	Van Trailer	2	53	-
1JJV532B0GL92 6177	01/30/2025	2016	WABASH NATIONAL	Refrigerated Van	Trailer	Van Trailer	2	53	-
1GRAA0621HW 701381	11/17/2024	2017	GREAT DANE	Great Dane Trailers	Trailer	-	2	53	-
1GRAA0621JW 101160	12/28/2023	2018	GREAT DANE	Great Dane Trailers	-	-	2	53	-

Year	# Power Units	PU Percentage	# Trailers	Trailres Percentage
2024	1	25.00%	0	0.00%
2021	1	25.00%	0	0.00%
2020	1	25.00%	1	25.00%
2019	1	25.00%	0	0.00%
2018	0	0.00%	1	25.00%
2017	0	0.00%	1	25.00%
2016	0	0.00%	1	25.00%

States of Power Unit Registrations ToC									
State	AR	AZ	CA	GA	KS	LA	МО	NM	TX
Number of Power Units	2	2	3	1	1	2	1	1	1



Equipment Acquisitions - Table ToC										
	Power Units inspected for 1st time in past 12 months	Power Units inspected for 1st time in past 24 months	Power Units inspected during entire date range		Trailers inspected for 1st time in past 12 months	Trailers inspected for 1st time in past 24 months	Trailers inspected during entire date range			
Unique VINs	4	4	4		3	4	4			
Unique License Plates	4	4	4		3	4	4			
License Plate States	1	1	1		1	1	1			

Driver Details ToCDriver Details (based on MCS-150 dated 12/4/2024)									
	Within 100 mi	Beyond 100 mi	TOTAL						
# Drivers Interstate	7	0	7						
# Drivers Intrastate	0	0	0						
TOTAL	TOTAL 7		/						
Avç	g. # Trip Lease Drivers/Mo: 0 # Drivers Gran	d Total: 7 # Drivers Commercially Licensed	d: 7						

Shared VIN Summary ToC

No Data

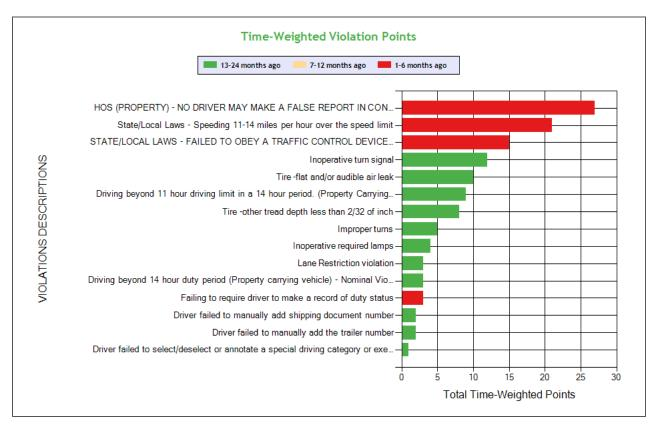
# SHIPPERS DETAIL ToC based on Inspection results for the last 4 years

Shipper Name	Number of Inspections	Shipper Name	Number of Inspections
No Shipper listed	21	FERRARA CANDY COMPANY	1
FIVE CROWNS	1	FORTUNE AVENUE FOODS, INC.	1
FRESH KIST PRODUCE	1	GREEN GATE FRESH	1
HICKORY FARMS	1	LEGACY PHARMACETICALS	1
MCCORMICK AND COMPANY	1	NDA	1
TARGET	1	UNITED STATES COLD STORAGE	1
XPO LOGISTICS	1	OF CALIFORNIA	

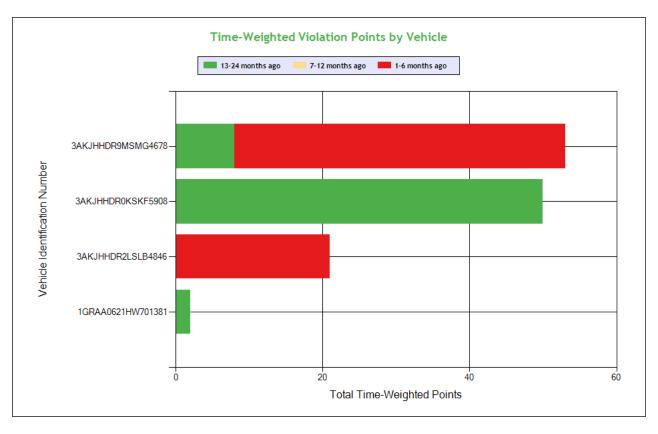


#### Carrier Underwriting Report Safety Summary ToC









# See the Excel file for the complete analysis

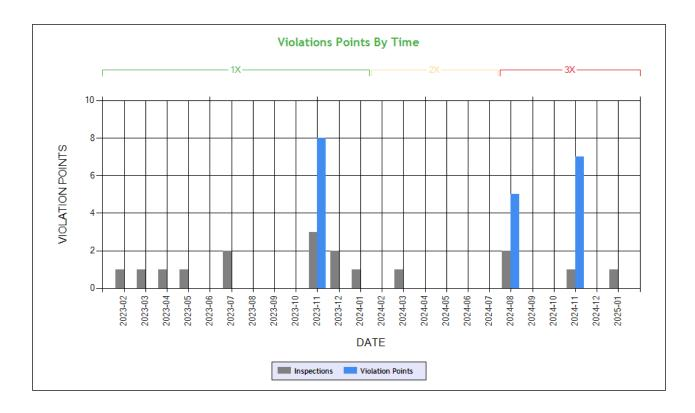
# # Violations is in (1-6/7-12/13-24mo)

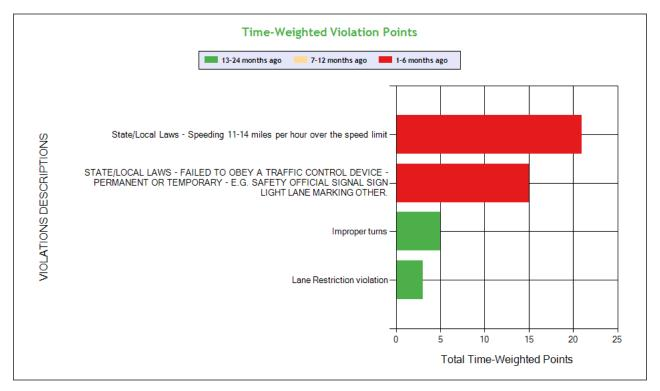
	Shaded = Out Of Service Violation												
Violation Group			False Log	Speeding 3	Dangerous Driving	Lighting	Tires	Hours	Tires	Dangerous Driving	Clearance Identification Lamps/Other	Misc Violations	
Violation Description	Total Time- weight ed Points by VIN	% of Total Time- weight ed Points by VIN	HOS (PROPERTY) - NO DRIVER MAY MAKE A FALSE REPORT IN CONNECTIO N WITH A DUTY STATUS. EXPLAIN:	State/Local Laws - Speeding 11-14 miles per hour over the speed limit	STATE/LOCA L LAWS - FAILED TO OBEY A TRAFFIC CONTROL DEVICE - PERMANNENT OR TEMPORARY - E.G. SAFETY OFFICIAL SIGNAL SIGN LIGHT LANE MARKING OTHER.	Inoperative turn signal	Tire -flat and/or audible air leak	Driving beyond 11 hour driving limit in a 14 hour period. (Property Carrying Vehicle)	Tire -other tread depth less than 2/32 of inch	Improper turns	Inoperative required lamps	Lane Restriction violation	
Driver Resp			Yes	Yes	Yes	Yes	Yes	Yes	Yes	Yes	Yes	Yes	
Total Time-weighted Points			27	21	15	12	10	9	8	5	4	3	
% Total Time-Wt Pts			21.43	16.67	11.90	9.52	7.94	7.14	6.35	3.97	3.17	2.38	
3AKJHHDR9MSMG4678	53	42.06	27 (1/0/0)		15 (1/0/0)	6 (0/0/1)							
3AKJHHDR0KSKF5908	50	39.68				6 (0/0/1)	10 (0/0/1)	9 (0/0/1)	8 (0/0/1)	5 (0/0/1)	2 (0/0/1)	3 (0/0/1)	
3AKJHHDR2LSLB4846	21	16.67		21 (1/0/0)									
1GRAA0621HW701381	2	1.59									2 (0/0/1)		



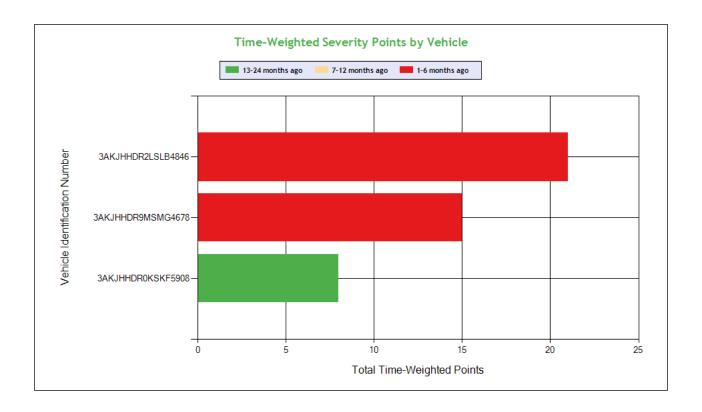
## SAFETY ANALYSIS TOC

# **Unsafe Driving**







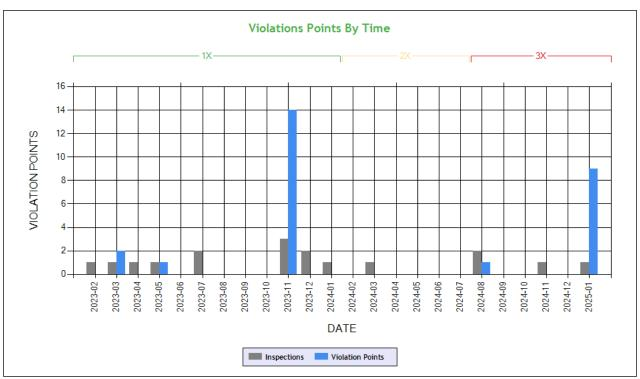


# See the Excel file for the complete analysis

# # Violations is in (1-6/7-12/13-24mo)

		Shaded =	Out Of Service Violation	n		
Violation Group			Speeding 3	Dangerous Driving	Dangerous Driving	Misc Violations
Violation Description	Total Time- weighted Points by VIN	% of Total Time- weighted Points by VIN	State/Local Laws - Speeding 11-14 miles per hour over the speed limit	STATE/LOCAL LAWS - FAILED TO OBEY A TRAFFIC CONTROL DEVICE - PERMANENT OF TEMPORARY - E, SAFETY OFFICIAL SIGNAL SIGN LIGHT LANE MARKING OTHER.	Improper turns	Lane Restriction violation
Driver Resp			Yes	Yes	Yes	Yes
Total Time-weighted Points			21	15	5	3
% Total Time-Wt Pts			47.73	34.09	11.36	6.82
3AKJHHDR2LSLB4846	21	47.73	21 (1/0/0)			
3AKJHHDR9MSMG4678	15	34.09		15 (1/0/0)		
3AKJHHDR0KSKF5908	8	18.18			5 (0/0/1)	3 (0/0/1)

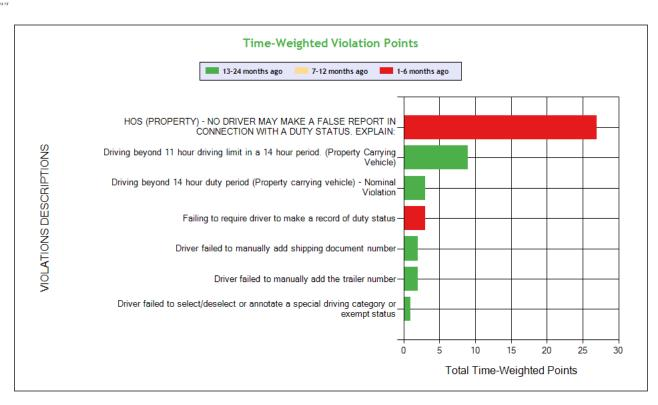
# **HOS Compliance**





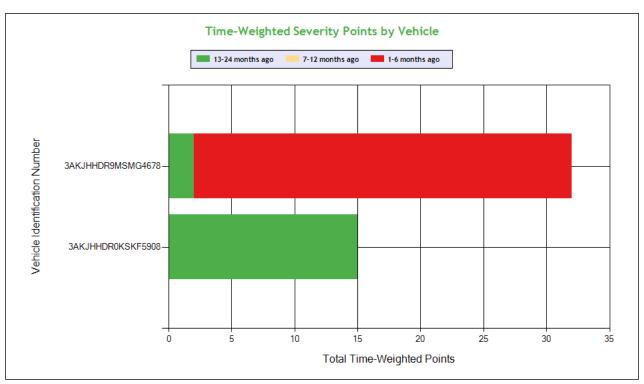
CONFIDENTIAL - Intended for use by Amerigo Insurance Agency - Date: 3/6/2025

FATEH EMPIRE INC - DOT# 3539391 / MC1181382



# See the Excel file for the complete analysis

# Violations is in (1-6/7-12/13-24mo)





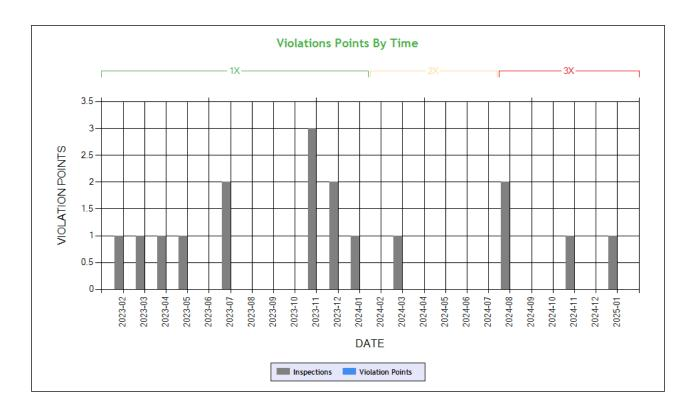
CONFIDENTIAL - Intended for use by Amerigo Insurance Agency - Date: 3/6/2025

FATEH EMPIRE INC - DOT# 3539391 / MC1181382

Violation Group			False Log	Hours	Incomplete/Wrong Log	Hours, Nominal			Other Log/Form & Manner
Violation Description	Total Time- weighted Points by VIN	% of Total Time- weighted Points by VIN	HOS (PROPERTY) - NO DRIVER MAY MAKE A FALSE REPORT IN CONNECTION WITH A DUTY STATUS. EXPLAIN:	Driving beyond 11 hour driving limit in a 14 hour period. (Property Carrying Vehicle)	Failing to require driver to make a record of duty status	Driving beyond 14 hour duty period (Property carrying vehicle) - Nominal Violation	Driver failed to manually add the trailer number	Driver failed to manually add shipping document number	Driver failed to select/deselect or annotate a special driving category or exempt status
Driver Resp			Yes	Yes	Yes	Yes	Yes	Yes	Yes
Total Time-weighted Points			27	9	3	3	2	2	1
% Total Time-Wt Pts			57.45	19.15	6.38	6.38	4.26	4.26	2.13
3AKJHHDR9MSMG4678	32	68.09	27 (1/0/0)		3 (1/0/0)		1 (0/0/1)	1 (0/0/1)	
3AKJHHDR0KSKF5908	15	31.91		9 (0/0/1)		3 (0/0/1)	1 (0/0/1)	1 (0/0/1)	1 (0/0/1)



#### **Driver Fitness**



Time-Weighted Violation Points - no data available to draw a chart Time-Weighted Severity Points by Vehicle - no data available to draw a chart

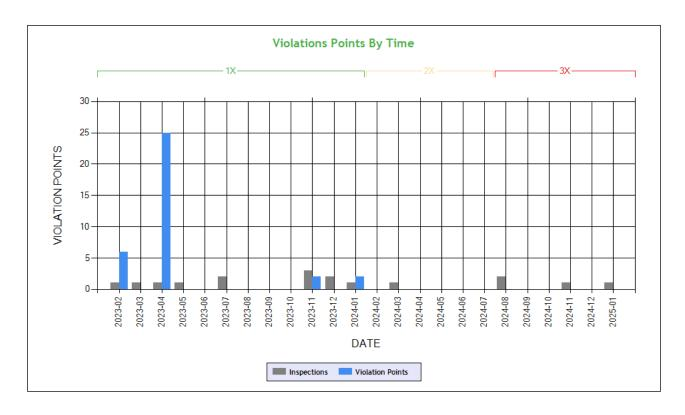
# See the Excel file for the complete analysis

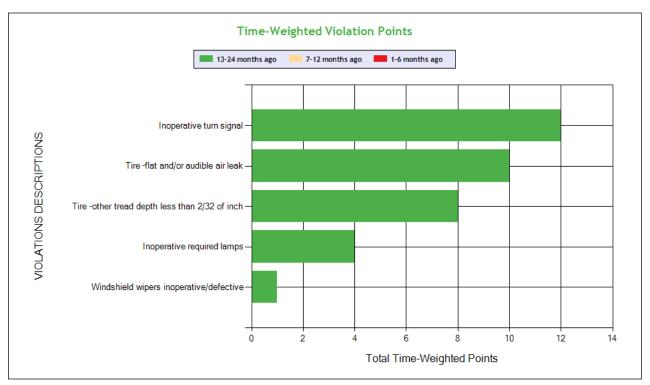
# # Violations is in (1-6/7-12/13-24mo)

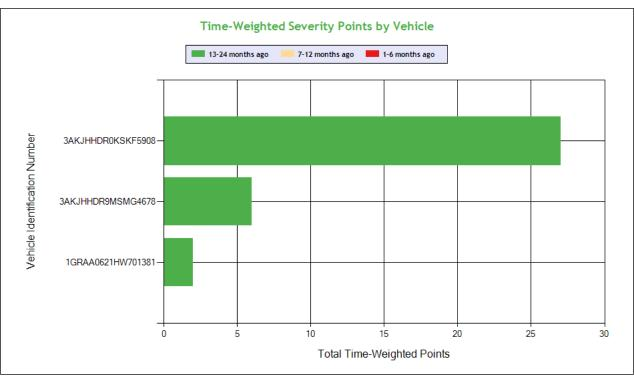
Shaded = Out Of Service Violation	Shaded = Out Of Service Violation									
Violation Group										
Violation Description	Total Time-weighted Points by VIN	% of Total Time-weighted Points by VIN								
Driver Resp										
Total Time-weighted Points										
% Total Time-Wt Pts										



#### **Vehicle Maintenance**









CONFIDENTIAL - Intended for use by Amerigo Insurance Agency - Date: 3/6/2025

FATEH EMPIRE INC - DOT# 3539391 / MC1181382

# See the Excel file for the complete analysis

# # Violations is in (1-6/7-12/13-24mo)

			Shaded = Out Of Ser	rvice Violation			
Violation Group			Lighting	Tires	Tires	Clearance Identification Lamps/Other	Windshield/ Glass/ Markings
Violation Description	Total Time- weighted Points by VIN	% of Total Time- weighted Points by VIN	Inoperative turn signal	Tire -flat and/or audible air leak	Tire -other tread depth less than 2/32 of inch	Inoperative required lamps	Windshield wipers inoperative/defective
Driver Resp			Yes	Yes	Yes	Yes	Yes
Total Time-weighted Points			12	10	8	4	1
% Total Time-Wt Pts			34.29	28.57	22.86	11.43	2.86
3AKJHHDR0KSKF5908	27	77.14	6 (0/0/1)	10 (0/0/1)	8 (0/0/1)	2 (0/0/1)	1 (0/0/1)
3AKJHHDR9MSMG4678	6	17.14	6 (0/0/1)				
1GRAA0621HW701381	2	5.71				2 (0/0/1)	

## COLOR CODED CRASH TABLE TOC

No crashes have been reported by the DOT on this Motor Carrier INSPECTIONS WITH SHARED EQUIPMENT:
No Data



**LEGEND** 

**Vehicle Information** 

Inspection for DOT # being analyzed

Inspection for Different DOT #

**Crash Information for specific VIN** 

#### **INSPECTION DETAILS for ALL Inspections**

PDF shows the first 100 Power Unit & Trailer VINs with most recent inspections using data from the last 4 years

POWER	<b>UNIT Ins</b>	pections	Section
-------	-----------------	----------	---------

VIN: 3AKJHHI	DR0RSVA7523					Year: 2024	Make: FREIG	HTLINER	
Crash Report No	o. [	ООТ	Date	State	Fatalities	Injuries	Tow Away	Veh	icles Involved
WY0202311360	3	3073855	09/04/2023	WY	0	2	Yes	2	
<b>DOT No: 3539</b>	391	Docket No: I	MC1181382	Name: FATEH	EMPIRE INC		Interstate: Yes		
Date	Unit License	Unit Lic State	Violation Unit	Vi	iolation Description	1	Severity	oos	Citation
02/13/2025	ZP37110	CA	-		-		-	-	-
<b>DOT No: 3073</b>	855	Docket No: I	MC62759	Name: ROYAL	K TRUCKING INC		Inters	tate: Yes	
DOT No: 3073 Date	855 Unit License	Docket No: I Unit Lic State	WC62759 Violation Unit		K TRUCKING INC	1	Inters Severity	tate: Yes OOS	Citation
		Unit Lic	Violation	Vi					Citation
Date	Unit License	Unit Lic State	Violation Unit	<b>V</b> i 392.2N	iolation Description	Lane	Severity	oos	
Date 09/04/2023	Unit License YP88630	Unit Lic State CA	Violation Unit	392.2N 392.60A - Una 395.15G02 - Driver	iolation Description	Lane n board CMV a CMV a sufficient	Severity	oos No	

VIN: 3AKJHHDR9MSMG4678			Un	it: Truck Tractor Year: 2021	Make: FREIC	HTLINER	
<b>DOT No: 3539</b>	391	Docket No: I	MC1181382	Name: FATEH EMPIRE INC	Inter	state: Yes	
Date	Unit License	Unit Lic State	Violation Unit	Violation Description	Severity	oos	Citation
01/30/2025	YP20346	CA	D	395.8EHOSPD - HOS (PROPERTY) - NO DRIVER MAY MAK A FALSE REPORT IN CONNECTION WITH A DUTY STATUS EXPLAIN:		Yes	400A0698934
08/10/2024	YP20346	CA	D	392.2 - Operating a commercial motor vehicle not in accordance with the laws, ordinances, and regulations of the jurisdiction in which it is being operated - Unsafe Driving	e 0	No	
08/10/2024	YP20346	CA	D	395.8A - Failing to require driver to make a record of duty statu	s 5	No	
12/28/2023	YP20346	CA	-	-	-	-	-
03/04/2023	YP20346	CA	D	390.17 - Operating A Cmv While Using Additional Equipment Decreasing Safety Of Operation	0	No	
03/04/2023	YP20346	CA	D	395.24C2II - Driver failed to manually add the trailer number	1	No	
03/04/2023	YP20346	CA	D	395.24C2III - Driver failed to manually add shipping document number	1	No	
02/04/2023	YP20346	CA	1	393.9TS - Inoperative turn signal	6	No	
01/19/2023	YP20346	CA	-	-	-	-	-
12/06/2022	YP20346	CA	-	-	-	-	-
06/28/2022	YP20346	CA	-	-	-	-	-
08/24/2021	XP91024	CA	-	-	-	-	-
04/27/2021	XP91024	CA	-	-	-	-	-

VIN: 3AKJHHDR2LSLB4846	Unit	: Truck Tractor	Year: 2020	Make: FREIGHTLINER	
DOT No: 3539391	Docket No: MC1181382	Name: FATEH EMPIRE INC		Interstate: Yes	



Date	Unit License	Unit Lic State	Violation Unit	Violation Description	Severity	oos	Citation
11/17/2024	YP40411	CA	D	392.2SLLS3 - State/Local Laws - Speeding 11-14 miles per hour over the speed limit	7	No	7HZV007KL
08/06/2024	YP40411	CA	1	396.17C - Operating a CMV without proof of a periodic inspection	4	No	
11/14/2023	YP40411	CA	-	-	-	-	-
07/24/2023	YP40411	CA	_	-	-	-	-
11/29/2022	YP40411	CA	-	-	-	-	-
08/25/2022	YP40411	CA	-	-	-	-	-
06/13/2022	YP40411	CA	D	395.30B1 - Driver failed to certify the accuracy of the information gathered by the ELD	1	No	
06/13/2022	YP40411	CA	D	395.8E - False report of drivers record of duty status	7	Yes	
05/24/2022	YP40411	CA	-	-	-	-	-
01/07/2022	YP40411	CA	-	<del>-</del>	-	-	-
09/03/2021	YP20301	CA	_	<u>-</u>	-	-	-
08/10/2021	YP20301	CA	-	-	-	-	-

<b>DOT No: 2168</b>	709	Docket No: N	1C753382	Name: KIRATH TRANS LLC	Interstate: Yes		
Date	Unit License	Unit Lic State	Violation Unit	Violation Description	Severity	oos	Citation
07/19/2021	XP62405	CA	1	392.2AU - State Operating Authority Violation	0	No	
07/19/2021	XP62405	CA	1	393.9TS - Inoperative turn signal	6	Yes	
07/16/2021	XP62405	CA	D	395.8E - False report of drivers record of duty status	7	Yes	HB29531
10/05/2020	XP62405	CA	D	395.24D - Eld Cannot Transfer Eld Records Electronically	0	No	
10/05/2020	XP62405	CA	D	395.32B - Driver failed to assume or decline unassigned driving time	5	No	
10/05/2020	XP62405	CA	D	395.8E - False report of drivers record of duty status	7	Yes	
09/09/2020	XP62405	CA		-	-	_	=
07/09/2020	XP62405	CA	D	395.22G - Portable ELD not mounted in a fixed position and visible to driver	1	No	
07/09/2020	XP62405	CA	D	395.22H2 - Driver failing to maintain ELD instruction sheet	1	No	
06/07/2020	XP62405	CA		-	-	_	=
02/26/2020	XP62405	CA	-	-	-	-	-

VIN: 3AKJHHDR0KSKF5908	Unit:	Truck Tractor	Year: 2019	Make: FREIGHTLINER	
DOT No: 3539391	Docket No: MC1181382	Name: FATEH EMPIRE INC		Interstate: Yes	



Date	Unit License	Unit Lic State	Violation Unit	Violation Description	Severity	oos	Citation
03/25/2024	YP20317	CA	-	-	-	-	-
01/20/2024	YP20317	CA	-	-	-	-	-
12/14/2023	YP20317	CA	-	-	-		
11/15/2023	YP20317	CA	1	393.9 - Inoperative required lamps	2	No	KS47768
11/15/2023	YP20317	CA	D	392.2T - Improper turns	5	No	
11/05/2023	YP20317	CA	1	392.2LV - Lane Restriction violation	3	No	
11/05/2023	YP20317	CA	D	392.2LV - Lane Restriction violation	3	No	E04826486
11/05/2023	YP20317	CA	D	395.24C2II - Driver failed to manually add the trailer number	1	No	
11/05/2023	YP20317	CA	D	395.24C2III - Driver failed to manually add shipping document number	1	No	
11/05/2023	YP20317	CA	D	395.3A2PROPN - Driving beyond 14 hour duty period (Property carrying vehicle) - Nominal Violation	1	Yes	
11/05/2023	YP20317	CA	D	395.3A3PROP - Driving beyond 11 hour driving limit in a 14 hour period. (Property Carrying Vehicle)	7	Yes	
07/29/2023	YP20317	CA	-	-	-	-	-
05/23/2023	YP20317	CA	D	395.28 - Driver failed to select/deselect or annotate a special driving category or exempt status	1	No	
04/23/2023	YP20317	CA	1	393.75A3 - Tire -flat and/or audible air leak	8	Yes	
04/23/2023	YP20317	CA	1	393.75C - Tire -other tread depth less than 2/32 of inch	8	No	
04/23/2023	YP20317	CA	1	393.78 - Windshield wipers inoperative/defective	1	No	
04/23/2023	YP20317	CA	1	393.9TS - Inoperative turn signal	6	No	
10/13/2022	YP20317	CA	D	395.30B1 - Driver failed to certify the accuracy of the information gathered by the ELD	1	No	
10/13/2022	YP20317	CA	D	395.8F05 - Unknown	0	No	
10/13/2022	YP20317	CA	D	395.8F12 - Failure To Include Shipping Document Numbers And Commodity List In Duty Status Records	0	No	
06/30/2022	YP20317	CA	1	396.3A1BL - Brake system pressure loss	4	No	VERBAL
10/29/2021	YP20317	CA	-	-	-	-	-
<b>DOT No: 8460</b>	75	Docket No: N	/IC374966	Name: GILTNER TRANSPORTATION INC	Inters	state: Yes	
Date	Unit License	Unit Lic State	Violation Unit	Violation Description	Severity	oos	Citation
03/16/2021	AL5994	ID	-	-	-	-	-
07/13/2020	AL5994	ID	D	392.2LV - Lane Restriction violation	3	No	KJ70782
11/26/2018	AL5994	ID	=	<u>.</u>	-	-	-

			7	TRAILER Insp	ections Section				
VIN: 3AKJHH	DR0RSVA7523		Unit	: Truck Tractor		Year: 2024	Make: FREIGH	ITLINER	
Crash Report N	oort No. DOT Date State		Fatalities	Injuries	Tow Away	Veh	icles Involved		
WY0202311360	3	3073855	09/04/2023	WY	0	2	Yes	2	
DOT No: 3539	391	Docket No: I	MC1181382	Name: FATEH	Name: FATEH EMPIRE INC			Interstate: Yes	
Date	Unit License	Unit Lic State	Violation Unit	\	iolation Description	1	Severity	oos	Citation
02/13/2025	ZP37110	CA	-		-		-	-	-
DOT No: 3073	855	Docket No: I	MC62759	Name: ROYAL K TRUCKING INC		Interstate: Yes			
Date	Unit License	Unit Lic State	Violation Unit	\	iolation Description	1	Severity	oos	Citation
09/04/2023	YP88630	CA	D	392.2	ML - Failure to Maintain	Lane	5	No	138990
09/04/2023	YP88630	CA	D	392.60A - Un	392.60A - Unauthorized passenger on board CMV			No	
09/04/2023	YP88630	CA	D		failed to have on-board nk records of duty status		1	No	
09/04/2023	YP88630	CA	D	395.8E - False	report of drivers record	of duty status	7	No	292859

VIN: 3AKJHHDR9MSMG4678	Unit: Truck Tractor	Year: 2021	Make: FREIGHTLINER
DOT No: 3539391	Docket No: MC1181382 Name: FATEH EMPIRE INC		Interstate: Yes



Date	Unit License	Unit Lic State	Violation Unit	Violation Description	Severity	oos	Citation
01/30/2025	YP20346	CA	D	395.8EHOSPD - HOS (PROPERTY) - NO DRIVER MAY MAKE A FALSE REPORT IN CONNECTION WITH A DUTY STATUS. EXPLAIN:	7	Yes	400A0698934
08/10/2024	YP20346	CA	D	392.2 - Operating a commercial motor vehicle not in accordance with the laws, ordinances, and regulations of the jurisdiction in which it is being operated - Unsafe Driving	0	No	
08/10/2024	YP20346	CA	D	395.8A - Failing to require driver to make a record of duty status	5	No	
12/28/2023	YP20346	CA	-	-	-	-	-
03/04/2023	YP20346	CA	D	390.17 - Operating A Cmv While Using Additional Equipment Decreasing Safety Of Operation	0	No	
03/04/2023	YP20346	CA	D	395.24C2II - Driver failed to manually add the trailer number	1	No	
03/04/2023	YP20346	CA	D	395.24C2III - Driver failed to manually add shipping document number	1	No	
02/04/2023	YP20346	CA	1	393.9TS - Inoperative turn signal	6	No	
01/19/2023	YP20346	CA	-	-	-	-	-
12/06/2022	YP20346	CA	-	- -	-	-	-
06/28/2022	YP20346	CA	-	- -	-	-	-
08/24/2021	XP91024	CA	-	<u>-</u>	-	-	-
04/27/2021	XP91024	CA	-	<u>-</u>	-	-	-

04/27/2021	XP91024	CA		<del>-</del>	<del>-</del>		
	DR2LSLB4846			t: Truck Tractor Year: 2020	Make: FREIG		
OT No: 3539	391	Docket No: I	MC1181382	Name: FATEH EMPIRE INC	Inters	state: Yes	
Date	Unit License	Unit Lic State	Violation Unit	Violation Description	Severity	oos	Citation
11/17/2024	YP40411	CA	D	392.2SLLS3 - State/Local Laws - Speeding 11-14 miles per hour over the speed limit	7	No	7HZV007
08/06/2024	YP40411	CA	1	396.17C - Operating a CMV without proof of a periodic inspection	4	No	
11/14/2023	YP40411	CA		-	-	_	-
07/24/2023	YP40411	CA		-	-	-	_
11/29/2022	YP40411	CA	-	-	-	-	-
08/25/2022	YP40411	CA		-	-	_	_
06/13/2022	YP40411	CA	D	395.30B1 - Driver failed to certify the accuracy of the information gathered by the ELD	1	No	
06/13/2022	YP40411	CA	D	395.8E - False report of drivers record of duty status	7	Yes	
05/24/2022	YP40411	CA	-	-	-	-	-
01/07/2022	YP40411	CA	-	-	-	-	-
09/03/2021	YP20301	CA	-	-	-	-	-
08/10/2021	YP20301	CA	-	-	-	-	-
OT No: 2168	709	Docket No: I	MC753382	Name: KIRATH TRANS LLC	Inters	state: Yes	
Date	Unit License	Unit Lic State	Violation Unit	Violation Description	Severity	oos	Citatio
07/19/2021	XP62405	CA	1	392.2AU - State Operating Authority Violation	0	No	
07/19/2021	XP62405	CA	1	393.9TS - Inoperative turn signal	6	Yes	
07/16/2021	XP62405	CA	D	395.8E - False report of drivers record of duty status	7	Yes	HB2953
10/05/2020	XP62405	CA	D	395.24D - Eld Cannot Transfer Eld Records Electronically	0	No	
10/05/2020	XP62405	CA	D	395.32B - Driver failed to assume or decline unassigned driving time	5	No	
10/05/2020	XP62405	CA	D	395.8E - False report of drivers record of duty status	7	Yes	
09/09/2020	XP62405	CA		-	-	-	_
07/09/2020	XP62405	CA	D	395.22G - Portable ELD not mounted in a fixed position and visible to driver	1	No	
07/09/2020	XP62405	CA	D	395.22H2 - Driver failing to maintain ELD instruction sheet	1	No	
06/07/2020	XP62405	CA	-	-	-	-	-
02/26/2020	XP62405	CA	-	-	-	-	-

VIN: 3AKJHHDR0KSKF5908	Unit: Truck Tractor	Year: 2019	Make: FREIGHTLINER
DOT No: 3539391	Docket No: MC1181382 Name: FATEH EMPIRE INC		Interstate: Yes



Date	Unit License	Unit Lic State	Violation Unit	Violation Description	Severity	oos	Citation
03/25/2024	YP20317	CA	-	-	-	-	-
01/20/2024	YP20317	CA		-	-	_	
12/14/2023	YP20317	CA		-	-		
11/15/2023	YP20317	CA	1	393.9 - Inoperative required lamps	2	No	KS47768
11/15/2023	YP20317	CA	D	392.2T - Improper turns	5	No	
11/05/2023	YP20317	CA	1	392.2LV - Lane Restriction violation	3	No	
11/05/2023	YP20317	CA	D	392.2LV - Lane Restriction violation	3	No	E04826486
11/05/2023	YP20317	CA	D	395.24C2II - Driver failed to manually add the trailer number	1	No	
11/05/2023	YP20317	CA	D	395.24C2III - Driver failed to manually add shipping document number	1	No	
11/05/2023	YP20317	CA	D	395.3A2PROPN - Driving beyond 14 hour duty period (Property carrying vehicle) - Nominal Violation	1	Yes	
11/05/2023	YP20317	CA	D	395.3A3PROP - Driving beyond 11 hour driving limit in a 14 hour period. (Property Carrying Vehicle)	7	Yes	
07/29/2023	YP20317	CA	-	-	-	-	-
05/23/2023	YP20317	CA	D	395.28 - Driver failed to select/deselect or annotate a special driving category or exempt status	1	No	
04/23/2023	YP20317	CA	1	393.75A3 - Tire -flat and/or audible air leak	8	Yes	
04/23/2023	YP20317	CA	1	393.75C - Tire -other tread depth less than 2/32 of inch	8	No	
04/23/2023	YP20317	CA	1	393.78 - Windshield wipers inoperative/defective	1	No	
04/23/2023	YP20317	CA	1	393.9TS - Inoperative turn signal	6	No	
10/13/2022	YP20317	CA	D	395.30B1 - Driver failed to certify the accuracy of the information gathered by the ELD	1	No	
10/13/2022	YP20317	CA	D	395.8F05 - Unknown	0	No	
10/13/2022	YP20317	CA	D	395.8F12 - Failure To Include Shipping Document Numbers And Commodity List In Duty Status Records	0	No	
06/30/2022	YP20317	CA	1	396.3A1BL - Brake system pressure loss	4	No	VERBAL
10/29/2021	YP20317	CA	-	<del>-</del>	-	-	-
<b>DOT No: 8460</b>	75	Docket No: I	MC374966	Name: GILTNER TRANSPORTATION INC	Inters	state: Yes	
Date	Unit License	Unit Lic State	Violation Unit	Violation Description	Severity	oos	Citation
03/16/2021	AL5994	ID	-	-	-	-	-
07/13/2020	AL5994	ID	D	392.2LV - Lane Restriction violation	3	No	KJ70782
11/26/2018	AL5994	ID		-	-	-	-

Inspection Sun	nmary By Month (base	d on inspections fro	om the last 4 years)	ToC		
Year-Month	Number of Inspections	Number of Power Units	Total Violations	Total OOS Inspections	Total Severity Points	Number of Crashes
2025-02	1	1	0	0	0	0
2025-01	1	1	1	1	7	0
2024-11	1	1	1	0	7	0
2024-08	2	2	4	0	13	0
2024-03	1	1	0	0	0	0
2024-01	1	1	1	0	2	0
2023-12	2	2	0	0	0	0
2023-11	3	3	8	1	23	0
2023-07	2	2	0	0	0	0
2023-05	1	1	1	0	1	0
2023-04	1	1	4	1	23	0
2023-03	1	1	3	0	2	0
2023-02	1	1	1	0	6	0
2023-01	1	1	0	0	0	0
2022-12	1	1	0	0	0	0
2022-11	1	1	0	0	0	0
2022-10	1	1	3	0	1	0
2022-08	1	1	0	0	0	0
2022-06	3	3	4	1	20	0
2022-05	1	1	0	0	0	0
2022-01	1	1	0	0	0	0
2021-10	1	1	0	0	0	0
2021-09	1	1	0	0	0	0
2021-08	2	2	0	0	0	0



 2021-04
 1
 1
 0
 0
 0
 0

 Note: The most recent month's counts may not include all the inspections for that month.
 0
 0
 0
 0

	Violation Deta								
	<u> </u>	eight: 176 Avg. Weig	,	·		1			
VIN 1JJV532	B0GL926177	# of Inspe	ections: 1	Total Se	everity: 7	Percentage o	f Total: 3.98%	Avg. Weight Per	Inspection: 7.0
Inspection Date	Inspection ID	Inspection State	Location Description	Total Severity	# of Violations	Shipper Name	Inspection Level	Post Accident	Out of Service
01/30/2025	83772471	AR	GREEN FOREST AR	7	1	N/A	3	No	Yes
BAS	SIC	Unit	Туре	Sev	erity	Descr	ription	Out of S	Service
Hours-Of-Seriv	ce Compliance	Semi '	Trailer		7	DRIVER MAY N	S (PROPERTY) - NO MAKE A FALSE PORT	Ye	es
VIN 3AKJHHD	R9MSMG4678	# of Inspe	ections: 4	Total Se	verity: 20		Total: 11.36%	Avg. Weight Per	Inspection: 5.0
Inspection Date	Inspection ID	Inspection State	Location Description	Total Severity	# of Violations	Shipper Name	Inspection Level	Post Accident	Out of Service
01/30/2025	83772471	AR	GREEN FOREST AR	7	1	N/A	3	No	Yes
BAS	SIC	Unit	Туре	Sev	erity	Descr	ription	Out of S	Service
Hours-Of-Seriv	ce Compliance	Truck '	Tractor		7	DRIVER MAY N	S (PROPERTY) - NO MAKE A FALSE PORT	Ye	es
Inspection Date	Inspection ID	Inspection State	Location Description	Total Severity	# of Violations	Shipper Name	Inspection Level	Post Accident	Out of Service
08/10/2024	82412524	AZ	ASH FORK AZ	5	2	FRESH KIST PRODUCE	3	No	No
BAS	SIC	Unit	Туре	Sev	erity	Descr	ription	Out of Service	
Hours-Of-Seriv	ce Compliance	Truck <sup>-</sup>	Tractor	5		395.8A:Failing to require driver to make a record of duty		No	
Unsafe	Driving	Truck '	Tractor		0		commercial motor t in accord	No	
Inspection Date	Inspection ID	Inspection State	Location Description	Total Severity	# of Violations	Shipper Name	Inspection Level	Post Accident	Out of Service
03/04/2023	78079602	AZ	I-40 MP 271	2	3	XPO LOGISTICS	3	No	No
BAS	SIC	Unit	Туре	Sev	erity	Descr	ription	Out of Service	
Hours-Of-Seriv	ce Compliance	Truck	Tractor		1		failed to manually iler number	N	0
Hours-Of-Seriv	ce Compliance	Truck '	Tractor		1		failed to manually document nu	No	
		Truck <sup>-</sup>	Tractor	0		390.17:Operating Additional E	A Cmv While Using Equipment D	No	
Inspection Date	Inspection ID	Inspection State	Location Description	Total Severity	# of Violations	Shipper Name	Inspection Level	Post Accident	Out of Service
02/04/2023	77779951	МО	170 AT 5	6	1	TARGET	1	No	No
BAS	SIC	Unit	Туре	Sev	erity	Descr	ription	Out of S	Service
Vehicle Ma	intenance	Truck '	Tractor		6	393.9TS:Inopera	ative turn signal	N	0
VIN 1GRAA06	21HW701381	# of Inspe			everity: 6	1	f Total: 3.41%	Avg. Weight Per	
Inspection Date	Inspection ID	Inspection State	Location Description	Total Severity	# of Violations	Shipper Name	Inspection Level	Post Accident	Out of Service
08/06/2024	82357847	LA	ROADISDE	4	1		3	No	No
BA: Vehicle Ma		1	Type Trailer		erity 4	396.17C:Operatin	ription ng a CMV without riodic inspec	Out of S	
Inspection Date	Inspection ID	Inspection State	Location Description	Total Severity	# of Violations	Shipper Name	Inspection Level	Post Accident	Out of Service
01/20/2024	80661644	CA	DESERT HILLS IF	2	1		2	No	No
BAS	SIC	Unit	Туре	Sev	erity	Descr	ription	Out of	Service
Vehicle Ma	intenance	Semi '	Trailer		2	393.9:Inoperativ	e required lamps	N	0
VIN 3AKJHHD	R2LSLB4846	# of Inspe	ections: 3	Total Se	verity: 27	Percentage of	Total: 15.34%	Avg. Weight Per	Inspection: 9.0
Inspection Date	Inspection ID	Inspection State	Location Description	Total Severity	# of Violations	Shipper Name	Inspection Level	Post Accident	Out of Service
11/17/2024	83196662	CA	BARSTOW AREA	7	1		3	No	No
BAS		1	Туре		erity		ription	Out of S	
Unsafe	Driving		Tractor		7	392.2SLLS3:Sta Speeding 11-14	ate/Local Laws - miles per hour o	N	0
	Inspection ID	Inspection State	Location Description	Total Severity	# of Violations	Shipper Name	Inspection Level	Post Accident	Out of Service
Inspection Date		I .		4	1	I	3	No	No
08/06/2024	82357847	LA	ROADISDE			_	•		
08/06/2024 BAS	SIC	Unit	Туре	Sev	erity		ription	Out of S	Service
08/06/2024	SIC	Unit		Sev		396.17C:Operatir	•		Service
08/06/2024 BAS	SIC	Unit	Туре	Sev	erity	396.17C:Operatir	ription ng a CMV without	Out of S	Service



Part	WHERE THE ITI BUILDS THEST										
Vehicle Maintenance	06/13/2022	75940031	TX	IH 40 SHAMROCK	16	3	FIVE CROWNS	2	No	Yes	
Hours Of-Service Compliance	BASIC		Unit	Unit Type		Severity		Description		Out of Service	
Hours OF-Service Compliance			Truck Tractor		-		393.75C:Tire -other tread depth less than 2/32 of inch		•		
VIN 107YS25816_27YR53	Hours-Of-Seriv	/ce Compliance			7		of duty status				
		•			·		accuracy of the infor		-		
Description			•			1					
Mouro-Of-Service Compliance	•	-	·	Description	,			•			
House-Of-Seriors Compliance   Semi Trailer   S   Sas-Ai-Failing to receipt driver to manage a record of driver to manage and the record of state and record of state	08/10/2024	82412524	AZ ASH FORK		5 1		PRODUCE	3	No No		
Inspection Date   Inspection State   Location   Locat	ВА	SIC	Unit	Туре	Sev	erity	Desci	ription	Out of	Service	
Description   AZ   SAN SIGNAN POPT   23   4   MCCORMECK AND   2   No   Yes	Hours-Of-Seriv	ce Compliance	Semi '	Trailer	:	5	395.8A:Failing to make a red	require driver to ord of duty	N	0	
BASIC Unit Type Serverity Description Vehicle Maintenance Sent Trailer  Vehicle Maintenance Vehicle Maintenance Sent Trailer  Vehicle Maintena	Inspection Date	Inspection ID	Inspection State		Total Severity	# of Violations	Shipper Name	Inspection Level	Post Accident	Out of Service	
Vehicle Maintenance	04/23/2023	78428810	AZ		23	4		2	No	Yes	
Vehicle Maintenance	ВА	SIC	Unit	Туре	Sev	erity	Desci	iption	Out of	Service	
Vehicle Maintenance	Vehicle Ma	aintenance	Semi Trailer		8					Yes	
Vehicle Maintenance   Semi Trailer   1   393.78:Windehelde wisers   No	Vehicle Ma	aintenance	Semi Trailer		8				No		
Inspection Date   Inspection	Vehicle Ma	aintenance	Semi Trailer		6		· ·	-	No		
Description	Vehicle Ma	aintenance	Semi '	Trailer		1	393.78:Wind inoperativ	shield wipers e/defective	N	0	
BASIC   Unit Type   Severity   Description   Out of Service	Inspection Date	Inspection ID	Inspection State		Total Severity	# of Violations	Shipper Name	Inspection Level	Post Accident	Out of Service	
Hours-Of-Service Compliance   Semi Trailer   1   395.24C2III:Driver failed to manually and shipping document not an advantage document not advantage	03/04/2023	78079602	AZ	I-40 MP 271	2	2	XPO LOGISTICS	3	No	No	
Hours-Of-Serivce Compliance   Semi Trailer   1   385_24C2[III:Driver failed to manually   No   Inspection Date   Inspection Date   Inspection Date   Inspection State   Location   Description   Out of Service   Value   Maintenance   Semi Trailer   6   339.375:Inoperative turn signal   No   No   No   No   No   No   No   N	BA	SIC	Unit Type		Severity		Description		Out of Service		
Inspection Date Inspection State Description Description Description Description Date Inspection State Description Date Inspection State Description Date Inspection Date Inspection Date Inspection Date Inspection Date Inspection Date Description Date Descriptio	Hours-Of-Seriv	ce Compliance	Semi Trailer						·		
Description	Hours-Of-Seriv	/ce Compliance	Semi '	Trailer		1			N	0	
BASIC	Inspection Date	Inspection ID	·	Description	·	# of Violations	Shipper Name	Inspection Level	Post Accident	Out of Service	
Vehicle Maintenance   Semi Trailer   6   393.9TS:Inoperative turn signal   No   Vin 3AKJHHDRNSKRF5908											
VIN 3AKJHHDR0KSKF5908			• • • • • • • • • • • • • • • • • • • •		· · · · · · · · · · · · · · · · · · ·						
Inspection Date   Inspection ID   Inspection State   Description   Des											
Description   Description   Description   Description   Description   Description   Description   Dut of Service						1					
BASIC Unit Type Severity Description Out of Service  Vehicle Maintenance Truck Tractor 2 393.9:Inoperative required lamps No Inspection Date Inspection ID Inspection State Location Description Total Severity # of Violations Shipper Name Inspection Level Post Accident Out of Service  11/15/2023 89197051 CA WB WO SAND 7 2 2 2 No No No  BASIC Unit Type Severity Description Out of Service  Unsafe Driving Truck Tractor 5 392.2T:Improper turns No  Vehicle Maintenance Truck Tractor 2 393.3:Inoperative required lamps No  Inspection Date Inspection ID Inspection ID Inspection State Location Description Total Severity # of Violations Shipper Name Inspection Level Post Accident Out of Service  11/05/2023 80180016 GA HIGH CRASH 13 5 GREEN GATE 3 No Yes  BASIC Unit Type Severity Description Out of Service  Hours-Of-Serivce Compliance Truck Tractor 3 395.2.EV:Lane Restriction violation No  Hours-Of-Serivce Compliance Truck Tractor 1 395.2.EV:Lane Restriction violation No  Hours-Of-Serivce Compliance Truck Tractor 1 395.2.EV:Lane Restriction violation No  Hours-Of-Serivce Compliance Truck Tractor 1 395.2.EV:Lane Restriction violation No  Hours-Of-Serivce Compliance Truck Tractor 1 395.2.EV:Lane Restriction violation No  Hours-Of-Serivce Compliance Truck Tractor 1 395.2.EV:Lane Restriction violation No  Hours-Of-Serivce Compliance Truck Tractor 1 395.2.EV:Lane Restriction violation No  Hours-Of-Serivce Compliance Truck Tractor 1 395.2.EV:Lane Restriction violation No  Hours-Of-Serivce Compliance Truck Tractor 1 395.2.EV:Lane Restriction violation No  Hours-Of-Serivce Compliance Truck Tractor 1 395.2.EV:Lane Restriction violation No  BASIC Truck Tractor 1 395.2.EV:Lane Restriction violation No  Hours-Of-Serivce Compliance Truck Tractor 1 395.2.EV:Lane Restriction violation No  Hours-Of-Serivce Compliance Truck Tractor 1 395.2.EV:Lane Restriction violation No  BASIC No	•	•	·	Description	,		Shipper Name	•			
Vehicle Maintenance							Dosci				
Inspection Date   Inspection ID   Inspection State   Description   Total Severity   # of Violations   Shipper Name   Inspection Level   Post Accident   Out of Service			•		• • • • • • • • • • • • • • • • • • • •		· ·				
11/15/2023   80197051   CA   WB WO SAND   7   2   2   2   No   No   No				Location							
Unsafe Driving	11/15/2023	80197051	CA	WB WO SAND	7	2		2	No	No	
Unsafe Driving	ВА	SIC	Unit		Sev	erity	Desci	iption	Out of	Service	
Vehicle Maintenance	Unsafe	Driving							N	lo	
Description   11/05/2023   80180016   GA   HIGH CRASH   13   5   GREEN GATE   3   No   Yes	Vehicle Ma	aintenance	Truck '	Tractor		2	393.9:Inoperativ	e required lamps	N	О	
BASIC Unit Type Severity Description Out of Service  Hours-Of-Serivce Compliance Truck Tractor 7 395.3A3PROP:Driving beyond 11 hour driving limit in a 14 hour hour diving limit in a 14 hour hour diving limit in a 14 hour hour diving limit in a 14 hour hour dulting limit in a 14 hour diving limit in a 14 hour dulting limit in a 14 hour diving limit in a	Inspection Date	Inspection ID	Inspection State	Location Description	Total Severity	# of Violations	Shipper Name	Inspection Level	Post Accident	Out of Service	
Hours-Of-Serivce Compliance  Truck Tractor  Total Severity  Total Severity  Total Severity  Truck Tractor  Total Severity  Truck Tractor  Truck Tractor  Total Severity  Truck Tractor  Truck Tractor  Total Severity  Truck Tractor  Truck Tractor  Truck Tractor  Truck Tractor  Total Severity  Truck Tractor	11/05/2023	80180016	GA		13	5	GREEN GATE FRESH	3	No	Yes	
Unsafe Driving  Truck Tractor  Total Severity  Total Seve	ВА	SIC	Unit	Туре	Sev	erity	Desci	iption	Out of	Service	
Hours-Of-Serivce Compliance Truck Tractor 1 395.24C2II:Driver failed to manually add the trailer number  No Hours-Of-Serivce Compliance Truck Tractor 1 395.24C2III:Driver failed to manually add shipping document nu No Hours-Of-Serivce Compliance Truck Tractor 1 395.342PROPN-Driving beyond 14 Yes Inspection Date Inspection ID Inspection State Location Description Description  Total Severity # of Violations Shipper Name Inspection Level Post Accident Out of Service  BASIC Unit Type Severity Description  Total Severity Description Out of Service  Hours-Of-Serivce Compliance Truck Tractor 1 395.28:Driver failed to select/deselect or annotate a spe Inspection Date Inspection ID Inspection State Location Total Severity # of Violations Shipper Name Inspection Level Post Accident Out of Service  No	Hours-Of-Seriv	ce Compliance	Truck Tractor				driving limit in a 14 hour		Yes		
Hours-Of-Serivce Compliance  Truck Tractor  Total Severity  Total Sever	Unsafe	Driving	Truck <sup>-</sup>	Tractor	:	3	392.2LV:Lane Re	striction violation	N	lo	
Hours-Of-Serivce Compliance  Truck Tractor  Inspection Date In		Hours-Of-Serivce Compliance						add the trailer number		No	
Inspection Date Inspection ID Inspection State Location Description  O5/23/2023 78714620 CA SOUTH P @ MING AVE  Hours-Of-Serivce Compliance Truck Tractor 1 Severity Hof Violations Shipper Name Inspection Level Post Accident Out of Service  Out of Service Description Out of Service  Severity Description Out of Service  1 395.28:Driver failed to select/deselect or annotate a spe  Inspection Date Inspection ID Inspection State Location Total Severity # of Violations Shipper Name Inspection Level Post Accident Out of Service	Hours-Of-Seriv	Hours-Of-Serivce Compliance		Truck Tractor		1		395.24C2III:Driver failed to manually add shipping document nu		No	
Description	Hours-Of-Seriv	ce Compliance	Truck '	Tractor		1	395.3A2PROPN:I	Driving beyond 14 d (Property carry	Y	es	
BASIC Unit Type Severity Description Out of Service  Hours-Of-Serivce Compliance Truck Tractor 1 395.28:Driver failed to select/deselect or annotate a spe  Inspection Date Inspection ID Inspection State Location Total Severity # of Violations Shipper Name Inspection Level Post Accident Out of Service	Inspection Date	Inspection ID	Inspection State		Total Severity	# of Violations	Shipper Name	Inspection Level	Post Accident	Out of Service	
Hours-Of-Serivce Compliance Truck Tractor 1 395.28:Driver failed to select/deselect or annotate a spe  Inspection Date Inspection ID Inspection State Location Total Severity # of Violations Shipper Name Inspection Level Post Accident Out of Service	05/23/2023	78714620	CA	SOUTH P @ MING AVE	1	1		1	No	No	
Inspection Date Inspection ID Inspection State Location Total Severity # of Violations Shipper Name Inspection Level Post Accident Out of Service	ВА	SIC	Unit	Туре	Sev	erity	Desci	iption	Out of	Service	
Inspection Date Inspection ID Inspection State Location Description Total Severity # of Violations Shipper Name Inspection Level Post Accident Out of Service	Hours-Of-Serivce Compliance		Truck '	Tractor	1				No		
	Inspection Date	Inspection ID	Inspection State	Location Description	Total Severity	# of Violations	Shipper Name	Inspection Level	Post Accident	Out of Service	

# AIA WHERE TRUTH BUILDS TRUST

## Carrier Software 1-800-646-5152 info@CarrierSoftware.com

04/23/2023	78428810	AZ	SAN SIMON PORT OF ENTRY	23	4	MCCORMICK AND COMPANY	2	No	Yes
BAS	SIC	Unit	Туре	Sev	erity	Descr	iption	Out of	Service
Vehicle Ma	intenance	Truck '	Tractor	1	3	393.75A3:Tire -flat		Ye	es
Vehicle Ma	intenance	Truck	Fractor	•	В	393.75C:Tire -othe than 2/32		N	0
Vehicle Ma	intenance	Truck Tractor		6		393.9TS:Inoperative turn signal		No	
Vehicle Ma	nintenance	Truck	Fractor		1	393.78:Winds inoperative	shield wipers e/defective	N	0
Inspection Date	Inspection ID	Inspection State	Location Description	Total Severity	# of Violations	Shipper Name	Inspection Level	Post Accident	Out of Service
10/13/2022	76878895	NM	SAN JON PORT OF ENTRY	1	3	HICKORY FARMS	3	No	No
BAS	SIC	Unit	Туре	Sev	erity	Descr	iption	Out of	Service
Hours-Of-Serive	ce Compliance	Truck	Tractor		1	395.30B1:Driver fa accuracy o		N	0
		Truck Tractor		0		395.8F05:	Unknown	No	
		Truck Tractor		0		395.8F12:Failure To Include Shipping Document Numbers And C		No	
Inspection Date	Inspection ID	Inspection State	Location Description	Total Severity	# of Violations	Shipper Name	Inspection Level	Post Accident	Out of Service
06/30/2022	75966711	CA	SHAFTER AIRPORT	4	1		1	No	No
BAS	SIC	Unit	Туре	Sev	erity	Descr	iption	Out of	Service
Vehicle Ma	intenance	Truck Tractor		4		396.3A1BL:Brake system pressure loss		No	
VIN 1GRAA06	S21JW101160	# of Inspe	ections: 4	Total Se	verity: 29	Percentage of	Total: 16.48%	Avg. Weight Per	Inspection: 7.3
Inspection Date	Inspection ID	Inspection State	Location Description	Total Severity	# of Violations	Shipper Name	Inspection Level	Post Accident	Out of Service
11/15/2023	80197051	CA	WB WO SAND CANYON	2	1		2	No	No
BAS	SIC	Unit Type		Severity		Description		Out of Service	
Vehicle Ma	intenance	Semi Trailer		2		393.9:Inoperative required lamps		No	
Inspection Date	Inspection ID	Inspection State	Location Description	Total Severity	# of Violations	Shipper Name	Inspection Level	Post Accident	Out of Service
11/05/2023	80180016	GA	HIGH CRASH CORRIDOR	10	4	GREEN GATE FRESH	3	No	Yes
BAS	SIC	Unit	Туре	Sev	erity	Descr	iption	Out of	Service
Hours-Of-Serive	ce Compliance	Semi Trailer		7		395.3A3PROP:Driving beyond 11 hour driving limit in a 14 hour		Yes	
Hours-Of-Serive	ce Compliance	Semi Trailer		1		395.24C2II:Driver failed to manually add the trailer number		No	
Hours-Of-Serive	ce Compliance	Semi Trailer		1		395.24C2III:Driver failed to manually add shipping document nu		No	
Hours-Of-Serivce Compliance		Semi Trailer		1		395.3A2PROPN:Driving beyond 14 hour duty period (Property carry		Yes	
						nour duty period	(		
Inspection Date	Inspection ID	Inspection State	Location Description	Total Severity	# of Violations	Shipper Name	Inspection Level	Post Accident	Out of Service
	•	Inspection State	Location Description SAN JON PORT OF ENTRY	Total Severity	# of Violations			Post Accident No	Out of Service No
Inspection Date	Inspection ID		Description SAN JON PORT OF ENTRY	1		Shipper Name	Inspection Level		No
Inspection Date 10/13/2022	Inspection ID 76878895	NM Unit	Description SAN JON PORT OF ENTRY	1 Sev	1	Shipper Name HICKORY FARMS	Inspection Level  3 iption ailed to certify the	No Out of	No
Inspection Date 10/13/2022 BAS	Inspection ID 76878895	NM Unit	Description SAN JON PORT OF ENTRY Type	1 Sev	1 erity	Shipper Name HICKORY FARMS Descri 395.30B1:Driver fa	Inspection Level  3 iption ailed to certify the	No Out of	No Service
Inspection Date  10/13/2022  BAS  Hours-Of-Serive	Inspection ID 76878895 SIC ce Compliance	NM Unit Semi	Description SAN JON PORT OF ENTRY  Type Trailer  Location	1 Sev	1 erity	Shipper Name HICKORY FARMS Descri 395.30B1:Driver fa	Inspection Level  3 iption ailed to certify the of the infor	No Out of :	No Service
Inspection Date  10/13/2022  BAS  Hours-Of-Serive  Inspection Date	Inspection ID 76878895 SIC ce Compliance Inspection ID 75940031	NM Unit Semi Inspection State	Description SAN JON PORT OF ENTRY  Type Trailer  Location Description	1 Sev Total Severity 16	1 erity 1 # of Violations	Shipper Name HICKORY FARMS  Descri 395.30B1:Driver fa accuracy o Shipper Name	Inspection Level  3 iption alied to certify the of the infor Inspection Level 2	No Out of S N Post Accident	No Service  Out of Service
Inspection Date  10/13/2022  BAS Hours-Of-Serior Inspection Date  06/13/2022	Inspection ID  76878895  SIC  ce Compliance  Inspection ID  75940031	NM Unit Semi Inspection State TX Unit	Description SAN JON PORT OF ENTRY  Type Trailer  Location Description  IH 40 SHAMROCK	1 Sev Total Severity 16 Sev	1 # of Violations	Shipper Name HICKORY FARMS  Descri 395.30B1:Driver fa accuracy o Shipper Name FIVE CROWNS	iption ailed to certify the of the infor Inspection Level 2 iption r tread depth less	No Out of S Post Accident No Out of S	No Service  Out of Service  Yes
Inspection Date  10/13/2022  BAS Hours-Of-Serior Inspection Date  06/13/2022  BAS	Inspection ID  76878895  SIC ce Compliance Inspection ID  75940031  SIC intenance	NM Unit Semi Inspection State TX Unit Semi	Description SAN JON PORT OF ENTRY  Type Trailer  Location Description IH 40 SHAMROCK Type	Total Severity  16  Sev	1 # of Violations 3 erity	Shipper Name HICKORY FARMS  Descr 395.30B1:Driver far accuracy of Shipper Name FIVE CROWNS Descr 393.75C:Tire -othe	Inspection Level  3 iption silled to certify the of the infor Inspection Level  2 iption or tread depth less 2 of inch t of drivers record	No Out of : N Post Accident No Out of : N	No Service  Out of Service  Yes Service



# 1-800-646-5152 info@CarrierSoftware.com

	ToC						
Inspection Date	Report Number	Report State	Plate Number	Plate State	Туре	Severity Weight	Time Weight
02/13/2025	5930000684	AR	ZP37110	CA	Truck Tractor		3
01/30/2025	7310000287	AR	YP20346	CA	Truck Tractor		3
3AKJHHDR9MSMG46 A FALSE REPORT IN	678 - Power Unit - OOS CONNECTION WITH	Hours-Of-Service Viola A DUTY STATUS. EXF	ation: 395.8EHOSPDHO PLAIN:	OS (PROPERTY) - NO	DRIVER MAY MAKE	7	
11/17/2024	UHB0000127	CA	YP40411	CA	Truck Tractor		3
3AKJHHDR2LSLB484 speed limit	l6 - Power Unit - Unsafe	Driving Violation: 392	.2SLLS3State/Local La	ws - Speeding 11-14 m	niles per hour over the	7	
08/10/2024	6519000063	AZ	YP20346	CA	Truck Tractor		3
3AKJHHDR9MSMG46	678 - Power Unit - Hour	s-Of-Service Violation:	395.8AFailing to require	e driver to make a reco	ord of duty status	5	
	678 - Power Unit - Unsa regulations of the juriso				in accordance with the	0	
08/06/2024	LANK002649	LA	YP40411	CA	Truck Tractor		3
3AKJHHDR2LSLB484	6 - Power Unit - Vehicle	e Maintenance Violation	n: 396.17COperating a	CMV without proof of a	periodic inspection	4	
03/25/2024	5084O2DRNR	NM	YP20317	CA	Truck Tractor		2
01/20/2024	UD64003143	CA	YP20317	CA	Truck Tractor		1
3AKJHHDR0KSKF590	08 - Power Unit - Vehicl	e Maintenance Violatio	n: 393.9Inoperative req	uired lamps		2	
12/28/2023	593C003448	AR	YP20346	CA	Truck Tractor		1
12/14/2023	UEQG002275	CA	YP20317	CA	Straight Truck		1
11/15/2023	UEFG004141	CA	YP20317	CA	Truck Tractor		1
3AKJHHDR0KSKF590	08 - Power Unit - Unsaf	e Driving Violation: 392	.2TImproper turns			5	
3AKJHHDR0KSKF590	08 - Power Unit - Vehicl	e Maintenance Violatio	n: 393.9Inoperative req	uired lamps		2	
11/14/2023	UBFW001615	CA	YP40411	CA	Truck Tractor		1
11/05/2023	1307003840	GA	YP20317	CA	Truck Tractor		1
3AKJHHDR0KSKF590	08 - Power Unit - Hours	-Of-Service Violation: 3	95.24C2IIDriver failed	o manually add the tra	iler number	1	
3AKJHHDR0KSKF590	08 - Power Unit - Hours	-Of-Service Violation: 3	95.24C2IIIDriver failed	to manually add shippi	ng document number	1	
3AKJHHDR0KSKF590 carrying vehicle) - Nor	08 - Power Unit - OOS I	Hours-Of-Service Viola	tion: 395.3A2PROPND	riving beyond 14 hour o	duty period (Property	1	
3AKJHHDR0KSKF590 period. (Property Carry	08 - Power Unit - OOS I	Hours-Of-Service Viola	tion: 395.3A3PROPDriv	ring beyond 11 hour dri	iving limit in a 14 hour	7	
period. (Property Carry	08 - Power Unit - OOS I				iving limit in a 14 hour	7	
period. (Property Carry	08 - Power Unit - OOS I ying Vehicle)				iving limit in a 14 hour  Truck Tractor		1
period. (Property Carry 3AKJHHDR0KSKF590	08 - Power Unit - OOS I ying Vehicle) 08 - Power Unit - Unsaf	e Driving Violation: 392	2LVLane Restriction v	olation			1 1
period. (Property Carry 3AKJHHDR0KSKF590 07/29/2023	08 - Power Unit - OOS I ying Vehicle) 08 - Power Unit - Unsaf LAFW004656	e Driving Violation: 392 LA	.2LVLane Restriction v	olation CA	Truck Tractor		•
period. (Property Carry 3AKJHHDR0KSKF590 07/29/2023 07/24/2023 05/23/2023	08 - Power Unit - OOS I ying Vehicle) 08 - Power Unit - Unsaf LAFW004656 UDGY002505 UFJ3001719 08 - Power Unit - Hours	e Driving Violation: 392 LA CA CA	.2LVLane Restriction v YP20317 YP40411 YP20317	olation CA CA CA	Truck Tractor Truck Tractor Truck Tractor		1
period. (Property Carry 3AKJHHDROKSKF590 07/29/2023 07/24/2023 05/23/2023 3AKJHHDROKSKF590	08 - Power Unit - OOS I ying Vehicle) 08 - Power Unit - Unsaf LAFW004656 UDGY002505 UFJ3001719 08 - Power Unit - Hours	e Driving Violation: 392 LA CA CA	.2LVLane Restriction v YP20317 YP40411 YP20317	olation CA CA CA	Truck Tractor Truck Tractor Truck Tractor	3	1
period. (Property Carr 3AKJHHDR0KSKF590 07/29/2023 07/24/2023 05/23/2023 3AKJHHDR0KSKF590 category or exempt sta 04/23/2023	08 - Power Unit - OOS I ying Vehicle) 08 - Power Unit - Unsaf LAFW004656 UDGY002505 UFJ3001719 08 - Power Unit - Hours atus	e Driving Violation: 392  LA  CA  CA  CA  -Of-Service Violation: 3	.2LVLane Restriction v YP20317 YP40411 YP20317 95.28Driver failed to se	olation  CA  CA  CA  CA  CA  CA  CA  CA  CA  C	Truck Tractor Truck Tractor Truck Tractor ate a special driving Truck Tractor	3	1 1
period. (Property Carr 3AKJHHDROKSKF590 07/29/2023 07/24/2023 05/23/2023 3AKJHHDROKSKF590 category or exempt state 04/23/2023 3AKJHHDROKSKF590	08 - Power Unit - OOS I ying Vehicle) 08 - Power Unit - Unsaf LAFW004656 UDGY002505 UFJ3001719 08 - Power Unit - Hours atus 0Y2X002516	e Driving Violation: 392  LA  CA  CA  Of-Service Violation: 3	.2LVLane Restriction v YP20317 YP40411 YP20317 95.28Driver failed to se YP20317 iolation: 393.75A3Tire -	olation  CA  CA  CA  CA  elect/deselect or annota  CA  flat and/or audible air le	Truck Tractor Truck Tractor Truck Tractor ate a special driving Truck Tractor	1	1 1
period. (Property Carr 3AKJHHDROKSKF590 07/29/2023 07/24/2023 05/23/2023 3AKJHHDROKSKF590 category or exempt sta 04/23/2023 3AKJHHDROKSKF590 3AKJHHDROKSKF590	08 - Power Unit - OOS I ying Vehicle) 08 - Power Unit - Unsaf LAFW004656 UDGY002505 UFJ3001719 08 - Power Unit - Hours atus 0Y2X002516 08 - Power Unit - OOS	e Driving Violation: 392  LA  CA  CA  -Of-Service Violation: 3  AZ  /ehicle Maintenance Violation	.2LVLane Restriction v YP20317 YP40411 YP20317 95.28Driver failed to se YP20317 iolation: 393.75A3Tire -	olation  CA  CA  CA  CA  elect/deselect or annota  CA  flat and/or audible air le	Truck Tractor Truck Tractor Truck Tractor ate a special driving Truck Tractor eak 32 of inch	1 8	1 1
period. (Property Carr 3AKJHHDROKSKF590 07/29/2023 07/24/2023 05/23/2023 3AKJHHDROKSKF590 category or exempt sta 04/23/2023 3AKJHHDROKSKF590 3AKJHHDROKSKF590 3AKJHHDROKSKF590	08 - Power Unit - OOS I ying Vehicle) 08 - Power Unit - Unsaf LAFW004656 UDGY002505 UFJ3001719 08 - Power Unit - Hours atus 0Y2X002516 08 - Power Unit - OOS V 08 - Power Unit - Vehicl	e Driving Violation: 392  LA  CA  CA  -Of-Service Violation: 3  AZ  /ehicle Maintenance V e Maintenance Violatio e Maintenance Violatio	.2LVLane Restriction v YP20317 YP40411 YP20317 195.28Driver failed to se YP20317 iolation: 393.75A3Tire - n: 393.75CTire -other tr n: 393.78Windshield wi	olation  CA  CA  CA  CA  clect/deselect or annota  CA  flat and/or audible air leread depth less than 2/ pers inoperative/defect	Truck Tractor Truck Tractor Truck Tractor ate a special driving Truck Tractor eak 32 of inch	1 8 8	1 1
period. (Property Carr 3AKJHHDROKSKF590 07/29/2023 07/24/2023 05/23/2023 3AKJHHDROKSKF590 category or exempt sta 04/23/2023 3AKJHHDROKSKF590 3AKJHHDROKSKF590 3AKJHHDROKSKF590	08 - Power Unit - OOS I ying Vehicle) 08 - Power Unit - Unsaf LAFW004656 UDGY002505 UFJ3001719 08 - Power Unit - Hours atus 0Y2X002516 08 - Power Unit - OOS V 08 - Power Unit - Vehicl 08 - Power Unit - Vehicl	e Driving Violation: 392  LA  CA  CA  -Of-Service Violation: 3  AZ  /ehicle Maintenance V e Maintenance Violatio e Maintenance Violatio	.2LVLane Restriction v YP20317 YP40411 YP20317 195.28Driver failed to se YP20317 iolation: 393.75A3Tire - n: 393.75CTire -other tr n: 393.78Windshield wi	olation  CA  CA  CA  CA  clect/deselect or annota  CA  flat and/or audible air leread depth less than 2/ pers inoperative/defect	Truck Tractor Truck Tractor Truck Tractor ate a special driving Truck Tractor eak 32 of inch	3 1 8 8 1	1 1
period. (Property Carry 3AKJHHDR0KSKF590 07/29/2023 07/24/2023 05/23/2023 3AKJHHDR0KSKF590 category or exempt sta 04/23/2023 3AKJHHDR0KSKF590 3AKJHHDR0KSKF590 3AKJHHDR0KSKF590 3AKJHHDR0KSKF590 03/04/2023	08 - Power Unit - OOS I ying Vehicle) 08 - Power Unit - Unsaf	E Driving Violation: 392  LA CA CA -Of-Service Violation: 3  AZ Vehicle Maintenance V e Maintenance Violatio e Maintenance Violatio e Maintenance Violatio AZ	2LVLane Restriction v YP20317 YP40411 YP20317 195.28Driver failed to se YP20317 iolation: 393.75A3Tire - n: 393.75CTire -other tr n: 393.78Windshield wi n: 393.9TSInoperative YP20346	olation  CA  CA  CA  CA  Plect/deselect or annota  CA  flat and/or audible air le read depth less than 2/ pers inoperative/defect turn signal  CA	Truck Tractor Truck Tractor Truck Tractor ate a special driving Truck Tractor eak 32 of inch tive Truck Tractor	3 1 8 8 1	1 1
period. (Property Carry 3AKJHHDROKSKF590 07/29/2023 07/24/2023 05/23/2023 3AKJHHDROKSKF590 category or exempt sta 04/23/2023 3AKJHHDROKSKF590 3AKJHHDROKSKF590 3AKJHHDROKSKF590 3AKJHHDROKSKF590 03/04/2023 3AKJHHDROKSKF590	08 - Power Unit - OOS I ying Vehicle) 08 - Power Unit - Unsaf LAFW004656 UDGY002505 UFJ3001719 08 - Power Unit - Hours atus 0Y2X002516 08 - Power Unit - OOS V 08 - Power Unit - Vehicl 08 - Power Unit - Vehicl 08 - Power Unit - Vehicl 09 - Power Unit - Vehicl	E Driving Violation: 392  LA CA CA -Of-Service Violation: 3  AZ Vehicle Maintenance Violatio e Maintenance Violatio e Maintenance Violatio a MZ S-Of-Service Violation:	2LVLane Restriction v YP20317 YP40411 YP20317 195.28Driver failed to se YP20317 iolation: 393.75A3Tire - n: 393.75CTire -other to n: 393.78Windshield wi n: 393.9TSInoperative YP20346 395.24C2IIDriver failed	olation  CA  CA  CA  CA  CA  Clect/deselect or annota  CA  flat and/or audible air leread depth less than 2/ pers inoperative/defect turn signal  CA  to manually add the tr	Truck Tractor Truck Tractor Truck Tractor ate a special driving Truck Tractor eak 32 of inch tive Truck Tractor ailer number	3 1 8 8 1 6	1 1
period. (Property Carry 3AKJHHDROKSKF590 07/29/2023 07/24/2023 05/23/2023 3AKJHHDROKSKF590 category or exempt sta 04/23/2023 3AKJHHDROKSKF590 3AKJHHDROKSKF590 3AKJHHDROKSKF590 3AKJHHDROKSKF590 3AKJHHDROKSKF590 3AKJHHDROKSKF590 3AKJHHDROKSKF590 3AKJHHDROKSKF590 3AKJHHDROKSKF590	08 - Power Unit - OOS I ying Vehicle) 08 - Power Unit - Unsaf LAFW004656 UDGY002505 UFJ3001719 08 - Power Unit - Hours atus 0Y2X002516 08 - Power Unit - Vehicl 08 - Power Unit - Vehicl 08 - Power Unit - Vehicl 0407000049 678 - Power Unit - Hour 678 - Power Unit - Hour 678 - Power Unit - Hour 678 - Power Unit - State	E Driving Violation: 392  LA CA CA CA -Of-Service Violation: 3  AZ Vehicle Maintenance Violatio E Maintenance Violatio Maintenance Violatio E Maintenance Violatio E Maintenance Violatio E Maintenance Violatio S-Of-Service Violation: S-Of-Service Violation:	2LVLane Restriction v YP20317 YP40411 YP20317 95.28Driver failed to se YP20317 iolation: 393.75A3Tire - n: 393.75CTire -other tr n: 393.78Windshield wi n: 393.9TSInoperative YP20346 395.24C2IIDriver failed	olation  CA  CA  CA  CA  CA  CA  CHECT/deselect or annotation and the companies of the comp	Truck Tractor Truck Tractor Truck Tractor ate a special driving Truck Tractor eak 32 of inch tive Truck Tractor ailer number bing document number	3 1 8 8 8 1 6	1 1
period. (Property Carry 3AKJHHDROKSKF590 07/29/2023 07/24/2023 05/23/2023 3AKJHHDROKSKF590 category or exempt sta 04/23/2023 3AKJHHDROKSKF590 3AKJHHDROKSKF590 3AKJHHDROKSKF590 3AKJHHDROKSKF590 3AKJHHDROKSKF590 3AKJHHDROKSKF590 3AKJHHDROKSKF590 3AKJHHDROKSKF590 3AKJHHDROKSKF590	08 - Power Unit - OOS I ying Vehicle) 08 - Power Unit - Unsaf LAFW004656 UDGY002505 UFJ3001719 08 - Power Unit - Hours atus 0Y2X002516 08 - Power Unit - Vehicl 08 - Power Unit - Vehicl 08 - Power Unit - Vehicl 0407000049 678 - Power Unit - Hour 678 - Power Unit - Hour 678 - Power Unit - Hour 678 - Power Unit - State	E Driving Violation: 392  LA CA CA CA -Of-Service Violation: 3  AZ Vehicle Maintenance Violatio E Maintenance Violatio Maintenance Violatio E Maintenance Violatio E Maintenance Violatio E Maintenance Violatio S-Of-Service Violation: S-Of-Service Violation:	2LVLane Restriction v YP20317 YP40411 YP20317 95.28Driver failed to se YP20317 iolation: 393.75A3Tire - n: 393.75CTire -other tr n: 393.78Windshield wi n: 393.9TSInoperative YP20346 395.24C2IIDriver failed	olation  CA  CA  CA  CA  CA  CA  CHECT/deselect or annotation and the companies of the comp	Truck Tractor Truck Tractor Truck Tractor ate a special driving Truck Tractor eak 32 of inch tive Truck Tractor ailer number bing document number	3 1 8 8 8 1 6	1 1
period. (Property Carry 3AKJHHDROKSKF590 07/29/2023 07/24/2023 05/23/2023 3AKJHHDROKSKF590 category or exempt sta 04/23/2023 3AKJHHDROKSKF590 3AKJHHDROKSKF590 3AKJHHDROKSKF590 3AKJHHDROKSKF590 3AKJHHDROKSKF590 3AKJHHDROKSKF590 3AKJHHDROKSKF590 03/04/2023 3AKJHHDR9MSMG40 3AKJHHDR9MSMG40 3AKJHHDR9MSMG40 3AKJHHDR9MSMG40 3AKJHHDR9MSMG40 02/04/2023	08 - Power Unit - OOS I ying Vehicle) 08 - Power Unit - Unsaf LAFW004656 UDGY002505 UFJ3001719 08 - Power Unit - Hours atus 0Y2X002516 08 - Power Unit - Vehicl 08 - Power Unit - Vehicl 08 - Power Unit - Vehicl 0407000049 678 - Power Unit - Hour 678 - Power Unit - Hour 678 - Power Unit - State Operation	E Driving Violation: 392  LA CA CA CA -Of-Service Violation: 3  AZ Vehicle Maintenance V e Maintenance Violatio e Maintenance Violatio e Maintenance Violatio a AZ s-Of-Service Violation: s-Of-Service Violation: //Local Laws Violation:	.2LVLane Restriction v YP20317 YP40411 YP20317 95.28Driver failed to se YP20317 iolation: 393.75A3Tire - n: 393.75CTire -other tr n: 393.78Windshield wi n: 393.9TSInoperative YP20346 395.24C2IIDriver failed 395.24C2IIIDriver failed 390.17Operating A Cm	olation  CA  CA  CA  CA  CA  Clect/deselect or annota  CA  flat and/or audible air leread depth less than 2/ pers inoperative/defect turn signal  CA  to manually add the tract of the manually add shipp v While Using Additional	Truck Tractor Truck Tractor Truck Tractor ate a special driving Truck Tractor eak 32 of inch tive Truck Tractor ailer number oing document number al Equipment	3 1 8 8 8 1 6	1 1
period. (Property Carry 3AKJHHDROKSKF590 07/29/2023 07/24/2023 05/23/2023 3AKJHHDROKSKF590 category or exempt sta 04/23/2023 3AKJHHDROKSKF590 3AKJHHDROKSKF590 3AKJHHDROKSKF590 3AKJHHDROKSKF590 3AKJHHDROKSKF590 3AKJHHDROKSKF590 3AKJHHDROKSKF590 3AKJHHDROKSKF590 03/04/2023 3AKJHHDR9MSMG40 3AKJHHDR9MSMG40 3AKJHHDR9MSMG40 3AKJHHDR9MSMG40 02/04/2023	08 - Power Unit - OOS I ying Vehicle) 08 - Power Unit - Unsaf LAFW004656 UDGY002505 UFJ3001719 08 - Power Unit - Hours atus 0Y2X002516 08 - Power Unit - Vehicl 08 - Power Unit - Vehicl 08 - Power Unit - Vehicl 0407000049 678 - Power Unit - Hour 678 - Power Unit - Hour 678 - Power Unit - State Operation W106000305	E Driving Violation: 392  LA CA CA CA -Of-Service Violation: 3  AZ Vehicle Maintenance V e Maintenance Violatio e Maintenance Violatio e Maintenance Violatio a AZ s-Of-Service Violation: s-Of-Service Violation: //Local Laws Violation:	.2LVLane Restriction v YP20317 YP40411 YP20317 95.28Driver failed to se YP20317 iolation: 393.75A3Tire - n: 393.75CTire -other tr n: 393.78Windshield wi n: 393.9TSInoperative YP20346 395.24C2IIDriver failed 395.24C2IIIDriver failed 390.17Operating A Cm	olation  CA  CA  CA  CA  CA  Clect/deselect or annota  CA  flat and/or audible air leread depth less than 2/ pers inoperative/defect turn signal  CA  to manually add the tract of the manually add shipp v While Using Additional	Truck Tractor Truck Tractor Truck Tractor ate a special driving Truck Tractor eak 32 of inch tive Truck Tractor ailer number oing document number al Equipment	3 1 8 8 1 6	1 1