

# **Table of Contents**

1. Overview	2. BASIC Scores History
3. BASIC Measures	4. KPI: BASIC Measures by Cargo Group
5. Estimated ISS Score	6. Investigation Results
7. Penalties History	8. Acute Critical Violations
9. Red Flag Violation Details	10. DOT Registration Information
11. DOT MCS-150 History	12. Crash Summary
13. Inspection Summary	14. KPI: Inspection Viol OOS Rates by Cargo Group
15. FHWA Registration Information	16. FHWA Insurance Information
17. FHWA Authorities	18. Severe Violations
19. Violation Report	20. Violation Summary
21. Violation Enforcement Chronology	22. Inspection Violations & OOS Counts
23. Radius Of Operation	24. Inspection & Crash Locations
25. Cargo Hot Spots	26. Inspection Violations & OOS Chronology
27. Percent of Insp & Crash by State	28. VIN Insp Summary by State
29. Violations By Unit Type	30. Equipment Ownership
31. Equipment Details	32. Vehicle Age
33. States of Power Unit Registrations	34. Equipment Acquisitions
35. Driver Details	36. Shared VIN Summary
37. Shipper Table	38. Safety Summary
39. Safety Details	40. Crash Detail Color Coded
41. Inspections with Shared Equipment	42. Inspection Tabular Details
43. Inspection Summary By Month	44. VIN Inspection Violation Details
45. Inspection History	



Business Address Contact Info FHWA Address Mailing Address

6280 W ACACIA AVE (559)-666-0770 6280 W ACACIA AVE 6280 W ACACIA AVE

FRESNO, CA FRESNO, CA,93723 FRESNO, CA

93723 SAHBSINGH723@GMAIL.COM **Phone:**(559)-666-0770 93723

#### Overview ToC

**Operating Status:** SAFER is being slow or unavailable

One other company viewed this DOT in the past two months

Crash/PU ratio: 0.0%
Clean Inspection ratio: 33.33%

### Estimated BASIC Scores (as of 10/25/2024)

	Unsafe Driving	Hours of Service				HM Compliance	Crash
Relative Scores	0% 👁	0% ⊕	0% ⊕	0% ○	0% 🕣	0% ○	0% ○
Alert Status	No	No	No	No	No	No	No

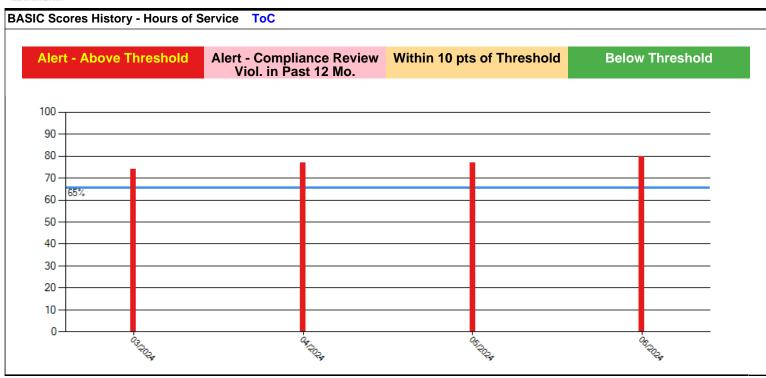


Estimated Inspection Selection System (ISS) Score: 3

Category: Pass

#### BASIC Scores History - Unsafe Driving ToC

There are no Scores for this BASIC



### BASIC Scores History - Driver Fitness ToC

There are no Scores for this BASIC

#### BASIC Scores History - Controlled Substance ToC

There are no Scores for this BASIC

## BASIC Scores History - Vehicle Maintenance ToC

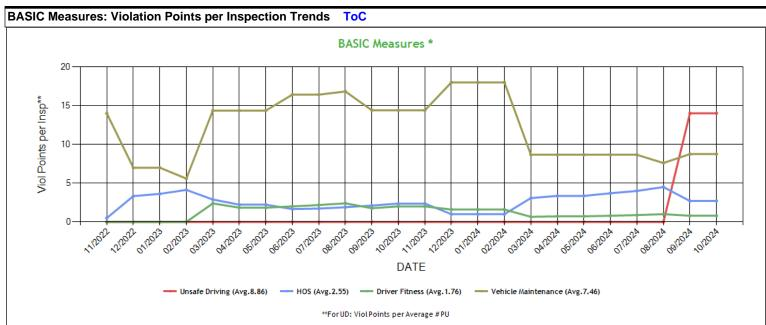
There are no Scores for this BASIC

## BASIC Scores History - Crash ToC

There are no Scores for this BASIC

## BASIC Scores History - Hazmat ToC

There are no Scores for this BASIC



<sup>\*</sup> BASIC Measures are the absolute SMS scores that are compared within each Safety Event Group to determine the BASIC Score percentiles. Averages based on fleets with 1-5 power units.

0.00

Ν

0



08/2021

0.00

Ν

BASIC	Measures	s * - Tabl	e ToC												
	Driving, HOS			iver Fitness.	CS-Controlle	ed Substance	s. VM-Vehicl	e Maintenan	ce						
Date	UD Measure	UD AC	UD with Viol	HOS Measure	HOS AC	HOS with Viol	DF Measure	DF AC	DF with Viol	CS Measure	CS AC	CS with Viol	VM Measure	VM AC	VM with Viol
10/2024	14.01	N	1	2.70	N	2	0.80	N	1	0.00	N	0	8.75	N	2
09/2024	14.01	N	1	2.70	N	2	0.80	N	1	0.00	N	0	8.75	N	2
08/2024	0.00	N	0	4.50	N	2	1.00	N	1	0.00	N	0	7.60	N	2
07/2024	0.00	N	0	4.00	N	2	0.88	N	1	0.00	N	0	8.66	N	3
06/2024	0.00	N	0	3.70	N	3	0.80	N	1	0.00	N	0	8.66	N	3
05/2024	0.00	N	0	3.36	N	3	0.72	Ν	1	0.00	Ν	0	8.66	Ν	3
04/2024	0.00	N	0	3.36	N	3	0.72	Ν	1	0.00	Ν	0	8.66	Ν	3
03/2024	0.00	N	0	3.08	N	3	0.66	N	1	0.00	N	0	8.66	N	3
02/2024	0.00	N	0	1.00	N	2	1.60	Ν	1	0.00	Ν	0	18.00	Ν	2
01/2024	0.00	N	0	1.00	N	2	1.60	N	1	0.00	N	0	18.00	N	2
12/2023	0.00	N	0	1.00	N	2	1.60	Ν	1	0.00	Ν	0	18.00	N	2
11/2023	0.00	N	0	2.37	N	2	2.00	N	1	0.00	Ν	0	14.40	N	2
10/2023	0.00	N	0	2.37	N	2	2.00	N	1	0.00	Ν	0	14.40	N	2
09/2023	0.00	N	0	2.11	N	2	1.77	N	1	0.00	Ν	0	14.40	N	2
08/2023	0.00	N	0	1.90	N	2	2.40	N	1	0.00	N	0	16.83	N	2
07/2023	0.00	N	0	1.72	N	2	2.18	Ν	1	0.00	Ν	0	16.42	Ν	2
06/2023	0.00	N	0	1.66	N	2	2.00	N	1	0.00	Ν	0	16.42	N	2
05/2023	0.00	N	0	2.23	N	2	1.84	N	1	0.00	N	0	14.36	N	2
04/2023	0.00	N	0	2.23	N	2	1.84	Ν	1	0.00	Ν	0	14.36	Ν	2
03/2023	0.00	N	0	2.89	N	2	2.39	N	1	0.00	N	0	14.36	N	2
02/2023	0.00	N	0	4.13	N	2	0.00	N	0	0.00	N	0	5.59	N	1
01/2023	0.00	N	0	3.62	N	2	0.00	N	0	0.00	N	0	7.00	N	1
12/2022	0.00	N	0	3.33	N	2	0.00	N	0	0.00	Ν	0	7.00	N	1
11/2022	0.00	N	0	0.50	N	1	0.00	Ν	0	0.00	Ν	0	14.00	Ν	1
10/2022	0.00	N	0	0.50	N	1	0.00	N	0	0.00	Ν	0	14.00	N	1
09/2022	0.00	N	0	0.50	N	1	0.00	N	0	0.00	Ν	0	14.00	N	1
08/2022	0.00	N	0	0.50	N	1	0.00	N	0	0.00	N	0	14.00	N	1
07/2022	0.00	N	0	1.00	N	1	0.00	N	0	0.00	N	0	0.00	N	0
06/2022	0.00	N	0	0.00	N	0	0.00	N	0	0.00	N	0	0.00	N	0
05/2022	0.00	N	0	0.00	N	0	0.00	N	0	0.00	N	0	0.00	N	0
04/2022	0.00	N	0	0.00	N	0	0.00	N	0	0.00	N	0	0.00	N	0
03/2022	0.00	N	0	0.00	N	0	0.00	N	0	0.00	N	0	0.00	N	0
02/2022	0.00	N	0	0.00	N	0	0.00	N	0	0.00	N	0	0.00	N	0
01/2022	0.00	N	0	0.00	N	0	0.00	N	0	0.00	N	0	0.00	N	0
12/2021	0.00	N	0	0.00	N	0	0.00	N	0	0.00	N	0	0.00	N	0
11/2021	0.00	N	0	0.00	N	0	0.00	N	0	0.00	N	0	0.00	N	0
10/2021	0.00	N	0	0.00	N	0	0.00	N	0	0.00	N	0	0.00	N	0
09/2021	0.00	N	0	0.00	N	0	0.00	N	0	0.00	N	0	0.00	N	0

<sup>0</sup> \* BASIC Measures are the absolute SMS scores that are compared within each Safety Event Group to determine the BASIC Score percentiles.

Ν

KPI: BASIC Measures	KPI: BASIC Measures by Fleet Size and Cargo Group ToC													
Fleet Size: 1-5 PUs														
Unsafe Driving Hours of Service Driver Fitness Controlled Vehicle HM Compliance Crash Substance Maintenance														
Cargo Group (Companies)	Avg.	Comp. to Avg.	Avg.	Comp. to Avg.	Avg.	Comp. to Avg.	Avg.	Comp. to Avg.	Avg.	Comp. to Avg.	Avg.	Comp. to Avg.	Avg.	Comp. to Avg.
General Freight (489020)	0.79	Worse	0.24	Worse	0.20	Worse	0.02	Better	1.90	Worse	0.01	Better	0.06	Better
KING SARTAJ TRANS INC 14.01 2.70 0.80 0.00 8.75 0.00 0.00														

0.00

Ν

0

0.00

Ν

Estimated ISS Score: 3 Pass **ToC About the Inspection Selection System** 

0

0.00



Date	Estimated ISS Score	Recommendation	Algorithm
10/25/2024	3	Pass	Safety Algorithm
09/27/2024	4	Pass	Safety Algorithm
08/30/2024	5	Pass	Safety Algorithm
07/26/2024	5	Pass	Safety Algorithm
06/28/2024	77	Inspect	Safety Algorithm
05/31/2024	76	Inspect	Safety Algorithm
04/26/2024	76	Inspect	Safety Algorithm
03/29/2024	76	Inspect	Safety Algorithm
02/23/2024	4	Pass	Safety Algorithm
01/26/2024	3	Pass	Safety Algorithm
12/29/2023	4	Pass	Safety Algorithm
11/24/2023	5	Pass	Safety Algorithm
10/27/2023	5	Pass	Safety Algorithm
09/29/2023	4	Pass	Safety Algorithm
08/25/2023	5	Pass	Safety Algorithm
07/28/2023	5	Pass	Safety Algorithm
06/30/2023	5	Pass	Safety Algorithm
05/26/2023	5	Pass	Safety Algorithm
04/28/2023	5	Pass	Safety Algorithm
03/31/2023	3	Pass	Safety Algorithm
02/24/2023	4	Pass	Safety Algorithm
01/27/2023	4	Pass	Safety Algorithm
12/30/2022	4	Pass	Safety Algorithm
11/25/2022	74	Optional Inspect	Insufficient Data Algorithi
10/28/2022	74	Optional Inspect	Insufficient Data Algorithi
09/30/2022	74	Optional Inspect	Insufficient Data Algorithi
08/26/2022	74	Optional Inspect	Insufficient Data Algorithm
07/29/2022	66	Optional Inspect	Insufficient Data Algorithi
06/24/2022	63	Optional Inspect	Insufficient Data Algorithi
05/27/2022	63	Optional Inspect	Insufficient Data Algorithi
04/29/2022	63	Optional Inspect	Insufficient Data Algorithi
03/25/2022	63	Optional Inspect	Insufficient Data Algorithi
02/25/2022	63	Optional Inspect	Insufficient Data Algorithi
01/28/2022	63	Optional Inspect	Insufficient Data Algorith
12/31/2021	63	Optional Inspect	Insufficient Data Algorith
11/26/2021	63	Optional Inspect	Insufficient Data Algorithi
10/29/2021	63	Optional Inspect	Insufficient Data Algorith
09/24/2021	63	Optional Inspect	Insufficient Data Algorithm

Investigation Results ToC

No Investigations reported on FMCSA website

Penalties History ToC

There is a problem with the Penalties data on FMCSA website.

Acute Critical Violations (Based on Investigations as per CSA Methodology Appendix A) ToC

No Data



Red Flag Vio	lation [	Details ToC										
Date	Date State VIN BASIC Viol. Code Description Severity											
03/04/2023	CA	3AKJHHDR3JSKA5096	Driver Fitness	383.23A2	Operating a CMV without a CDL	8						

<sup>\*</sup>Table generated using two years of inspection data

DOT Registration Info	rmation: The following	information on this sp	pecific DOT # is from the	ne Federal DOT (as o	f 8/13/2021) ToC				
DOT Registration: 08/13/20	21 Total Power Uni	ts: 1 Total T	rucks: 1 To	otal Trailers: 1 To	tal Passenger Vehicles: 0				
Status	Entity Type	Organization Type	Nation	Total Cars	Drivers / CDL Drivers				
A	С	-	US	0	1* / 1				
MCS-150 Date	Op Codes	Shipper Op Codes	Shipper HazMat Op Codes	Latest Review Type	Latest Review Document Number(Date)				
01/12/2023*	А				- (01/01/1900)				
MCS-150 Mileage (Year)	Record Update Date	Transports Hazmats	DOT Census Date	Recordable Accident Rate	Preventable Accident Rate				
89394 (2022)*	01/12/2023*	N	08/13/2021	0%	0%				
MCS-151 Mileage	Safety Rating (Date)	SEA Accident	SEA Driver	SEA Vehicle	SEA Management				
108000	(01/01/1900)*	0%	0%	0%	0%				
Classificat	ion Codes	Cargo Carried (per MCS-150)							
Authorized	d-For-Hire		General Freight						

<sup>\*</sup> SAFER is being slow or unavailable, data is from historical database.

DOT MCS-15	O History To	oC	(as of 0	2/09/20	23 DOT c	ensus)			
Census Date	MCS-150 Date	MCS-150 Mileage	VMT Year	Power Units	Drivers	Trailers	Company Rep1	Company Rep2	Email
2/9/2023	1/12/2023	89394	2022	1	1	1	SAHB SINGH		SAHBSINGH723@GMAIL.COM
10/10/2022	9/30/2022	1	2021	1	1	0	SAHB SINGH		SAHBSINGH723@GMAIL.COM
3/9/2022	2/15/2022	0		1	1	0	SAHB SINGH		SAHBSINGH723@GMAIL.COM
9/9/2021	8/13/2021	0		1	1	0	SAHB SINGH		SAHBSINGH723@GMAIL.COM

Crash Summary Chart ToCcrashes Summary - Chart (based on all available crash data)

No Data

Crashes Summary - Table	(ba	sed on all a	available cr	ash data)	ToC					
	TOTAL	Last 6 months	7-12 months	13-18 months	19-24 months	25-30 months	30-36 months	37-41 months	42-48 months	Over 49 months
Total Reportable	0	0	0	0	0	0	0	0	0	0
Fatalities	0	0	0	0	0	0	0	0	0	0
Injuries	0	0	0	0	0	0	0	0	0	0
Tow Away	0	0	0	0	0	0	0	0	0	0
With Citations	0	0	0	0	0	0	0	0	0	0
Federal Recordable	0	0	0	0	0	0	0	0	0	0
Preventable	0	0	0	0	0	0	0	0	0	0
Crash per Pwr Unit	-	0.0%	0.0%	0.0%	0.0%	0.0%	0.0%	0.0%	0.0%	-



Inspection Summary ToC

The following inspection information is based on results for 24 months prior to: 10/25/2024. Please note that the total inspections number is not necessarily the total of the vehicle, driver and hazmat inspections, as one inspection may have included any combination of the below inspections.

venicie, driver an	d nazmat inspections, as one inspection m	ay have included any combination of the be	elow inspections.
Overall	Vehicle	Driver	Hazmat
(Please note that the total inspections number is not necessarily the total of the vehicle, driverand hazmat inspections, as one inspection may have included any combination of the below inspections)  Total Inspections: 6 Total Out of Service: 3  Out of Service: 50% National Average: 20.91% Difference: 29.09%	Total Inspections: 3 Total Out of Service: 1 Out of Service: 33.33% National Average: 24.66% Difference: 8.67%	Total Inspections: 6 Total Out of Service: 2 Out of Service: 33.33% National Average: 6.73% Difference: 26.6%	Total Inspections: 0 Total Out of Service: 0 Out of Service: 0.00% National Average: 3.12% Difference: -3.12%

KPI: Inspection Viol OOS Rates by Cargo Group ToC											
OVERALL VEHICLE DRIVER HAZMAT											
Cargo Group	Average	Compared to Average									
General Freight	28.79%	Worse	24.89%	Worse	12.73%	Worse	0.23%	Better			
KING SARTAJ TRANS INC 50.00% 33.33% 33.33% 0.00%											

FHWA Registr	FHWA Registration Information: The following data on this Motor Carrier is from the Federal Hwy Administration (as of 5/15/2024)												
Docket Number	DOT Number	Company Name	DBA Name	Address	City	State	Country	ZIP Code					
MC1294774	3700757	KING SARTAJ TRANS INC		6280 W ACACIA AVE	FRESNO	CA	US	93723					
Phone Number	Fax Number	Mail Address	Mail City	Mail State	Mail Contry	Mail ZIP Code	Mail Phone Number	Mail Fax Number					
(559)-666-0770													
Date of Last Change	Freight	Passenger	Household Goods	Active Authority	Pending Authority	Revocation Pending Authority							
5/15/2024	Υ	N	N	/ Common /	/	/							

Insurance Required (as of 05/15	Insurance Required (as of 05/15/2024) ToC												
Docket Number	Insurance Type	Insurance Required	Insurance on File										
MC1294774	BIPD	\$750k	\$750k										
MC1294774	Cargo	No	No										
MC1294774	Bond	No	No										

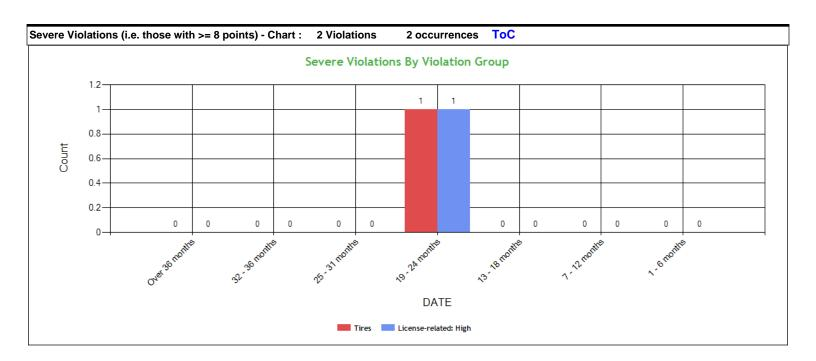
Active / Pe	nding Ir	surance	(as of 05/15/2024)							
Docket Number	Form	Туре	Insurance Carrier	Policy/Suret y	Coverage From	Coverage To	Required	On File	Effective Date	Cancel Date
MC1294774	91X	BIPD/Prim ary	CLEAR BLUE INSURANCE COMPANY	BE01330007 94-00	\$0k	\$750k	\$750k	\$750k	02/10/2024	-



Insurance Hi	story	(as of 05/15	5/2024)					
Docket Number	Form	Туре	Insurance Carrier	Policy/Surety	Coverage From	Coverage To	Effective Date From	Effective Date To
MC1294774	91X	BIPD/Primar y	CLEAR BLUE INSURANCE COMPANY	BE0133000794 -00	\$0k	\$750k	02/10/2024	05/29/2024 Cancelled
MC1294774	91X	BIPD/Primar y	CLEAR BLUE INSURANCE COMPANY	BE0133000794 -00	\$0k	\$750k	02/10/2024	02/10/2024 Replaced
MC1294774	91X	BIPD/Primar y	CLEAR BLUE INSURANCE COMPANY	BE0333000044 -00	\$0k	\$750k	02/10/2023	02/10/2024 Cancelled
MC1294774	91X	BIPD/Primar y	KNIGHT SPECIALTY INSURANCE COMPANY	KSCW2974738 -00	\$0k	\$1000k	02/10/2022	02/27/2023 NC
MC1294774	91X	BIPD/Primar y	KNIGHT SPECIALTY INSURANCE COMPANY	KSCW2974738 -00	\$0k	\$1000k	02/10/2022	02/10/2023 Replaced

FHWA Authoritie	FHWA Authorities (as of 05/15/2024) ToC												
Docket#	L&I Name	Active Authority	Inactive Authority	Pending Authority	Revocation Pending Authority	Freight	Passenger	Household Goods					
MC1294774	KING SARTAJ TRANS INC	Common /				Yes	No	No					

ority History (as of 05	/15/2024)			
Docket Number	Sub	Auth Type	Original Action	Disposition
MC1294774		COMMON	INVOLUNTARY REVOCATION 5/2/2024 12:00:00 AM	DISCONTINUED REVOCATION 5/15/2024 12:00:00 AM
MC1294774		COMMON	INVOLUNTARY REVOCATION 1/16/2024 12:00:00 AM	DISCONTINUED REVOCATION 2/13/2024 12:00:00 AM
MC1294774		COMMON	INVOLUNTARY REVOCATION 1/23/2023 12:00:00 AM	DISCONTINUED REVOCATION 2/13/2023 12:00:00 AM
MC1294774		COMMON	GRANTED 3/17/2022 12:00:00 AM	



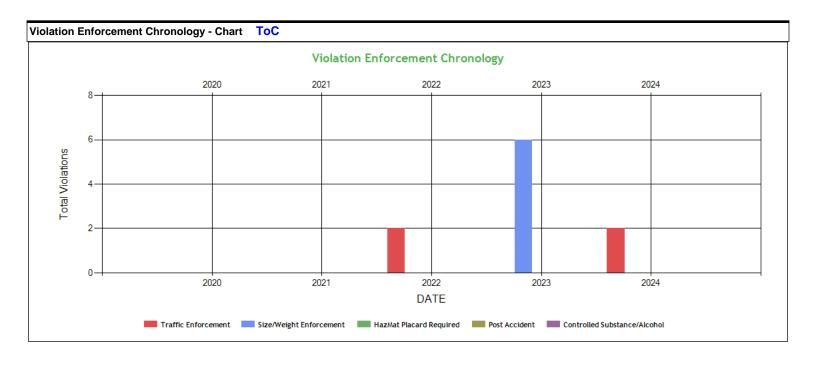


Severe Violation	ons (i.e. those with >= 8 points) - Table: 2 Violations	2 occı	irrences	ToC							
Code	Description	Category	BASIC Weight	Total count	Last 6 month s	7-12 month s	13-18 month s	19-24 month s	25-31 month s	32-36 month s	Over 36 month s
393.75A3	Tire -flat and/or audible air leak	Tires	8	1	0	0	0	1	0	0	0
383.23A2	Operating a CMV without a CDL	License- related: High	8	1	0	0	0	1	0	0	0

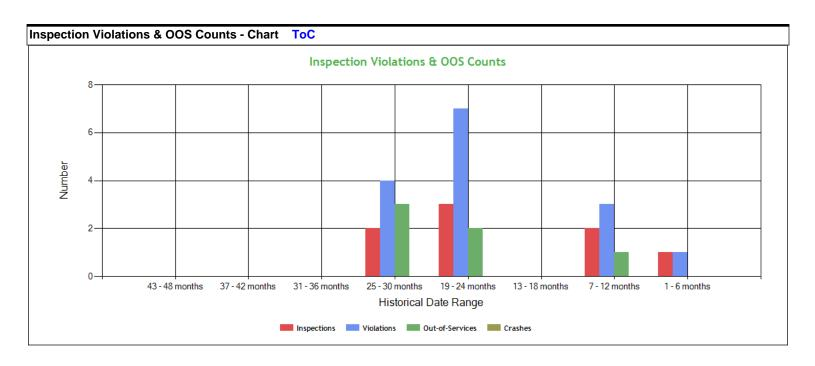
Inspection Date	Inspection State	BASIC	Violation Description	oos	VIN	Severity Points
09/11/2024	OK	Unsafe Driving	392.2 - Operating a commercial motor vehicle not in accordance with the laws, ordinances, and regulations of the jurisdiction in which it is being operated - Unsafe Driving	No	3AKJHHDV8LSMC3213	0
03/02/2024	KS	Vehicle Maintenance	393.9 - Inoperative required lamps	No	1GRAA0624KW100733	2
03/02/2024	KS	Vehicle Maintenance	393.60C - Damaged or discolored windshield	No	3AKJHHDR3JSKA5096	1
03/02/2024	KS	Hours-Of- Service	395.8E - False report of drivers record of duty status	Yes	3AKJHHDR3JSKA5096	7
03/04/2023	CA	Vehicle Maintenance	396.5B - Oil and/or grease leak	No	3AKJHHDR3JSKA5096	3
03/04/2023	CA	Vehicle Maintenance	393.24C - Improper headlamp mounting	No	3AKJHHDR3JSKA5096	6
03/04/2023	03/04/2023 CA Vehic Mainter		393.45B2 - Failing to secure brake hose/tubing against mechanical damage	No	3AKJHHDR3JSKA5096	4
03/04/2023	CA	Driver Fitness	383.23A2 - Operating a CMV without a CDL	No	3AKJHHDR3JSKA5096	8
03/04/2023	CA	Vehicle Maintenance	393.75A3 - Tire -flat and/or audible air leak	Yes	3AKJHHDR3JSKA5096	8
03/04/2023	CA	Vehicle Maintenance	393.9TS - Inoperative turn signal	No	3AKJHHDR3JSKA5096	6
12/13/2022	AZ	Hours-Of- Service	395.8E - False report of drivers record of duty status	Yes	3AKJHHDR3JSKA5096	7
08/22/2022	CA	Vehicle Maintenance	393.47D - Insufficient brake linings	Yes	3AKJHHDR3JSKA5096	4
08/22/2022	CA	Vehicle Maintenance	396.3A1BOS - BRAKES OUT OF SERVICE: The number of defective brakes is equal to or greater than 20 percent of the service brakes on the vehicle or combination	Yes	3UTVS2531K8665505	0
08/22/2022	CA	Vehicle Maintenance	393.48A - Inoperative/defective brakes	Yes	3UTVS2531K8665505	4
07/15/2022	AR	Hours-Of- Service	395.8 - Driver record of duty status (general/form and manner)	No	3AKJHHDR3JSKA5096	1



BASIC	Violation Group	Code	Description	# of Violations	# of OOS Violations	Severity Points
Vehicle Maintenance	Tires	393.75A3	Tire -flat and/or audible air leak	1	1	8
Driver Fitness	License-related: High	383.23A2	Operating a CMV without a CDL	1	0	8
Hours-Of-Service (HOS) Compliance	False Log	395.8E	False report of drivers record of duty status	2	2	7
Vehicle Maintenance	Lighting	393.9TS	Inoperative turn signal	1	0	6
Vehicle Maintenance	Lighting	393.24C	Improper headlamp mounting	1	0	6
Vehicle Maintenance	Brakes, All Others	393.45B2	Failing to secure brake hose/tubing against mechanical damage	1	0	4
Vehicle Maintenance	Other Vehicle Defect	396.5B	Oil and/or grease leak	1	0	3
Vehicle Maintenance	Clearance Identification Lamps/Other	393.9	Inoperative required lamps	1	0	2
Vehicle Maintenance	Windshield/ Glass/ Markings	393.60C	Damaged or discolored windshield	1	0	1
Unsafe Driving	Not used in SMS Calculation	392.2	Operating a commercial motor vehicle not in accordance with the laws, ordinances, and regulations of the jurisdiction in which it is being operated - Unsafe Driving	1	0	0



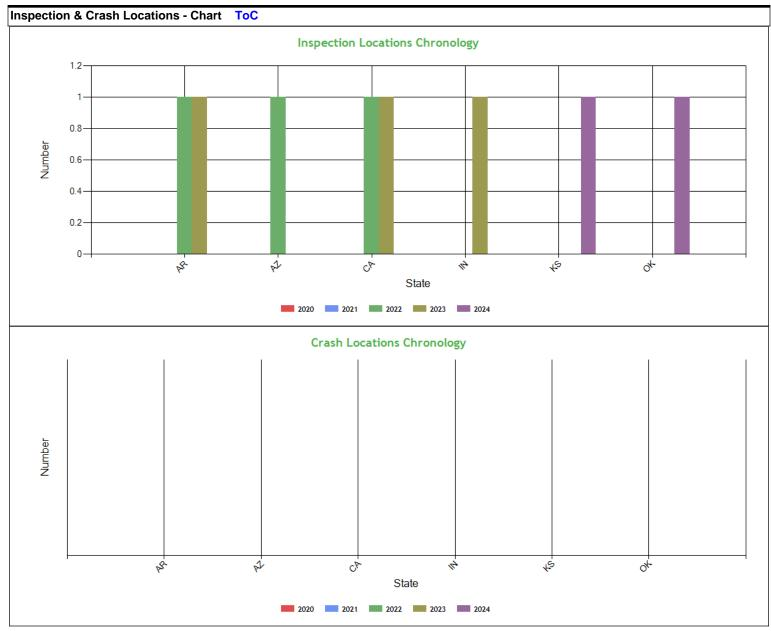
Violation Enforcement Chronology - Table	Violation Enforcement Chronology - Table ToC											
	2020	2021	2022	2023	2024							
Traffic Enforcement	0	0	2	0	2							
Size/Weight Enforcement	0	0	0	6	0							
HazMat Placard Required	0	0	0	0	0							
Post Accident	0	0	0	0	0							
Controlled Substance/Alcohol	0	0	0	0	0							



Inspection Violations & OC	OS Counts - Table ToC			
Date Range	Inspections	Violations	Out-of-Services	Crashes
TOTAL	8	15	6	0
1 - 6 months	1	1	0	0
7 - 12 months	2	3	1	0
13 - 18 months	0	0	0	0
19 - 24 months	3	7	2	0
25 - 30 months	2	4	3	0
31 - 36 months	0	0	0	0
37 - 42 months	0	0	0	0
43 - 48 months	0	0	0	0

Radius of Ope	Radius of Operation (based on Inspections and Crashes during the past 3 years) ToC													
	Total Drive between 0 and 50 miles radius Drive between black prize between 201 and 300 miles radius Drive between 201 and 300 miles radius Drive between 301 and 400 miles radius Drive between 301 and 400 miles radius Drive between 401 and 500 miles radius Drive between 401 and 500 miles radius Drive between 401 and 500 miles radius Drive between 501 and 600 miles radius													
Power Units (i.e. unique VINs)	2	0	0	0	0	0	0	2						
Percent	100%	0%	0%	0%	0%	0%	0%	100%						





Inspe	ction 8	Crash	ı Loca	tions -	Table	ToC														
24.44		In	spection	าร		Violations				Out-of-Services					Crashes					
State	2020	2021	2022	2023	2024	2020	2021	2022	2023	2024	2020	2021	2022	2023	2024	2020	2021	2022	2023	2024
TOTA L	0	0	3	3	2	0	0	5	6	4	0	0	4	1	1	0	0	0	0	0
AR	0	0	1	1	0	0	0	1	0	0	0	0	0	0	0	0	0	0	0	0
AZ	0	0	1	0	0	0	0	1	0	0	0	0	1	0	0	0	0	0	0	0
CA	0	0	1	1	0	0	0	3	6	0	0	0	3	1	0	0	0	0	0	0
IN	0	0	0	1	0	0	0	0	0	0	0	0	0	0	0	0	0	0	0	0
KS	0	0	0	0	1	0	0	0	0	3	0	0	0	0	1	0	0	0	0	0
ок	0	0	0	0	1	0	0	0	0	1	0	0	0	0	0	0	0	0	0	0

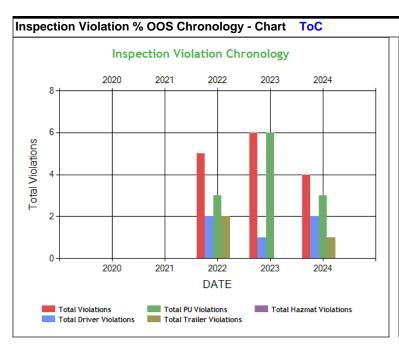


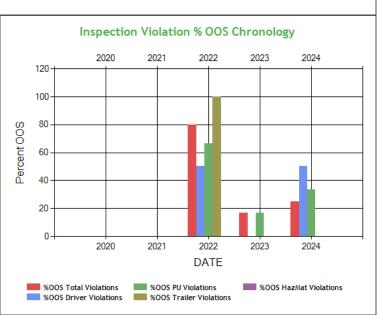
Hot Spot Summary ToC															
Year	Month	Level 5	Level 5	Level 4	Level 4 %	Level 3	Level 3	Level 2	Level 2 %	Level 1	Level 1 %	Level 0	Level 0	Levels 1 - 5	Levels 1 - 5 %
2024	September (Partial)	0	0.00%	0	0.00%	0	0.00%	1	33.33%	0	0.00%	0	0.00%	1	33.33%
2024	March	0	0.00%	0	0.00%	0	0.00%	0	0.00%	0	0.00%	1	33.33%	0	0.00%
2023	December	0	0.00%	1	33.33%	0	0.00%	0	0.00%	0	0.00%	0	0.00%	1	33.33%
	Totals	0	0.00%	1	33.33%	0	0.00%	1	33.33%	0	0.00%	1	33.33%	2	66.66%

Spot	

IN Hancock 4 1 33.33% OK Canadian 2 1 33.33%	State	County	Level	Count	Percentage
OK Canadian 2 1 33 33%	IN	Hancock	4	1	33.33%
On Canadian E	ОК	Canadian	2	1	33.33%

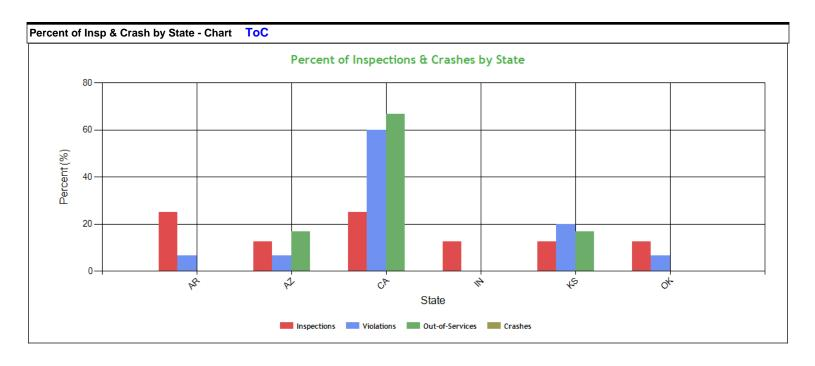
Report generated using the last 12 full months of inspection data





Inspection Violation % OOS Chronology - Ta	ble ToC				
	2020	2021	2022	2023	2024
Total Violations	0	0	5	6	4
Total Out Of Services	0	0	4	1	1
%OOS Total Violations	0	0	80.0	16.67	25.00
Total Driver Violations	0	0	2	1	2
Total Driver Out Of Services	0	0	1	0	1
%OOS Driver Violations	0	0	50.0	0	50.0
Total PU Violations	0	0	3	6	3
Total PU Out Of Services	0	0	2	1	1
%OOS PU Violations	0	0	66.67	16.67	33.33
Total Trailer Violations	0	0	2	0	1
Total Trailer Out Of Services	0	0	2	0	0
%OOS Trailer Violations	0	0	100	0	0
Total Hazmat Violations	0	0	0	0	0
Total Hazmat Out Of Services	0	0	0	0	0
%OOS HazMat Violations	0	0	0	0	0





Percent of Ins	p & Crash by S	tate - Table (I	based on Inspe	ction data from	the last 4 year	s) ToC			
Inspections			Viola	tions	Out-of-S	Services	Crashes		
State	Total	Percent	Total	Percent	Total	Percent	Total	Percent	
	8	100	15	100	6	100	0	100	
AR	2	25	1	6.7	0	0	0	0	
AZ	1	12.5	1	6.7	1	16.7	0	0	
CA	2	25	9	60	4	66.7	0	0	
IN	1	12.5	0	0	0	0	0	0	
KS	1	12.5	3	20	1	16.7	0	0	
ок	1	12.5	1	6.7	0	0	0	0	

								Counts in	each State	•				
VIN	Insp	Viol Pts	Α	.R	C	A	Δ	Z	I	N	K	(S	c	K
Insp Viol Pts														
TOTALS 28/ 8/ 2 1 2 43 1 7 1 0 1 10 1 0 1 0														
3AKJHHDR3JSKA5096 7 55 2 1 2 39 1 7 1 0 1 8 0 0											0			
1GRAA0624KW100733	3	2	1	0	0	0	0	0	1	0	1	2	0	0
3AKJHHDV8LSMC3213										0				
3UTVS2531K8665505														

Violations By Unit Type ToC									
# of Violations: 11 Total Severity: 52 based on inspections in the last 2 years									
Violation Unit: Driver	# of Violations: 4	Total Severity: 22	% of Total: 42.31%						
Viol. Group: False Log	# of Violations: 2	Total Severity: 14	% of Total: 26.92%						
Violation	Number of Occurences	Viol. Severity	Total Severity						



			1	
395.8E:False report of drivers record of duty status	2	7	14	
Viol. Group: License-related: High	# of Violations: 1	Total Severity: 8	% of Total: 15.38%	
383.23A2:Operating a CMV without a CDL	1	8	8	
Viol. Group: Not used in SMS Calculation	# of Violations: 1	Total Severity: 0	% of Total: 0%	
392.2:Operating a commercial motor vehicle not in accord	1	0	0	
iolation Unit: Power Unit	# of Violations: 6	Total Severity: 28	% of Total: 53.85%	
Viol. Group: Lighting	# of Violations: 2	Total Severity: 12	% of Total: 23.08%	
Violation	Number of Occurences	Viol. Severity	Total Severity	
393.24C:Improper headlamp mounting	1	6	6	
393.9TS:Inoperative turn signal	1	6	6	
Viol. Group: Tires	# of Violations: 1	Total Severity: 8	% of Total: 15.38%	
393.75A3:Tire -flat and/or audible air leak	1	8	8	
Viol. Group: Brakes All Others	# of Violations: 1	Total Severity: 4	% of Total: 7.69%	
393.45B2:Failing to secure brake hose/tubing against mechan	1	4	4	
Viol. Group: Other Vehicle Defect	# of Violations: 1	Total Severity: 3	% of Total: 5.77%	
396.5B:Oil and/or grease leak	1	3	3	
Viol. Group: Windshield/ Glass/ Markings	# of Violations: 1	Total Severity: 1	% of Total: 1.92%	
393.60C:Damaged or discolored windshield	1	1	1	
olation Unit: Trailer	# of Violations: 1	Total Severity: 2	% of Total: 3.85%	
Viol. Group: Clearance Identification Lamps/Other	# of Violations: 1	Total Severity: 2	% of Total: 3.85%	
Violation	Number of Occurences	Viol. Severity	Total Severity	
393.9:Inoperative required lamps	1	2	2	

<b>Equipment Owne</b>	rship ToCEquipment	Ownership (based on MCS-150	0 dated 1/12/2023)		
	Trucks	Tractors	Trailers	Motor Coaches	Vans
Owned	0	1	1	0	0
Term Leased	0	0	0	0	0
Trip Leased	0	0	0	0	0
Total No.	0	1	1	0	0

Equipment D	etails Power (	Units ToC							
VIN	Latest Insp Date	Year	Make	Model	Body Class	Body Type	Axles	Len	Fuel Type
3AKJHHDV8LS MC3213	09/11/2024	2020	FREIGHTLINER	New Cascadia 126" Sleepercab	Truck-Tractor	1	-	-	Diesel
3AKJHHDR3JS KA5096	03/02/2024	2018	FREIGHTLINER	New Cascadia 126" Sleepercab	Truck-Tractor	-	-	-	Diesel
<b>Equipment D</b>	etails Trailers	}							
VIN	Latest Insp Date	Year	Make	Model	Body Class	Body Type	Axles	Len	Fuel Type
1GRAA0624KW 100733	09/11/2024	2019	GREAT DANE	Great Dane Trailers	-	-	2	53	-
1UYVS2537M23 81405	12/13/2022	2021	UTILITY	Utility Trailer Manufacturer	Trailer	Van Trailer	2	53	-
3UTVS2531K86 65505	08/22/2022	2019	-	Utility Trailer Manufacturer	Trailer	Van Trailer	2	53	-
1UYVS2531M23 81402	07/15/2022	2021	UTILITY	Utility Trailer Manufacturer	Trailer	Van Trailer	2	53	-

Vehicle Age ToC										
Year	# Power Units	PU Percentage	# Trailers	Trailres Percentage						
2021	0	0.00%	1	50.00%						
2020	1	50.00%	0	0.00%						
2019	0	0.00%	1	50.00%						
2018	1	50.00%	0	0.00%						



States of Power Unit Registrations ToC						
State	AR	AZ	CA	IN	KS	ок
Number of Power Units	1	1	1	1	1	1

Equipment Acquisitions - Table ToC											
	Power Units inspected for 1st time in past 12 months	Power Units inspected for 1st time in past 24 months	Power Units inspected during entire date range		Trailers inspected for 1st time in past 12 months	Trailers inspected for 1st time in past 24 months	Trailers inspected during entire date range				
Unique VINs	2	2	2		1	2	4				
Unique License Plates	2	2	2		1	2	4				
License Plate States	1	1	1		1	1	2				

Driver Details ToCDriver Details (based on MCS-150 dated 1/12/2023)									
	Within 100 mi	Beyond 100 mi	TOTAL						
# Drivers Interstate	0	1	1						
# Drivers Intrastate	0	0	0						
TOTAL	0	1	/						
Avg	Avg. # Trip Lease Drivers/Mo: 0 # Drivers Grand Total: 1 # Drivers Commercially Licensed: 1								

Shared VIN Summary ToC

No Data

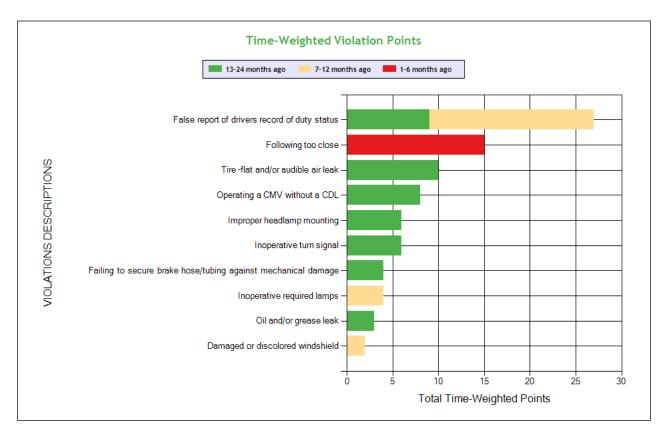
## SHIPPERS DETAIL ToC based on Inspection results for the last 4 years

Shipper Name	Number of Inspections	Shipper Name	Number of Inspections
No Shipper listed	3	NEGRINO	1
NEXT FOOD	1	SUN BASKET	1
TAYLOR FARMS	1	TAYLOR FARMS CALIFORNIA INC.	1

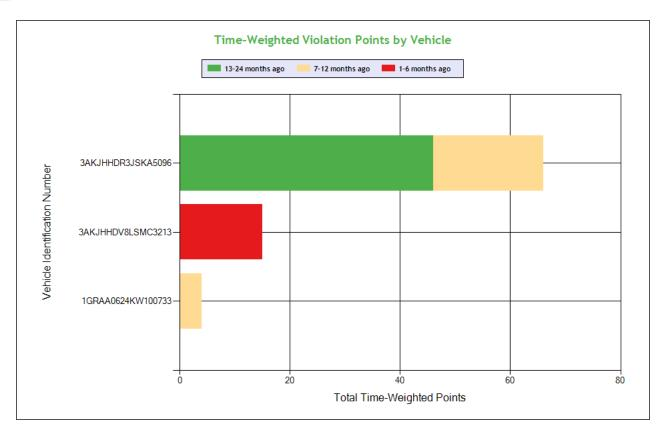


## Carrier Underwriting Report Safety Summary ToC









# See the Excel file for the complete analysis

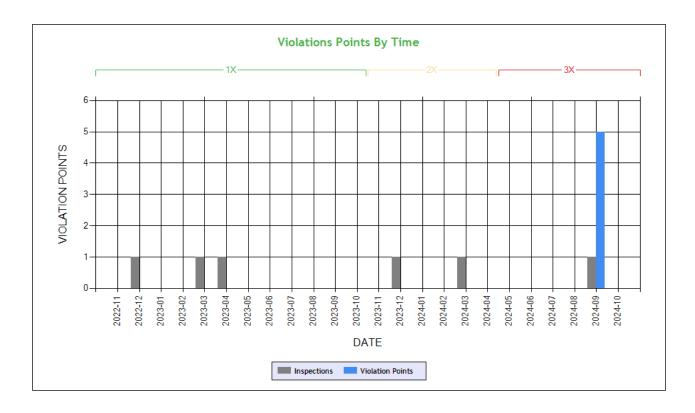
# # Violations is in (1-6/7-12/13-24mo)

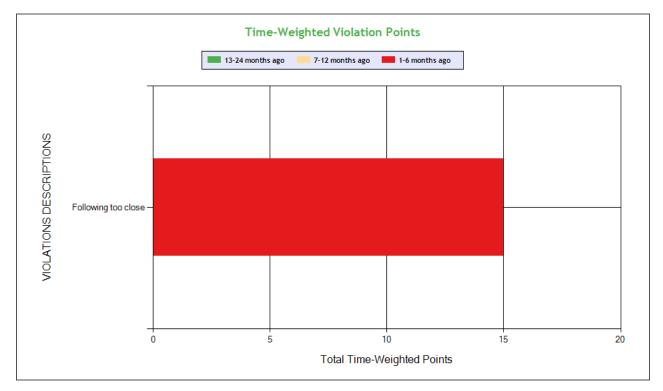
					Shaded = Ou	t Of Service	Violation					
Violation Group			False Log	Dangerous Driving	Tires	License-related: High	Lighting	Lighting	Brakes, All Others	Clearance Identification Lamps/Other	Other Vehicle Defect	Windshield/ Glass/ Markings
Violation Description	Total Time- weight ed Points by VIN	% of Total Time- weight ed Points by VIN	False report of drivers record of duty status	Following too close	Tire -flat and/or audible air leak	Operating a CMV without a CDL	Inoperative turn signal	Improper headlamp mounting	Failing to secure brake hose/tubing against mechanical damage	Inoperative required lamps	Oil and/or grease leak	Damaged or discolored windshield
Driver Resp			Yes	Yes	Yes	Yes	Yes	No	Yes	Yes	No	Yes
Total Time-weighted Points			27	15	10	8	6	6	4	4	3	2
% Total Time-Wt Pts			31.76	17.65	11.76	9.41	7.06	7.06	4.71	4.71	3.53	2.35
3AKJHHDR3JSKA5096	66	77.65	27 (0/1/1)		10 (0/0/1)	8 (0/0/1)	6 (0/0/1)	6 (0/0/1)	4 (0/0/1)		3 (0/0/1)	2 (0/1/0)
3AKJHHDV8LSMC3213	15	17.65		15 (1/0/0)								
1GRAA0624KW100733	4	4.71								4 (0/1/0)		

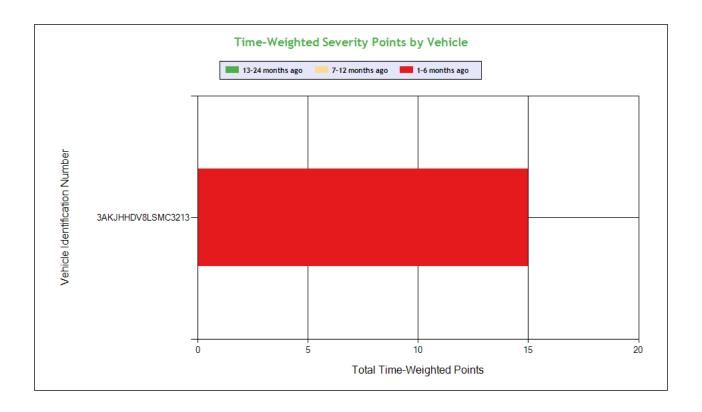


## SAFETY ANALYSIS TOC

## **Unsafe Driving**





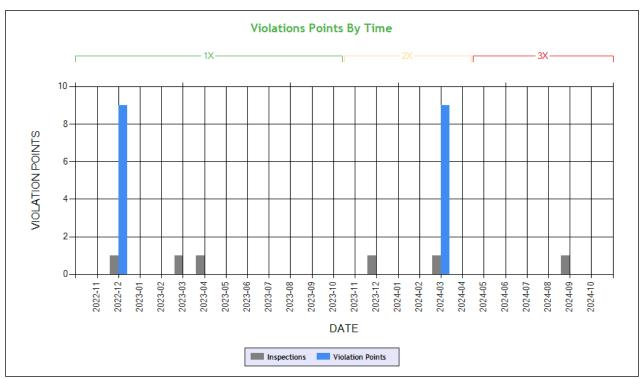


# See the Excel file for the complete analysis

## # Violations is in (1-6/7-12/13-24mo)

Shaded =	Shaded = Out Of Service Violation									
Violation Group			Dangerous Driving							
Violation Description	Total Time-weighted Points by VIN	% of Total Time- weighted Points by VIN	Following too close							
Driver Resp			Yes							
Total Time-weighted Points			15							
% Total Time-Wt Pts			100							
3AKJHHDV8LSMC3213	15	100	15 (1/0/0)							

## **HOS Compliance**





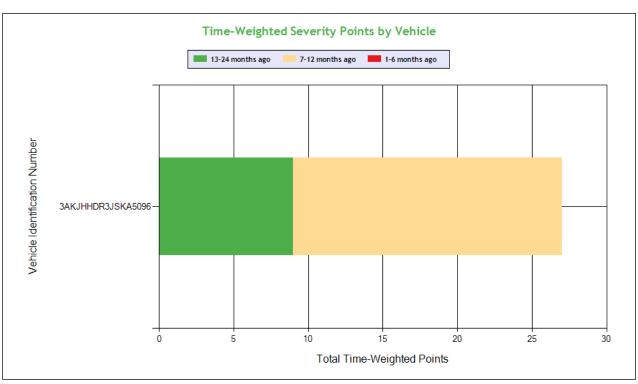
CONFIDENTIAL - Intended for use by Amerigo Insurance Agency - Date: 11/21/2024

KING SARTAJ TRANS INC - DOT# 3700757 / MC1294774



See the Excel file for the complete analysis

# Violations is in (1-6/7-12/13-24mo)





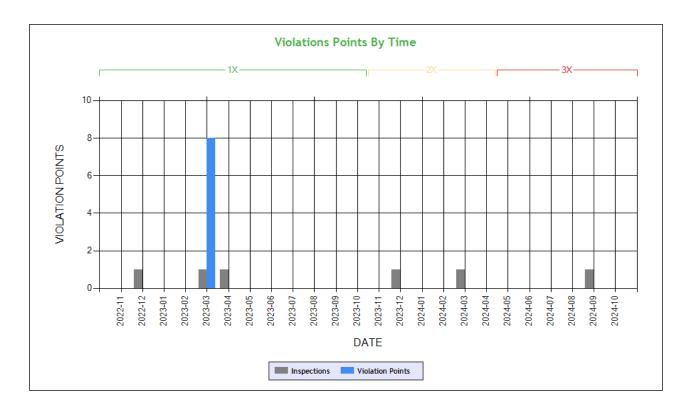
CONFIDENTIAL - Intended for use by Amerigo Insurance Agency - Date: 11/21/2024

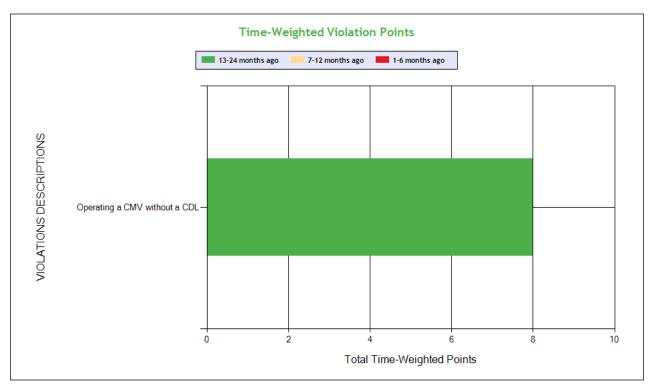
KING SARTAJ TRANS INC - DOT# 3700757 / MC1294774

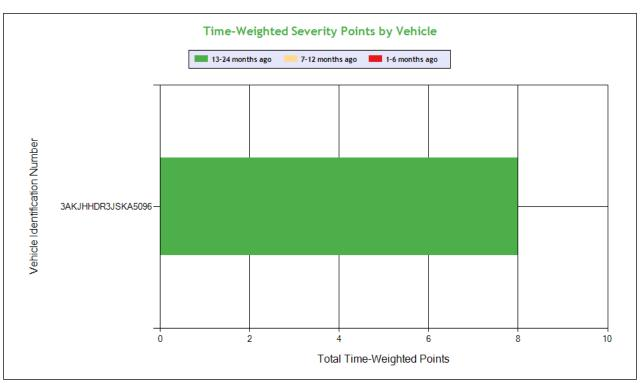
Violation Group			False Log
Violation Description	Total Time-weighted Points by VIN	% of Total Time- weighted Points by VIN	False report of drivers record of duty status
Driver Resp			Yes
Total Time-weighted Points			27
% Total Time-Wt Pts			100
3AKJHHDR3JSKA5096	27	100	27 (0/1/1)



#### **Driver Fitness**









CONFIDENTIAL - Intended for use by Amerigo Insurance Agency - Date: 11/21/2024

KING SARTAJ TRANS INC - DOT# 3700757 / MC1294774

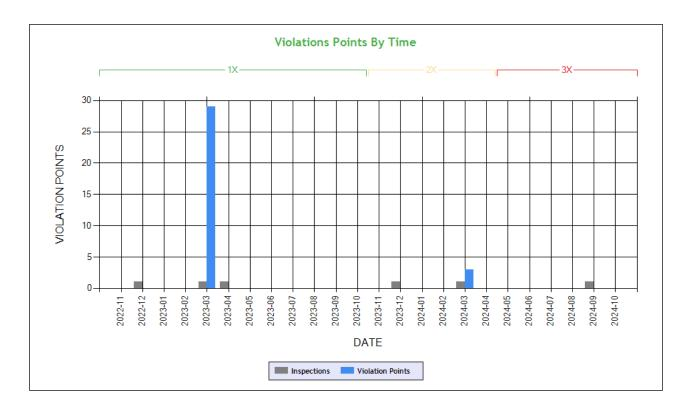
# See the Excel file for the complete analysis

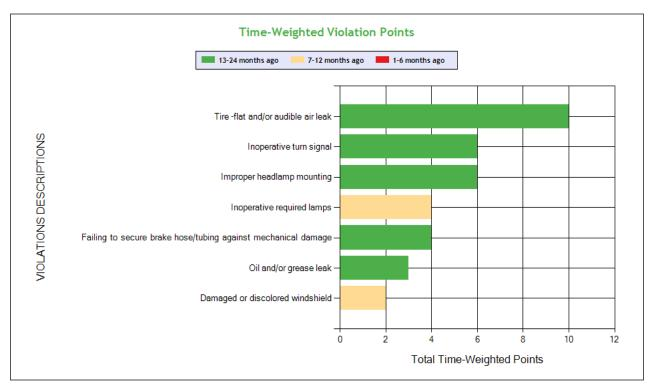
# # Violations is in (1-6/7-12/13-24mo)

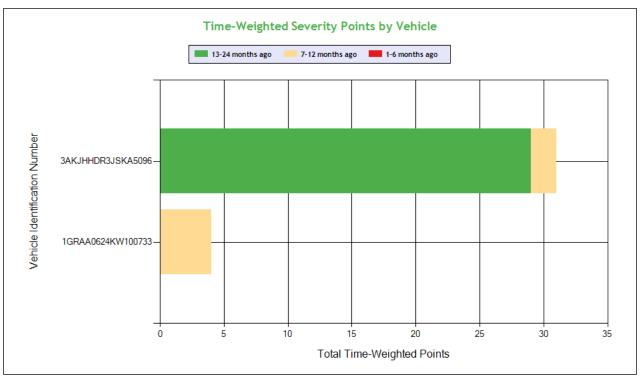
Shaded =	Out Of Service Violation	Shaded = Out Of Service Violation								
Violation Group			License-related: High							
Violation Description	Total Time-weighted Points by VIN	% of Total Time- weighted Points by VIN	Operating a CMV without a CDL							
Driver Resp			Yes							
Total Time-weighted Points			8							
% Total Time-Wt Pts			100							
3AKJHHDR3JSKA5096	8	100	8 (0/0/1)							



#### **Vehicle Maintenance**









CONFIDENTIAL - Intended for use by Amerigo Insurance Agency - Date: 11/21/2024

KING SARTAJ TRANS INC - DOT# 3700757 / MC1294774

## See the Excel file for the complete analysis

## # Violations is in (1-6/7-12/13-24mo)

			Sh	aded = Out Of Se	rvice Violation				
Violation Group			Tires	Lighting	ting Lighting Bra		Clearance Identification Lamps/Other	Other Vehicle Defect	Windshield/ Glass/ Markings
Violation Description	Total Time- weighted Points by VIN	% of Total Time- weighted Points by VIN	Tire -flat and/or audible air leak	Improper headlamp mounting	Inoperative turn signal	Failing to secure brake hose/tubing against mechanical damage	Inoperative required lamps	Oil and/or grease leak	Damaged or discolored windshield
Driver Resp			Yes	No	Yes	Yes	Yes	No	Yes
Total Time-weighted Points			10	6	6	4	4	3	2
% Total Time-Wt Pts			28.57	17.14	17.14	11.43	11.43	8.57	5.71
3AKJHHDR3JSKA5096	31	88.57	10 (0/0/1)	6 (0/0/1)	6 (0/0/1)	4 (0/0/1)		3 (0/0/1)	2 (0/1/0)
1GRAA0624KW100733	4	11.43					4 (0/1/0)		

#### COLOR CODED CRASH TABLE TOC

No crashes have been reported by the DOT on this Motor Carrier INSPECTIONS WITH SHARED EQUIPMENT:
No Data



**LEGEND** 

**Vehicle Information** 

Inspection for DOT # being analyzed

Inspection for Different DOT #

**Crash Information for specific VIN** 

#### **INSPECTION DETAILS for ALL Inspections**

PDF shows the first 100 Power Unit & Trailer VINs with most recent inspections using data from the last 4 years

POWER	UNII	inspection	s Section

VIN: 3AKJHHI	DV8LSMC3213		Un	it: Truck Tractor Year: 2020	Make: FREIG	HTLINER	
DOT No: 3700757		Docket No: N	MC1294774	Name: KING SARTAJ TRANS INC	Inters	state: Yes	
Date	Unit License	Unit Lic State	Violation Unit	Violation Description	Severity	oos	Citation
09/11/2024	ZP30816	CA	D	392.2 - Operating a commercial motor vehicle not in accordance with the laws, ordinances, and regulations of the jurisdiction in which it is being operated - Unsafe Driving	0	No	
DOT No: 589549 Docket No: MC284715 Name: SPECIALIZED TRANSPORTATION SERVICES INC Interstate: Yes							
Date	Unit License	Unit Lic State	Violation Unit	Violation Description	Severity	oos	Citation
04/25/2023	L2210HY	TN	D	383.51ASIN - Driving a CMV while CDL is suspended for a safety-related or unknown reason and in the state of driver license issuance.	8	Yes	EI15471
04/25/2023	L2210HY	TN	D	392.2SLLEWA1 - State/Local Laws - Excessive Weight - 1-2500 Lbs Over On An Axle/Axle Groups.	0	No	EI15471
01/10/2022	L2210HY	TN	-	<del>-</del>	-	-	-
12/04/2021	L2210HY	TN	-	<u>-</u>	-	-	-
11/03/2021	L2210HY	TN	-	-	-	-	-
03/21/2020	L2210HY	TN		<u>-</u>	_		_

VIN: 3AKJHH	DR3JSKA5096		Unit	t: Truck Tractor Year: 2018	Make: FREIG	HTLINER	
DOT No: 3700	OT No: 3700757		MC1294774	Name: KING SARTAJ TRANS INC	Inters	state: Yes	
Date	Unit License	Unit Lic State	Violation Unit	Violation Description	Severity	oos	Citation
03/02/2024	XP71878	CA	1	393.60C - Damaged or discolored windshield	1	No	
03/02/2024	XP71878	CA	D	395.8E - False report of drivers record of duty status	7	Yes	
12/14/2023	XP71878	CA	-	-	-	-	-
04/23/2023	XP71878	CA	-	-	-	-	-
03/04/2023	XP71878	CA	1	393.24C - Improper headlamp mounting	6	No	
03/04/2023	XP71878	CA	1	393.75A3 - Tire -flat and/or audible air leak	8	Yes	DA299392
03/04/2023	XP71878	CA	1	393.45B2 - Failing to secure brake hose/tubing against mechanical damage	4	No	
03/04/2023	XP71878	CA	1	396.5B - Oil and/or grease leak	3	No	
03/04/2023	XP71878	CA	D	383.23A2 - Operating a CMV without a CDL	8	No	
03/04/2023	XP71878	CA	1	393.9TS - Inoperative turn signal	6	No	
12/13/2022	XP71878	CA	D	395.8E - False report of drivers record of duty status	7	Yes	
08/22/2022	XP71878	CA	1	393.47D - Insufficient brake linings	4	Yes	
07/15/2022	XP71878	CA	D	395.8 - Driver record of duty status (general/form and manner)	1	No	
DOT No: 1230	832	Docket No: N	MC485913	Name: DHALIWAL BROS CARRIER INC	Inters	state: Yes	



Date	Unit License	Unit Lic State	Violation Unit	Violation Description	Severity	oos	Citation
11/27/2021	XP71878	CA	D	395.22H3 - Driver failed to maintain instruction sheet for ELD malfunction reporting requirements	1	No	
11/27/2021	XP71878	CA	D	395.34A1 - Failing to note malfunction that requires use of paper log	5	No	
11/27/2021	XP71878	CA	D	395.8K2 - Driver failing to retain previous 7 days' logs	5	Yes	
09/17/2021	XP71878	CA	-	-	-	-	-
08/08/2021	XP71878	CA	D	395.8E - False report of drivers record of duty status	7	Yes	KJ66534
08/08/2021	XP71878	CA	1	392.2RG - State vehicle registration or License Plate violation	0	No	
08/08/2021	XP71878	CA	1	396.3A1B - Brakes (general)	4	Yes	
08/08/2021	XP71878	CA	D	395.3A2PROP - Driving beyond 14 hour duty period (Property carrying vehicle)	7	No	
08/08/2021	XP71878	CA	D	395.26B - Motor carrier failed to ensure that the ELD automatically recorded the required data elements.	1	No	
09/20/2020	XP71878	CA	D	395.24C2III - Driver failed to manually add shipping document number	1	No	
07/27/2020	XP71878	CA	D	392.2 - Operating a commercial motor vehicle not in accordance with the laws, ordinances, and regulations of the jurisdiction in which it is being operated - Unsafe Driving	0	No	
06/03/2020	XP71878	CA	D	393.75A3 - Tire -flat and/or audible air leak	8	Yes	WARNED
06/03/2020	XP71878	CA	D	391.41A - Driver not in possession of medical certificate	1	Yes	WARNED
06/03/2020	XP71878	CA	D	392.2SLLEWA1 - State/Local Laws - Excessive Weight - 1-2500 Lbs Over On An Axle/Axle Groups.	0	No	WARN/ADJUS T
DOT No: 79466	 6	Docket No: I	MC150578	Name: STEVENS TRANSPORT INC	Inters	state: Yes	
Date	Unit License	Unit Lic State	Violation Unit	Violation Description	Severity	oos	Citation
05/02/2019	R346564	TX		-	-		

TRAILER	Inspections	Section
---------	-------------	---------

VIN: 3AKJHHDV8LSMC3213		Uni	it: Truck Tractor Year: 2020	Make: FREIG			
<b>DOT No: 3700</b>	757	Docket No: N	MC1294774	Name: KING SARTAJ TRANS INC	Inters		
Date	Unit License	Unit Lic State	Violation Unit	Violation Description	Severity	oos	Citation
09/11/2024	ZP30816	CA	D	392.2 - Operating a commercial motor vehicle not in accordance with the laws, ordinances, and regulations of the jurisdiction in which it is being operated - Unsafe Driving	0	No	
<b>DOT No: 5895</b>	49	Docket No: N	MC284715	Name: SPECIALIZED TRANSPORTATION SERVICE	S INC Inters	state: Yes	
Date	Unit License	Unit Lic State	Violation Unit	Violation Description	Severity	oos	Citation
04/25/2023	L2210HY	TN	D	383.51ASIN - Driving a CMV while CDL is suspended for a safety-related or unknown reason and in the state of driver license issuance.	8	Yes	El15471
04/25/2023	L2210HY	TN	D	392.2SLLEWA1 - State/Local Laws - Excessive Weight - 1-2500 Lbs Over On An Axle/Axle Groups.	0	No	EI15471
01/10/2022	L2210HY	TN	-		-	-	-
12/04/2021	L2210HY	TN	-	-	-	-	-
11/03/2021	L2210HY	TN	-	<u>-</u>	-	-	-
03/21/2020	L2210HY	TN	-	- -	-	-	-

VIN: 3AKJHHDR3JSKA5096	Unit: Truck Tractor	Year: 2018	Make: FREIGHTLINER
DOT No: 3700757	Docket No: MC1294774 Name: KING SARTAJ TRANS INC		Interstate: Yes



	Unit License	Unit Lic State	Violation Unit	Violation Description	Severity	oos	Citation
03/02/2024	XP71878	CA	1	393.60C - Damaged or discolored windshield	1	No	
03/02/2024	XP71878	CA	D	395.8E - False report of drivers record of duty status	7	Yes	
12/14/2023	XP71878	CA	-	-	-	-	-
04/23/2023	XP71878	CA	-	-	-	-	-
03/04/2023	XP71878	CA	1	393.24C - Improper headlamp mounting	6	No	
03/04/2023	XP71878	CA	1	393.75A3 - Tire -flat and/or audible air leak	8	Yes	DA299392
03/04/2023	XP71878	CA	1	393.45B2 - Failing to secure brake hose/tubing against mechanical damage	4	No	
03/04/2023	XP71878	CA	1	396.5B - Oil and/or grease leak	3	No	
03/04/2023	XP71878	CA	D	383.23A2 - Operating a CMV without a CDL	8	No	
03/04/2023	XP71878	CA	1	393.9TS - Inoperative turn signal	6	No	
12/13/2022	XP71878	CA	D	395.8E - False report of drivers record of duty status	7	Yes	
08/22/2022	XP71878	CA	1	393.47D - Insufficient brake linings	4	Yes	
07/15/2022	XP71878	CA	D	395.8 - Driver record of duty status (general/form and manner)	1	No	
DOT No: 12308	832	Docket No: N	/IC485913	Name: DHALIWAL BROS CARRIER INC	Inters	state: Yes	
Date	Unit License	Unit Lic State	Violation Unit	Violation Description	Severity	oos	Citation
11/27/2021	XP71878	CA	D	395.22H3 - Driver failed to maintain instruction sheet for ELD malfunction reporting requirements	1	No	
11/27/2021	XP71878	CA	D	395.34A1 - Failing to note malfunction that requires use of paper log	5	No	
11/27/2021	XP71878	CA	D	395.8K2 - Driver failing to retain previous 7 days' logs	5	Yes	
09/17/2021	XP71878	CA	-	-	-	-	-
08/08/2021	XP71878	CA	D	395.8E - False report of drivers record of duty status	7	Yes	KJ66534
08/08/2021	XP71878	CA	1	392.2RG - State vehicle registration or License Plate violation	0	No	
08/08/2021	XP71878	CA	1	396.3A1B - Brakes (general)	4	Yes	
08/08/2021	XP71878	CA	D	395.3A2PROP - Driving beyond 14 hour duty period (Property carrying vehicle)	7	No	
08/08/2021	XP71878	CA	D	395.26B - Motor carrier failed to ensure that the ELD automatically recorded the required data elements.	1	No	
09/20/2020	XP71878	CA	D	395.24C2III - Driver failed to manually add shipping document number	1	No	
07/27/2020	XP71878	CA	D	392.2 - Operating a commercial motor vehicle not in accordance with the laws, ordinances, and regulations of the jurisdiction in which it is being operated - Unsafe Driving	0	No	
06/03/2020	XP71878	CA	D	393.75A3 - Tire -flat and/or audible air leak	8	Yes	WARNED
06/03/2020	XP71878	CA	D	391.41A - Driver not in possession of medical certificate	1	Yes	WARNED
06/03/2020	XP71878	CA	D	392.2SLLEWA1 - State/Local Laws - Excessive Weight - 1-2500 Lbs Over On An Axle/Axle Groups.	0	No	WARN/ADJUS T
DOT No: 79466 Docket No: MC150578		/IC150578	Name: STEVENS TRANSPORT INC	Interstate: Yes			
Date	Unit License	Unit Lic State	Violation Unit	Violation Description	Severity	oos	Citation
05/02/2019	R346564	TX	-	-	_	_	<u>-</u>

Inspection Summary By Month (based on inspections from the last 4 years) ToC											
Year-Month	Number of Inspections	Number of Power Units	Total Violations	Total OOS Inspections	Total Severity Points	Number of Crashes					
2024-09	1	1	1	0	0	0					
2024-03	1	1	4	1	10	0					
2023-12	1	1	0	0	0	0					
2023-04	1	1	0	0	0	0					
2023-03	1	1	8	1	35	0					
2022-12	1	1	1	1	7	0					
2022-08	1	1	3	1	8	0					
2022-07	1	1	1	0	1	0					
2022-07 Note: The most recen	022-07 1 1 1 1 0 1  lote: The most recent month's counts may not include all the inspections for that month.										

		_	
VIN Inspection	n Violation	Details	ToC

# of VINs: 6 # of Insp: 10 Severity Weight: 87 Avg. Weight/VIN: 8.7 (based on inspections in the last 4 years, showing top 50 VINs inspected most recently)



08/22/2022

76427885

CA

CACHE CREEK

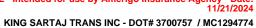
VIN 1GRAA06	24KW100733	# of Inspe	ections: 1	Total Se	verity: 10	Percentage of	Total: 11.49%	Avg. Weight Per Inspection: 10.0		
Inspection Date	Inspection ID	Inspection State	Location Description	Total Severity	# of Violations	Shipper Name	Inspection Level	Post Accident	Out of Service	
03/02/2024	81027614	KS	OLATHE SOUTH M.C.I.S. #24W	10	3		2	No	Yes	
BA	SIC	Unit	Туре	Sev	verity	Desci	ription	Out of	Service	
Hours-Of-Seriv	ce Compliance	Semi <sup>-</sup>	Trailer		7	395.8E:False repo of duty	rt of drivers record	Y	es	
Vehicle Ma	intenance	Semi <sup>-</sup>	Trailer		2	393.9:Inoperativ	e required lamps	N	lo	
Vehicle Ma	intenance	Semi -	Trailer		1	393.60C:Damag	ed or discolored shield	N	lo	
VIN 3AKJHHD	VOI CMC2242	# of Inspe	ostiona, 1	Total Sa	everity: 0			Ava Weight Bo	r Inconcetion, 0.0	
Inspection Date	Inspection ID	Inspection State	Location	Total Severity	# of Violations	Shipper Name	f Total: 0.00% Inspection Level	Post Accident	r Inspection: 0.0 Out of Service	
09/11/2024	82632047	OK	Description INTERSTATE 40	0	1	NEGRINO	3	No No	No No	
09/11/2024	62632047	OK	WB AND BANNER RD	U	'	NEGRINO	,	NO	NO	
BA	sic	Unit '	Туре	Sev	verity	Desci	ription	Out of	Service	
Unsafe	Driving	Truck 1	Tractor		0	392.2:Operating a	commercial motor	N	lo	
VIN OAK HUE	DO 101/ 4 5000	# -61	-d	T-1-1 0-			t in accord	A Walaki Da	. I	
VIN 3AKJHHD Inspection Date	Inspection ID	# of Inspection State	Location Description	Total Severity	# of Violations	Shipper Name	Total: 70.11% Inspection Level	Post Accident	Out of Service	
03/02/2024	81027614	KS	OLATHE SOUTH	10	3		2	No	Yes	
BA	sic	Unit	M.C.I.S. #24W	e <sub>n</sub>	erity	Docor	ription	Out of	Service	
Hours-Of-Seriv		Truck	•		7		rt of drivers record		es	
riodis-Oi-Sefiv	ce compliance	Truck	i i actoi		•	of duty	rt of drivers record / status	Y		
Vehicle Ma	intenance	Truck 7	Tractor		2	393.9:Inoperativ	e required lamps	N	lo	
Vehicle Ma	intenance	Truck 7	Tractor		1	393.60C:Damag	ed or discolored	N	lo	
Inspection Date	Inspection ID	Inspection State	Location	Total Severity	# of Violations	Shipper Name	Inspection Level	Post Accident	Out of Service	
03/04/2023	78024018	CA	Description CHOWCHILLA	35	6		1	No	Yes	
BA	SIC	Linit '	RIVER IF	Sau	l vority	Dogge	intion	Out of	Service	
Driver I		Unit Truck	7.		rerity 8		ription ng a CMV without a		lo	
Dilveri	ritiless	HUCK	Tractor		0		DL	ı,	10	
Vehicle Ma	intenance	Truck	Fractor		8		t and/or audible air ak	Yes		
Vehicle Ma	intenance	Truck	Tractor		6	393.24C:Improper I	neadlamp mounting	No		
Vehicle Ma	intenance	Truck	Tractor		6	· ·	ative turn signal	No		
Vehicle Ma	intenance	Truck	Tractor		4	393.45B2:Failing hose/tubing a	g to secure brake gainst mechan	No		
Vehicle Ma	intenance	Truck	Tractor	3		396.5B:Oil and/or grease leak		N	lo	
Inspection Date	Inspection ID	Inspection State	Location Description	Total Severity	# of Violations	Shipper Name	Inspection Level	Post Accident	Out of Service	
12/13/2022	77373428	AZ	140	7	1	SUN BASKET	2	No	Yes	
BA	SIC	Unit '	Unit Type Severity		Desci	ription	Out of Service			
Hours-Of-Seriv	ce Compliance	Truck	Tractor		7		rt of drivers record	Y	es	
Inspection Date	Inspection ID	Inspection State	Location Description	Total Severity	# of Violations	Shipper Name	Inspection Level	Post Accident	Out of Service	
08/22/2022	76427885	CA	CACHE CREEK	8	3	NEXT FOOD	1	No	Yes	
BA	SIC	Unit	Туре	Sev	erity		ription	Out of	Service	
Vehicle Ma	intenance	Truck 1	Fractor		4	393.47D:Insuffic	ient brake linings	Y	es	
Vehicle Ma	intenance	Truck 7	Tractor		4	393.48A:Inoperativ	/e/defective brakes	Υ	es	
Vehicle Ma	intenance	Truck	Tractor		0	396.3A1BOS:B SERVICE: The num	RAKES OUT OF ber of defective bra	Y	es	
Inspection Date	Inspection ID	Inspection State	Location Description	Total Severity	# of Violations	Shipper Name	Inspection Level	Post Accident	Out of Service	
07/15/2022	76083665	AR	CRAWFORD COUNTY(ALMA EAST STN)	1	1	TAYLOR FARMS CALIFORNIA, INC.	3	No	No	
BA	sic	Unit	Туре	Sev	erity	Desci	ription	Out of	Service	
Hours-Of-Seriv	ce Compliance	Truck	Tractor		1	395.8:Driver reco	ord of duty status	N	lo	
VIN 111VVen	37M2381405	# of Inspe	ections: 1	Total S	everity: 7		orm and ma	Ava Weight Bo	r Inspection: 7.0	
Inspection Date	Inspection ID	Inspection State	Location Description	Total Severity	# of Violations	Shipper Name	Inspection Level	Post Accident	Out of Service	
12/13/2022	77373428	AZ	I40	7	1	SUN BASKET	2	No	Yes	
12/13/2022 BA		AZ Unit			verity		ription		Service	
Hours-Of-Seriv			Гrailer		7	395.8E:False repo	rt of drivers record		es	
				7.10	avenitus 0	·		A W	- Increation, 0.0	
VIN 3LITV93	31K8665505	# of Inch	ections: 1	I Atal Sa				AVG WAIGHT DA		
VIN 3UTVS25		# of Inspection State		Total Severity	1		f Total: 9.20%	Avg. Weight Pe Post Accident		
VIN 3UTVS25 Inspection Date	76427885	# of Inspection State	Location Description CACHE CREEK	Total Severity	# of Violations	Shipper Name	Inspection Level	Post Accident	Out of Service	

© 2024 Carrier Software 1-800-646-5152 www.carriersoftware.com Page 31

NEXT FOOD

No

Yes





BAS	SIC	Unit	Туре	Sev	erity	Descr	iption	Out of	Service						
Vehicle Ma	aintenance	Semi <sup>*</sup>	Trailer		4	393.47D:Insuffici	ent brake linings	Y	es						
Vehicle Ma	aintenance	Semi '	Trailer		4	393.48A:Inoperativ	re/defective brakes	Y	es						
Vehicle Ma	aintenance	Semi '	Semi Trailer		0		396.3A1BOS:BRAKES OUT OF SERVICE: The number of defective bra		es						
VIN 1UYVS25	531M2381402	# of Inspe	ections: 1	Total Se	verity: 1	Percentage o	age of Total: 1.15% Avg. Weight Pe		r Inspection: 1.0						
Inspection Date	Inspection ID	Inspection State	Location Description	Total Severity	# of Violations	Shipper Name	Inspection Level	Post Accident	Out of Service						
07/15/2022	76083665	AR	CRAWFORD COUNTY(ALMA EAST STN)	1	1	TAYLOR FARMS CALIFORNIA, INC.	3	No	No						
BAS	BASIC		Unit Type		Severity		Severity		Severity		Severity		Description		Service
Hours-Of-Serivce Compliance		Semi Trailer		1		395.8:Driver reco	ord of duty status rm and ma								

09/11/2024 N914154158 OK ZP30816 CA Truck Tractor  3AKJHHDV8LSMC3213 - Power Unit - Unsafe Driving Violation: 392.2/Operating a commercial motor vehicle not in accordance with the laws, ordinances, and regulations of the jurisdiction in which it is being operated - Unsafe Driving  03/02/2024 HP20450686 KS XP71878 CA Truck Tractor  3AKJHHDR3JSKA5096 - Power Unit - OOS Hours-Of-Service Violation: 395.8EFalse report of drivers record of duty status 7  3AKJHHDR3JSKA5096 - Power Unit - Vehicle Maintenance Violation: 393.60CDamaged or discolored windshield 1  3AKJHHDR3JSKA5096 - Power Unit - Vehicle Maintenance Violation: 393.9Inoperative required lamps 2  12/14/2023 5868001526 IN XP71878 CA Truck Tractor  04/23/2023 761C000770 AR XP71878 CA Truck Tractor  03/04/2023 NC20005080 CA XP71878 CA Truck Tractor  03/04/2023 NC20005080 CA XP71878 CA Truck Tractor  3AKJHHDR3JSKA5096 - Power Unit - Driver Fitness Violation: 393.24CImproper headlamp mounting 6  3AKJHHDR3JSKA5096 - Power Unit - Vehicle Maintenance Violation: 393.45B2Failing to secure brake hose/tubing against mechanical damage  3AKJHHDR3JSKA5096 - Power Unit - Vehicle Maintenance Violation: 393.75A3Tire -flat and/or audible air leak 8  3AKJHHDR3JSKA5096 - Power Unit - Vehicle Maintenance Violation: 393.75A3Tire -flat and/or audible air leak 8  3AKJHHDR3JSKA5096 - Power Unit - Vehicle Maintenance Violation: 393.75A3Tire -flat and/or audible air leak 8  3AKJHHDR3JSKA5096 - Power Unit - Vehicle Maintenance Violation: 393.75A3Tire -flat and/or audible air leak 7  3AKJHHDR3JSKA5096 - Power Unit - Vehicle Maintenance Violation: 393.75A3Tire -flat and/or audible air leak 7  3AKJHHDR3JSKA5096 - Power Unit - Vehicle Maintenance Violation: 393.75A3Tire -flat and/or audible air leak 7  3AKJHHDR3JSKA5096 - Power Unit - OOS Vehicle Maintenance Violation: 393.8False report of drivers record of duty status 7  3AKJHHDR3JSKA5096 - Power Unit - OOS Vehicle Maintenance Violation: 393.8False report of drivers record of duty status 7  3AKJHHDR3JSKA5096 - Power Unit - OOS Vehicle Mai	nspection History							
3AKJHHDV8LSMC3213 - Power Unit - Unsafe Driving Violation: 392.2Operating a commercial motor vehicle not in accordance with the laws, ordinances, and regulations of the jurisdiction in which it is being operated - Unsafe Driving 03/02/2024 HP20450686 KS XP71878 CA Truck Tractor 3AKJHHDR3JSKA5096 - Power Unit - OOS Hours-Of-Service Violation: 395.8EFalse report of drivers record of duty status 7  3AKJHHDR3JSKA5096 - Power Unit - Vehicle Maintenance Violation: 393.60CDamaged or discolored windshield 1  3AKJHHDR3JSKA5096 - Power Unit - Vehicle Maintenance Violation: 393.9Inoperative required lamps 2  12/14/2023 5868001526 IN XP71878 CA Truck Tractor 04/23/2023 761C000770 AR XP71878 CA Truck Tractor 04/23/2023 761C000770 AR XP71878 CA Truck Tractor 03/04/2023 NC20005080 CA XP71878 CA Truck Tractor 03/04/2026 Power Unit - Vehicle Maintenance Violation: 393.24CImproper headlamp mounting 6  3AKJHHDR3JSKA5096 - Power Unit - Vehicle Maintenance Violation: 393.45B2Failing to secure brake hose/tubing against mechanical damage 3AKJHHDR3JSKA5096 - Power Unit - Vehicle Maintenance Violation: 393.75A3Tire -flat and/or audible air leak 8  3AKJHHDR3JSKA5096 - Power Unit - Vehicle Maintenance Violation: 393.9TSInoperative turn signal 6  3AKJHHDR3JSKA5096 - Power Unit - Vehicle Maintenance Violation: 393.9TSInoperative turn signal 6  3AKJHHDR3JSKA5096 - Power Unit - Vehicle Maintenance Violation: 393.5EFalse report of drivers record of duty status 7  08/22/2022 NCXE001552 CA XP71878 CA Truck Tractor 3AKJHHDR3JSKA5096 - Power Unit - OOS Vehicle Maintenance Violation: 393.47DInsufficient brake linings 4  3AKJHHDR3JSKA5096 - Power Unit - OOS Vehicle Maintenance Violation: 393.47DInsufficient brake linings 4  3AKJHHDR3JSKA5096 - Power Unit - OOS Vehicle Maintenance Violation: 393.48DInoperative/defective brakes is equal to or greater tha	Inspection Date	Report Number	Report State	Plate Number	Plate State	Туре	Severity Weight	Time Weight
aws, ordinances, and regulations of the jurisdiction in which it is being operated - Unsafe Driving  03/02/2024	09/11/2024	N914154158	OK	ZP30816	CA	Truck Tractor		3
AKJHHDR3JSKA5096 - Power Unit - Vehicle Maintenance Violation: 393.60CDamaged or discolored windshield  1 AKJHHDR3JSKA5096 - Power Unit - Vehicle Maintenance Violation: 393.9Inoperative required lamps  2 12/14/2023	AKJHHDV8LSMC321 aws, ordinances, and	0						
AKJHHDR3JSKA5096 - Power Unit - Vehicle Maintenance Violation: 393.60CDamaged or discolored windshield  1 AKJHHDR3JSKA5096 - Power Unit - Vehicle Maintenance Violation: 393.9Inoperative required lamps  2 12/14/2023	03/02/2024	HP20450686	KS	XP71878	CA	Truck Tractor		2
AKJHHDR3JSKA5096 - Power Unit - Vehicle Maintenance Violation: 393.9Inoperative required lamps  2 12/14/2023	AKJHHDR3JSKA509	6 - Power Unit - OOS H	lours-Of-Service Violat	tion: 395.8EFalse repor	t of drivers record of du	ity status	7	
12/14/2023 5868001526 IN XP71878 CA Truck Tractor 04/23/2023 761C000770 AR XP71878 CA Truck Tractor 03/04/2023 NC20005080 CA XP71878 CA Truck Tractor AKJHHDR3JSKA5096 - Power Unit - Driver Fitness Violation: 383.23A2Operating a CMV without a CDL 8 AKJHHDR3JSKA5096 - Power Unit - Vehicle Maintenance Violation: 393.24CImproper headlamp mounting 6 AKJHHDR3JSKA5096 - Power Unit - Vehicle Maintenance Violation: 393.45B2Failing to secure brake hose/tubing against mechanical 4 amage AKJHHDR3JSKA5096 - Power Unit - OOS Vehicle Maintenance Violation: 393.75A3Tire -flat and/or audible air leak 8 AKJHHDR3JSKA5096 - Power Unit - Vehicle Maintenance Violation: 393.9TSInoperative turn signal 6 AKJHHDR3JSKA5096 - Power Unit - Vehicle Maintenance Violation: 396.5BOil and/or grease leak 3 AKJHHDR3JSKA5096 - Power Unit - OOS Hours-Of-Service Violation: 395.8EFalse report of drivers record of duty status 7 AKJHHDR3JSKA5096 - Power Unit - OOS Vehicle Maintenance Violation: 393.47DInsufficient brake linings 4 AKJHHDR3JSKA5096 - Power Unit - OOS Vehicle Maintenance Violation: 393.47DInsufficient brake linings 4 AKJHHDR3JSKA5096 - Power Unit - OOS Vehicle Maintenance Violation: 393.48AInoperative/defective brakes 4 AKJHHDR3JSKA5096 - Power Unit - OOS Vehicle Maintenance Violation: 393.48DInoperative/defective brakes 4 AKJHHDR3JSKA5096 - Power Unit - OOS Vehicle Maintenance Violation: 393.48DINoperative/defective brakes 4 AKJHHDR3JSKA5096 - Power Unit - OOS Vehicle Maintenance Violation: 393.48DINOPERATIVE/defective brakes 4 AKJHHDR3JSKA5096 - Power Unit - OOS Vehicle Maintenance Violation: 393.48DINOPERATIVE/defective brakes 4 AKJHHDR3JSKA5096 - Power Unit - OOS Vehicle Maintenance Violation: 396.3A1BOSBRAKES OUT OF SERVICE: The number of 4 AKJHHDR3JSKA5096 - Power Unit - OOS Vehicle Maintenance Violation: 396.3A1BOSBRAKES OUT OF SERVICE: The number of 4 AKJHHDR3JSKA5096 - Power Unit - OOS Vehicle Maintenance Violation: 396.3A1BOSBRAKES OUT OF SERVICE: The number of 4 AKJHHDR3JSKA5096 - Power Unit - OOS Vehicle Maintenance Violation:	AKJHHDR3JSKA509	6 - Power Unit - Vehicle	e Maintenance Violatio	n: 393.60CDamaged or	discolored windshield		1	
04/23/2023 761C000770 AR XP71878 CA Truck Tractor 03/04/2023 NC20005080 CA XP71878 CA Truck Tractor  AKJHHDR3JSKA5096 - Power Unit - Driver Fitness Violation: 383.23A2Operating a CMV without a CDL  AKJHHDR3JSKA5096 - Power Unit - Vehicle Maintenance Violation: 393.24CImproper headlamp mounting  AKJHHDR3JSKA5096 - Power Unit - Vehicle Maintenance Violation: 393.45B2Failing to secure brake hose/tubing against mechanical amage  AKJHHDR3JSKA5096 - Power Unit - Vehicle Maintenance Violation: 393.75A3Tire -flat and/or audible air leak  AKJHHDR3JSKA5096 - Power Unit - Vehicle Maintenance Violation: 393.9TSInoperative turn signal  AKJHHDR3JSKA5096 - Power Unit - Vehicle Maintenance Violation: 393.9TSInoperative turn signal  AKJHHDR3JSKA5096 - Power Unit - Vehicle Maintenance Violation: 396.5BOil and/or grease leak  12/13/2022 0369000061 AZ XP71878 CA Truck Tractor  AKJHHDR3JSKA5096 - Power Unit - OOS Hours-Of-Service Violation: 393.47DInsufficient brake linings  AKJHHDR3JSKA5096 - Power Unit - OOS Vehicle Maintenance Violation: 393.47DInsufficient brake linings  AKJHHDR3JSKA5096 - Power Unit - OOS Vehicle Maintenance Violation: 393.48AInoperative/defective brakes  4  AKJHHDR3JSKA5096 - Power Unit - OOS Vehicle Maintenance Violation: 393.48AInoperative/defective brakes  4  AKJHHDR3JSKA5096 - Power Unit - OOS Vehicle Maintenance Violation: 393.48AInoperative/defective brakes  4  AKJHHDR3JSKA5096 - Power Unit - OOS Vehicle Maintenance Violation: 393.48AInoperative/defective brakes  4  AKJHHDR3JSKA5096 - Power Unit - OOS Vehicle Maintenance Violation: 393.48AInoperative/defective brakes  4  AKJHHDR3JSKA5096 - Power Unit - OOS Vehicle Maintenance Violation: 393.48AInoperative/defective brakes  4  AKJHHDR3JSKA5096 - Power Unit - OOS Vehicle Maintenance Violation: 393.48AInoperative/defective brakes  4  AKJHHDR3JSKA5096 - Power Unit - OOS Vehicle Maintenance Violation: 393.48AInoperative/defective brakes	AKJHHDR3JSKA509	6 - Power Unit - Vehicle	e Maintenance Violatio	n: 393.9Inoperative req	uired lamps		2	
NC20005080 CA XP71878 CA Truck Tractor  AKJHHDR3JSKA5096 - Power Unit - Driver Fitness Violation: 383.23A2Operating a CMV without a CDL  AKJHHDR3JSKA5096 - Power Unit - Vehicle Maintenance Violation: 393.24CImproper headlamp mounting  AKJHHDR3JSKA5096 - Power Unit - Vehicle Maintenance Violation: 393.45B2Failing to secure brake hose/tubing against mechanical amage  AKJHHDR3JSKA5096 - Power Unit - OOS Vehicle Maintenance Violation: 393.75A3Tire -flat and/or audible air leak  AKJHHDR3JSKA5096 - Power Unit - Vehicle Maintenance Violation: 393.9TSInoperative turn signal  AKJHHDR3JSKA5096 - Power Unit - Vehicle Maintenance Violation: 393.9TSInoperative turn signal  AKJHHDR3JSKA5096 - Power Unit - Vehicle Maintenance Violation: 396.5BOil and/or grease leak  12/13/2022 036900061 AZ XP71878 CA Truck Tractor  AKJHHDR3JSKA5096 - Power Unit - OOS Hours-Of-Service Violation: 395.8EFalse report of drivers record of duty status  7  08/22/2022 NCXE001552 CA XP71878 CA Truck Tractor  AKJHHDR3JSKA5096 - Power Unit - OOS Vehicle Maintenance Violation: 393.47DInsufficient brake linings  4  AKJHHDR3JSKA5096 - Power Unit - OOS Vehicle Maintenance Violation: 393.48AInoperative/defective brakes  4  AKJHHDR3JSKA5096 - Power Unit - OOS Vehicle Maintenance Violation: 393.48DISBRAKES OUT OF SERVICE: The number of efective brakes is equal to or greater than 20 percent of the service brakes on the vehicle or combination	12/14/2023	5868001526	IN	XP71878	CA	Truck Tractor		2
AKJHHDR3JSKA5096 - Power Unit - Vehicle Maintenance Violation: 393.24CImproper headlamp mounting  AKJHHDR3JSKA5096 - Power Unit - Vehicle Maintenance Violation: 393.24CImproper headlamp mounting  AKJHHDR3JSKA5096 - Power Unit - Vehicle Maintenance Violation: 393.45B2Failing to secure brake hose/tubing against mechanical amage  AKJHHDR3JSKA5096 - Power Unit - OOS Vehicle Maintenance Violation: 393.75A3Tire -flat and/or audible air leak  AKJHHDR3JSKA5096 - Power Unit - Vehicle Maintenance Violation: 393.9TSInoperative turn signal  AKJHHDR3JSKA5096 - Power Unit - Vehicle Maintenance Violation: 396.5BOil and/or grease leak  12/13/2022	04/23/2023	761C000770	AR	XP71878	CA	Truck Tractor		1
AKJHHDR3JSKA5096 - Power Unit - Vehicle Maintenance Violation: 393.24CImproper headlamp mounting  AKJHHDR3JSKA5096 - Power Unit - Vehicle Maintenance Violation: 393.45B2Failing to secure brake hose/tubing against mechanical amage  AKJHHDR3JSKA5096 - Power Unit - OOS Vehicle Maintenance Violation: 393.75A3Tire -flat and/or audible air leak  AKJHHDR3JSKA5096 - Power Unit - Vehicle Maintenance Violation: 393.9TSInoperative turn signal  AKJHHDR3JSKA5096 - Power Unit - Vehicle Maintenance Violation: 396.5BOil and/or grease leak  12/13/2022	03/04/2023	NC20005080	CA	XP71878	CA	Truck Tractor		1
AKJHHDR3JSKA5096 - Power Unit - Vehicle Maintenance Violation: 393.45B2Failing to secure brake hose/tubing against mechanical  AKJHHDR3JSKA5096 - Power Unit - OOS Vehicle Maintenance Violation: 393.75A3Tire -flat and/or audible air leak  AKJHHDR3JSKA5096 - Power Unit - Vehicle Maintenance Violation: 393.9TSInoperative turn signal  AKJHHDR3JSKA5096 - Power Unit - Vehicle Maintenance Violation: 396.5BOil and/or grease leak  12/13/2022	AKJHHDR3JSKA509	6 - Power Unit - Driver	Fitness Violation: 383.	23A2Operating a CMV	without a CDL		8	
AKJHHDR3JSKA5096 - Power Unit - OOS Vehicle Maintenance Violation: 393.75A3Tire -flat and/or audible air leak  AKJHHDR3JSKA5096 - Power Unit - Vehicle Maintenance Violation: 393.9TSInoperative turn signal  AKJHHDR3JSKA5096 - Power Unit - Vehicle Maintenance Violation: 396.5BOil and/or grease leak  12/13/2022								
AKJHHDR3JSKA5096 - Power Unit - Vehicle Maintenance Violation: 393.9TSInoperative turn signal  AKJHHDR3JSKA5096 - Power Unit - Vehicle Maintenance Violation: 396.5BOil and/or grease leak  12/13/2022 0369000061 AZ XP71878 CA Truck Tractor  AKJHHDR3JSKA5096 - Power Unit - OOS Hours-Of-Service Violation: 395.8EFalse report of drivers record of duty status  7  08/22/2022 NCXE001552 CA XP71878 CA Truck Tractor  AKJHHDR3JSKA5096 - Power Unit - OOS Vehicle Maintenance Violation: 393.47DInsufficient brake linings  4  AKJHHDR3JSKA5096 - Power Unit - OOS Vehicle Maintenance Violation: 393.48AInoperative/defective brakes  4  AKJHHDR3JSKA5096 - Power Unit - OOS Vehicle Maintenance Violation: 393.48AInoperative/defective brakes  4  AKJHHDR3JSKA5096 - Power Unit - OOS Vehicle Maintenance Violation: 396.3A1BOSBRAKES OUT OF SERVICE: The number of defective brakes is equal to or greater than 20 percent of the service brakes on the vehicle or combination		6 - Power Unit - Vehicle	e Maintenance Violatio	n: 393.45B2Failing to se	ecure brake hose/tubin	g against mechanical	4	
AKJHHDR3JSKA5096 - Power Unit - Vehicle Maintenance Violation: 396.5BOil and/or grease leak  12/13/2022	AKJHHDR3JSKA509	6 - Power Unit - OOS \	ehicle Maintenance Vi	olation: 393.75A3Tire -	flat and/or audible air le	eak	8	
12/13/2022 0369000061 AZ XP71878 CA Truck Tractor  AKJHHDR3JSKA5096 - Power Unit - OOS Hours-Of-Service Violation: 395.8EFalse report of drivers record of duty status 7  08/22/2022 NCXE001552 CA XP71878 CA Truck Tractor  AKJHHDR3JSKA5096 - Power Unit - OOS Vehicle Maintenance Violation: 393.47DInsufficient brake linings 4  AKJHHDR3JSKA5096 - Power Unit - OOS Vehicle Maintenance Violation: 393.48AInoperative/defective brakes 4  AKJHHDR3JSKA5096 - Power Unit - OOS Vehicle Maintenance Violation: 396.3A1BOSBRAKES OUT OF SERVICE: The number of 6  efective brakes is equal to or greater than 20 percent of the service brakes on the vehicle or combination	AKJHHDR3JSKA509	6 - Power Unit - Vehicle	e Maintenance Violatio	n: 393.9TSInoperative t	urn signal		6	
AKJHHDR3JSKA5096 - Power Unit - OOS Hours-Of-Service Violation: 395.8EFalse report of drivers record of duty status  08/22/2022 NCXE001552 CA XP71878 CA Truck Tractor  AKJHHDR3JSKA5096 - Power Unit - OOS Vehicle Maintenance Violation: 393.47DInsufficient brake linings  4  AKJHHDR3JSKA5096 - Power Unit - OOS Vehicle Maintenance Violation: 393.48AInoperative/defective brakes  4  AKJHHDR3JSKA5096 - Power Unit - OOS Vehicle Maintenance Violation: 396.3A1BOSBRAKES OUT OF SERVICE: The number of efective brakes is equal to or greater than 20 percent of the service brakes on the vehicle or combination	AKJHHDR3JSKA509	6 - Power Unit - Vehicle	e Maintenance Violatio	n: 396.5BOil and/or gre	ase leak		3	
08/22/2022 NCXE001552 CA XP71878 CA Truck Tractor  AKJHHDR3JSKA5096 - Power Unit - OOS Vehicle Maintenance Violation: 393.47DInsufficient brake linings 4  AKJHHDR3JSKA5096 - Power Unit - OOS Vehicle Maintenance Violation: 393.48AInoperative/defective brakes 4  AKJHHDR3JSKA5096 - Power Unit - OOS Vehicle Maintenance Violation: 396.3A1BOSBRAKES OUT OF SERVICE: The number of efective brakes is equal to or greater than 20 percent of the service brakes on the vehicle or combination	12/13/2022	0369000061	AZ	XP71878	CA	Truck Tractor		1
AKJHHDR3JSKA5096 - Power Unit - OOS Vehicle Maintenance Violation: 393.47DInsufficient brake linings  4 AKJHHDR3JSKA5096 - Power Unit - OOS Vehicle Maintenance Violation: 393.48AInoperative/defective brakes  4 AKJHHDR3JSKA5096 - Power Unit - OOS Vehicle Maintenance Violation: 396.3A1BOSBRAKES OUT OF SERVICE: The number of defective brakes is equal to or greater than 20 percent of the service brakes on the vehicle or combination	KJHHDR3JSKA509	6 - Power Unit - OOS F	lours-Of-Service Violat	tion: 395.8EFalse repor	t of drivers record of du	ity status	7	
AKJHHDR3JSKA5096 - Power Unit - OOS Vehicle Maintenance Violation: 393.48AInoperative/defective brakes  4 AKJHHDR3JSKA5096 - Power Unit - OOS Vehicle Maintenance Violation: 396.3A1BOSBRAKES OUT OF SERVICE: The number of efective brakes is equal to or greater than 20 percent of the service brakes on the vehicle or combination	08/22/2022	NCXE001552	CA	XP71878	CA	Truck Tractor		0
AKJHHDR3JSKA5096 - Power Unit - OOS Vehicle Maintenance Violation: 396.3A1BOSBRAKES OUT OF SERVICE: The number of effective brakes is equal to or greater than 20 percent of the service brakes on the vehicle or combination	AKJHHDR3JSKA509	6 - Power Unit - OOS \	ehicle Maintenance Vi	olation: 393.47DInsuffic	cient brake linings		4	
efective brakes is equal to or greater than 20 percent of the service brakes on the vehicle or combination	KJHHDR3JSKA509	6 - Power Unit - OOS \	ehicle Maintenance Vi	olation: 393.48AInopera	ative/defective brakes		4	
07/17/0000 T00000044 AD VDT/070 OA T 4 T 4						ICE: The number of	0	
07/15/2022   593C002611   AR   XP/18/8   CA   Truck Tractor	07/15/2022	593C002611	AR	XP71878	CA	Truck Tractor		0
AKJHHDR3JSKA5096 - Power Unit - Hours-Of-Service Violation: 395.8Driver record of duty status (general/form and manner)	AKJHHDR3JSKA509	6 - Power Unit - Hours-	Of-Service Violation: 3	95.8Driver record of du	uty status (general/form	and manner)	1	