

Table of Contents

1. Overview	2. BASIC Scores History
3. BASIC Measures	4. KPI: BASIC Measures by Cargo Group
5. Estimated ISS Score	6. Investigation Results
7. Penalties History	8. Acute Critical Violations
9. Red Flag Violation Details	10. DOT Registration Information
11. DOT MCS-150 History	12. Crash Summary
13. Inspection Summary	14. KPI: Inspection Viol OOS Rates by Cargo Group
15. FHWA Registration Information	16. FHWA Insurance Information
17. FHWA Authorities	18. Severe Violations
19. Violation Report	20. Violation Summary
21. Violation Enforcement Chronology	22. Inspection Violations & OOS Counts
23. Radius Of Operation	24. Inspection & Crash Locations
25. Cargo Hot Spots	26. Inspection Violations & OOS Chronology
27. Percent of Insp & Crash by State	28. VIN Insp Summary by State
29. Violations By Unit Type	30. Equipment Ownership
31. Equipment Details	32. Vehicle Age
33. States of Power Unit Registrations	34. Equipment Acquisitions
35. Driver Details	36. Shared VIN Summary
37. Shipper Table	38. Safety Summary
39. Safety Details	40. Crash Detail Color Coded
41. Inspections with Shared Equipment	42. Inspection Tabular Details
43. Inspection Summary By Month	44. VIN Inspection Violation Details
45. Inspection History	



Business Address Contact Info FHWA Address Mailing Address

1542 MOSAIC WAY APT 103 (559)-826-2340 1542 MOSAIC WAY APT 103 1542 MOSAIC WAY APT 103

STOCKTON, CA STOCKTON, CA,95207 STOCKTON, CA

95207 SANDHUK285@GMAIL.COM **Phone:**(559)-826-2340 95207-6126

Overview ToC

Operating Status: AUTHORIZED FOR Property 3 other companies viewed this DOT in the past two months

Crash/PU ratio: 0.0%
Clean Inspection ratio: 66.67%

Estimated BASIC Scores (as of 1/31/2025)

	Unsafe Driving	Hours of Service				HM Compliance	Crash
Relative Scores	0% ⊖	0% ○	0% ○	0% ○	0% Θ	0% ○	0% ○
Alert Status	No	No	No	No	No	No	No



Estimated Inspection Selection System (ISS) Score: 1

Category: Pass

BASIC Scores History - Unsafe Driving ToC

There are no Scores for this BASIC

BASIC Scores History - Hours of Service ToC

There are no Scores for this BASIC

BASIC Scores History - Driver Fitness ToC

There are no Scores for this BASIC

BASIC Scores History - Controlled Substance ToC

There are no Scores for this BASIC



BASIC Scores History - Vehicle Maintenance ToC

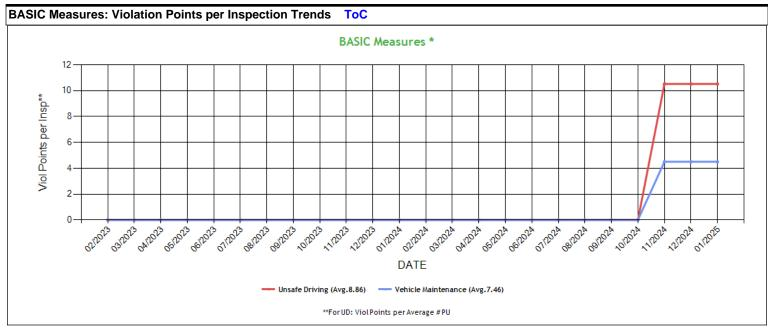
There are no Scores for this BASIC

BASIC Scores History - Crash ToC

There are no Scores for this BASIC

BASIC Scores History - Hazmat ToC

There are no Scores for this BASIC



^{*} BASIC Measures are the absolute SMS scores that are compared within each Safety Event Group to determine the BASIC Score percentiles. Averages based on fleets with 1-5 power units.



BASIC I	Measures	s * - Tabl	e ToC												
UD-Unsafe	Driving, HOS	-Hours of Se	rvice, DF-Dri	ver Fitness,	CS-Controlle	d Substance	s, VM-Vehicle	e Maintenan	ce						
Date	UD Measure	UD AC	UD with Viol	HOS Measure	HOS AC	HOS with Viol	DF Measure	DF AC	DF with Viol	CS Measure	CS AC	CS with Viol	VM Measure	VM AC	VM with Viol
01/2025	10.52	N	1	0.00	N	0	0.00	N	0	0.00	N	0	4.50	N	1
12/2024	10.52	N	1	0.00	N	0	0.00	Ν	0	0.00	N	0	4.50	Ν	1
11/2024	10.52	N	1	0.00	N	0	0.00	N	0	0.00	N	0	4.50	N	1
10/2024	0.00	N	0	0.00	N	0	0.00	N	0	0.00	N	0	0.00	N	0
09/2024	0.00	N	0	0.00	N	0	0.00	N	0	0.00	N	0	0.00	N	0
08/2024	0.00	N	0	0.00	N	0	0.00	N	0	0.00	N	0	0.00	N	0
07/2024	0.00	N	0	0.00	N	0	0.00	N	0	0.00	N	0	0.00	N	0
06/2024	0.00	N	0	0.00	N	0	0.00	N	0	0.00	N	0	0.00	N	0
05/2024	0.00	N	0	0.00	N	0	0.00	N	0	0.00	N	0	0.00	N	0
04/2024	0.00	N	0	0.00	N	0	0.00	N	0	0.00	N	0	0.00	N	0
03/2024	0.00	N	0	0.00	N	0	0.00	N	0	0.00	N	0	0.00	N	0
02/2024	0.00	N	0	0.00	N	0	0.00	N	0	0.00	N	0	0.00	N	0
01/2024	0.00	N	0	0.00	N	0	0.00	N	0	0.00	N	0	0.00	N	0
12/2023	0.00	N	0	0.00	N	0	0.00	N	0	0.00	N	0	0.00	N	0
11/2023	0.00	N	0	0.00	N	0	0.00	N	0	0.00	N	0	0.00	N	0
10/2023	0.00	N	0	0.00	N	0	0.00	N	0	0.00	N	0	0.00	N	0
09/2023	0.00	N	0	0.00	N	0	0.00	N	0	0.00	N	0	0.00	N	0
08/2023	0.00	N	0	0.00	N	0	0.00	N	0	0.00	N	0	0.00	N	0
07/2023	0.00	N	0	0.00	N	0	0.00	N	0	0.00	N	0	0.00	N	0
06/2023	0.00	N	0	0.00	N	0	0.00	N	0	0.00	N	0	0.00	N	0
05/2023	0.00	N	0	0.00	N	0	0.00	N	0	0.00	N	0	0.00	N	0
04/2023	0.00	N	0	0.00	N	0	0.00	N	0	0.00	N	0	0.00	N	0
03/2023	0.00	N	0	0.00	N	0	0.00	N	0	0.00	N	0	0.00	N	0
02/2023	0.00	N	0	0.00	N	0	0.00	N	0	0.00	N	0	0.00	N	0
01/2023	0.00	N	0	0.00	N	0	0.00	N	0	0.00	N	0	0.00	N	0
12/2022	0.00	N	0	0.00	N	0	0.00	N	0	0.00	N	0	0.00	N	0
11/2022	0.00	N	0	0.00	N	0	0.00	N	0	0.00	N	0	0.00	N	0
10/2022	0.00	N	0	0.00	N	0	0.00	N	0	0.00	N	0	0.00	N	0
09/2022	0.00	N	0	0.00	N	0	0.00	N	0	0.00	N	0	0.00	N	0
08/2022	0.00	N	0	0.00	N	0	0.00	N	0	0.00	N	0	0.00	N	0
07/2022	0.00	N	0	0.00	N	0	0.00	N	0	0.00	N	0	0.00	N	0
06/2022	0.00	N	0	0.00	N	0	0.00	N	0	0.00	N	0	0.00	N	0
05/2022	0.00	N	0	0.00	N	0	0.00	N	0	0.00	N	0	0.00	N	0
04/2022	0.00	N	0	0.00	N	0	0.00	N	0	0.00	N	0	0.00	N	0
03/2022	0.00	N	0	0.00	N	0	0.00	N	0	0.00	N	0	0.00	N	0
02/2022	0.00	N	0	0.00	N	0	0.00	N	0	0.00	N	0	0.00	N	0

^{*} BASIC Measures are the absolute SMS scores that are compared within each Safety Event Group to determine the BASIC Score percentiles.

KPI: BASIC Measures	(PI: BASIC Measures by Fleet Size and Cargo Group ToC													
Fleet Size: 1-5 PUs	Fleet Size: 1-5 PUs													
	Unsafe Driving Hours of Service Driver Fitness Controlled Vehicle HM Compliance Crash Substance Maintenance													
Cargo Group (Companies)	Avg.	Comp. to Avg.	Avg.	Comp. to Avg.	Avg.	Comp. to Avg.	Avg.	Comp. to Avg.	Avg.	Comp. to Avg.	Avg.	Comp. to Avg.	Avg.	Comp. to Avg.
General Freight (483104)	0.79	Worse	0.23	Better	0.20	Better	0.02	Better	1.91	Worse	0.01	Better	0.06	Better
SCORPIO XPRESS INC	10.5	2	0.00 0.00 0.00 4.50 0.00					0.00	0					

Estimated ISS Score: 1 Pass ToC About the Inspection Selection System



Carrier Software 1-800-646-5152 info@CarrierSoftware.com

Date	Estimated ISS Score	Recommendation	Algorithm
01/31/2025	1	Pass	Safety Algorithm
12/27/2024	1	Pass	Safety Algorithm
11/29/2024	1	Pass	Safety Algorithm
10/25/2024	74	Optional Inspect	Insufficient Data Algorithm
09/27/2024	66	Optional Inspect	Insufficient Data Algorithm
08/30/2024	65	Optional Inspect	Insufficient Data Algorithn
07/26/2024	65	Optional Inspect	Insufficient Data Algorithn
06/28/2024	65	Optional Inspect	Insufficient Data Algorithn
05/31/2024	67	Optional Inspect	Insufficient Data Algorithn
04/26/2024	64	Optional Inspect	Insufficient Data Algorithn
03/29/2024	65	Optional Inspect	Insufficient Data Algorithn
02/23/2024	65	Optional Inspect	Insufficient Data Algorithm
01/26/2024	65	Optional Inspect	Insufficient Data Algorithn
12/29/2023	65	Optional Inspect	Insufficient Data Algorithm
11/24/2023	65	Optional Inspect	Insufficient Data Algorithm
10/27/2023	65	Optional Inspect	Insufficient Data Algorithn
09/29/2023	65	Optional Inspect	Insufficient Data Algorithn
08/25/2023	64	Optional Inspect	Insufficient Data Algorithm
07/28/2023	63	Optional Inspect	Insufficient Data Algorithm
06/30/2023	63	Optional Inspect	Insufficient Data Algorithm
05/26/2023	63	Optional Inspect	Insufficient Data Algorithm
04/28/2023	63	Optional Inspect	Insufficient Data Algorithn
03/31/2023	63	Optional Inspect	Insufficient Data Algorithn
02/24/2023	63	Optional Inspect	Insufficient Data Algorithn
01/27/2023	63	Optional Inspect	Insufficient Data Algorithn
12/30/2022	63	Optional Inspect	Insufficient Data Algorithm
11/25/2022	63	Optional Inspect	Insufficient Data Algorithm
10/28/2022	63	Optional Inspect	Insufficient Data Algorithn
09/30/2022	63	Optional Inspect	Insufficient Data Algorithn
08/26/2022	63	Optional Inspect	Insufficient Data Algorithn
07/29/2022	63	Optional Inspect	Insufficient Data Algorithn
06/24/2022	63	Optional Inspect	Insufficient Data Algorithn
05/27/2022	63	Optional Inspect	Insufficient Data Algorithm
04/29/2022	63	Optional Inspect	Insufficient Data Algorithn
03/25/2022	63	Optional Inspect	Insufficient Data Algorithm
02/25/2022	63	Optional Inspect	Insufficient Data Algorithm

Investigation Results ToC

No Investigations reported on FMCSA website

Penalties History ToC

There is a problem with the Penalties data on FMCSA website.

Acute Critical Violations (Based on Investigations as per CSA Methodology Appendix A) ToC

No Data

No red flag violations in the last 24 months



DOT Registration Info	rmation: The following	information on this s	pecific DOT # is from the	ne Federal DOT (as of	Operating Authority				
DOT Registration: 02/16/20	D22 Total Power Uni	ts: 1 Total T	rucks: 1 To	otal Trailers: 0 To	otal Passenger Vehicles: 0				
Status	Entity Type	Organization Type	Nation	Total Cars	Drivers / CDL Drivers				
A	С	-	US	0	2/2				
MCS-150 Date	Op Codes	Shipper Op Codes	Shipper HazMat Op Codes	Latest Review Type	Latest Review Document Number(Date)				
03/01/2024	А				()				
MCS-150 Mileage (Year)	Record Update Date	Transports Hazmats	DOT Census Date	Recordable Accident Rate	Preventable Accident Rate				
136,738 (2023)	03/01/2024	N	02/16/2022	0%	0%				
MCS-151 Mileage	Safety Rating (Date)	SEA Accident SEA Driver SEA Vehicle SEA Mana							
0	None (None)	0%	0%	0%	0%				
Classificat	ion Codes		Cargo Carried (per MCS-150)						
Authorize	d-For-Hire		General Freight						

DOT MCS-150 History ToC (as of 03/09/2023 DOT census)									
Census Date	MCS-150 Date	MCS-150 Mileage	VMT Year	Power Units	Drivers	Trailers	Company Rep1	Company Rep2	Email
3/9/2023	3/7/2023	42671	2022	1	1	1	KAMALPREET SINGH		SANDHUK285@GMAIL.COM
3/9/2022	2/16/2022	0		1	1	1	KAMALPREET SINGH		SANDHUK285@GMAIL.COM

Crash Summary Chart ToCcrashes Summary - Chart (based on all available crash data)

No Data

Crashes Summary - Table	(ba	sed on all	available cr	ash data)	ToC					
	TOTAL	Last 6 months	7-12 months	13-18 months	19-24 months	25-30 months	30-36 months	37-41 months	42-48 months	Over 49 months
Total Reportable	0	0	0	0	0	0	0	0	0	0
Fatalities	0	0	0	0	0	0	0	0	0	0
Injuries	0	0	0	0	0	0	0	0	0	0
Tow Away	0	0	0	0	0	0	0	0	0	0
With Citations	0	0	0	0	0	0	0	0	0	0
Federal Recordable	0	0	0	0	0	0	0	0	0	0
Preventable	0	0	0	0	0	0	0	0	0	0
Crash per Pwr Unit	_	0.0%	0.0%	0.0%	0.0%	0.0%	0.0%	0.0%	0.0%	_

Inspection Summary ToC The following inspection information is based on results for 24 months prior to: 02/27/2025. Please note that the total inspections number is not necessarily the total of the vehicle, driver and hazmat inspections, as one inspection may have included any combination of the below inspections.

Overall	Vehicle	Driver	Hazmat
(Please note that the total inspections number is not necessarily the total of the vehicle, driverand hazmat inspections, as one inspection may have	Total Inspections: 2 Total Out of Service: 0	Total Inspections: 3 Total Out of Service: 0	Total Inspections: 0 Total Out of Service: 0
included any combination of the below inspections) Total Inspections: 3 Total Out of Service: 0	Out of Service: 0.00% National Average: 25.44% Difference: -25.44%	Out of Service: 0.00% National Average: 6.78% Difference: -6.78%	Out of Service: 0.00% National Average: 2.97% Difference: -2.97%
Out of Service: 0% National Average: 21.33% Difference: -21.33%			



KPI: Inspection Viol OOS Rates by Cargo Group ToC										
	OVERALL VEHICLE DRIVER HAZMAT									
Cargo Group	Average Compared to Average Compared to Average Average						Average	Compared to Average		
General Freight	28.67%	Better	25.03%	Better	12.50%	Better	0.21%	Better		
SCORPIO XPRESS INC	0	%	0	%	0	%	0%			

FHWA Regist	FHWA Registration Information: The following data on this Motor Carrier is from the Federal Hwy Administration (as of 2/6/2025)								
Docket Number	DOT Number	Company Name	DBA Name	Address	City	State	Country	ZIP Code	
MC1384081	3823095	SCORPIO XPRESS INC		1542 MOSAIC WAY APT 103	STOCKTON	CA	US	95207	
Phone Number	Fax Number	Mail Address	Mail City	Mail State	Mail Contry	Mail ZIP Code	Mail Phone Number	Mail Fax Number	
(559)-826-2340		1542 MOSAIC WAY APT 103	STOCKTON	CA	US	95207-6126			
Date of Last Change	Freight	Passenger	Household Goods	Active Authority	Pending Authority	Revocation Pending Authority			
2/6/2025	Υ	N	N	/ Common /	/	/ Common /			

Insurance Required (as of 02/06/2025) ToC										
Docket Number	Insurance Type	Insurance Required	Insurance on File							
MC1384081	BIPD	\$750k	\$750k							
MC1384081	Cargo	No	No							
MC1384081	Bond	No	No							

Active / Pe	Active / Pending Insurance		(as of 02/06/2025)							
Docket Number	Form	Type Insurance Carrier		Policy/Suret y	Coverage From	Coverage To	Required	On File	Effective Date	Cancel Date
MC1384081	91X		ACCREDITED SURETY AND CASUALTY COMPANY, INC.	1BWHCA190 1463616-00	\$0k	\$750k	\$750k	\$750k	03/04/2024	03/04/2025

Insurance Hi	Insurance History (as of 02/06/2025)									
Docket Number	Form Type		Insurance Carrier	Policy/Surety	Coverage From	Coverage To	Effective Date From	Effective Date To		
MC1384081	91X		CLEAR SPRING PROPERTY AND CASUALTY COMPANY	CAM000170	\$0k	\$750k	03/04/2022	03/04/2024 Replaced		

FHWA Authoritie	FHWA Authorities (as of 02/06/2025) ToC												
Docket#	L&I Name	Active Authority	Inactive Authority	Pending Authority	Revocation Pending Authority	Freight	Passenger	Household Goods					
MC1384081	SCORPIO XPRESS INC	Common /			Common /	Yes	No	No					



Authority History (as of 02/0	Authority History (as of 02/06/2025)											
Docket Number	Sub	Auth Type	Original Action	Disposition								
MC1384081		COMMON	GRANTED 3/10/2022 12:00:00 AM									

Severe Violations (i.e. those with >= 8 points) - Chart ToC

No Data

Severe Violations (i.e. those with >= 8 points) - Table

No Data

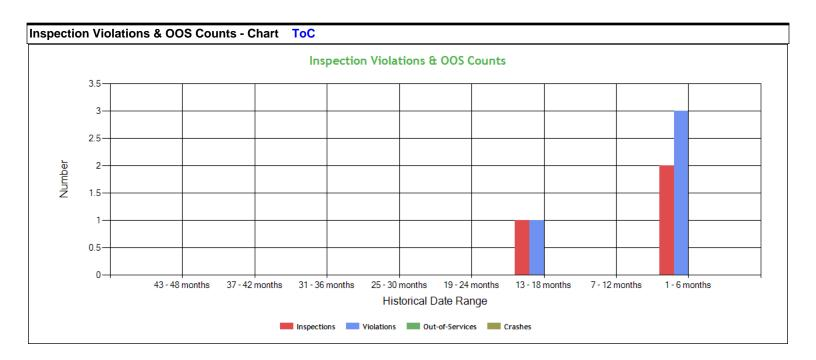
Inspection Date	Inspection State	BASIC	Violation Description	oos	VIN	Severity Point
11/06/2024	WY	Vehicle Maintenance	393.9ALHLI - LIGHTING - HEADLAMP(S) - ANY INOPERATIVE.	No	1XKYDP9X4KJ278823	6
11/06/2024	WY	Unsafe Driving	392.2SLLML - State/Local Laws - Failure to maintain lane	No	1XKYDP9X4KJ278823	5
10/08/2024	NV	Vehicle Maintenance	396.17C - Operating a CMV without proof of a periodic inspection	No	1XKYDP9X4KJ278823	4
08/25/2023	CA	Unsafe Driving	392.2 - Operating a commercial motor vehicle not in accordance with the laws, ordinances, and regulations of the jurisdiction in which it is being operated - Unsafe Driving	No	1XKYDP9X4KJ278823	0

BASIC	Violation Group	Code	Description	# of Violations	# of OOS Violations	Severity Points
Vehicle Maintenance	Lighting	393.9ALHLI	LIGHTING - HEADLAMP(S) - ANY INOPERATIVE.	1	0	6
Unsafe Driving	Dangerous Driving	392.2SLLML	State/Local Laws - Failure to maintain lane	1	0	5
Vehicle Maintenance	Inspection Reports	396.17C	Operating a CMV without proof of a periodic inspection	1	0	4
Unsafe Driving	Not used in SMS Calculation	392.2	Operating a commercial motor vehicle not in accordance with the laws, ordinances, and regulations of the jurisdiction in which it is being operated - Unsafe Driving	1	0	0





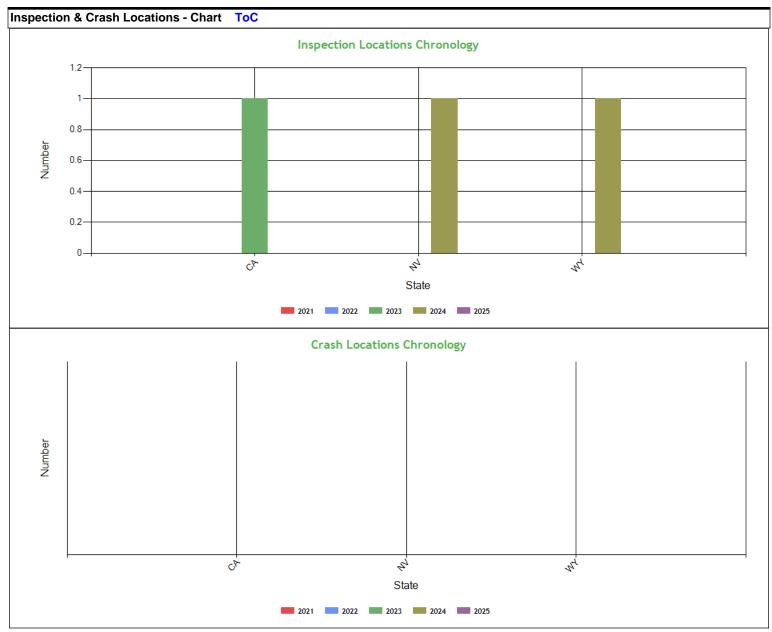
Violation Enforcement Chronology - Table	ToC				
	2021	2022	2023	2024	2025
Traffic Enforcement	0	0	0	4	0
Size/Weight Enforcement	0	0	2	0	0
HazMat Placard Required	0	0	0	0	0
Post Accident	0	0	0	0	0
Controlled Substance/Alcohol	0	0	0	0	0





ction Violations & OO	S Counts - Table ToC			
Date Range	Inspections	Violations	Out-of-Services	Crashes
TOTAL	3	4	0	0
1 - 6 months	2	3	0	0
7 - 12 months	0	0	0	0
13 - 18 months	1	1	0	0
19 - 24 months	0	0	0	0
25 - 30 months	0	0	0	0
31 - 36 months	0	0	0	0
37 - 42 months	0	0	0	0
43 - 48 months	0	0	0	0

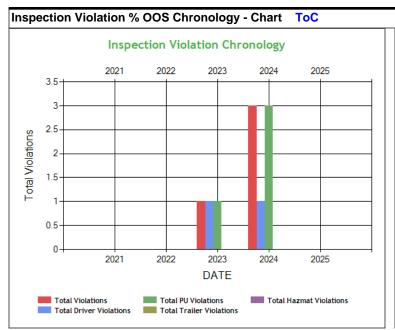
Radius of Ope	Radius of Operation (based on Inspections and Crashes during the past 3 years) ToC											
	Total	Drive between 0 and 50 miles radius	Drive between 51 and 200 miles radius	Drive between 201 and 300 miles radius	Drive between 301 and 400 miles radius	Drive between 401 and 500 miles radius	Drive between 501 and 600 miles radius	Drive beyond 600 miles radius				
Power Units (i.e. unique VINs)	1	0	0	0	0	0	0	1				
Percent	100%	0%	0%	0%	0%	0%	0%	100%				

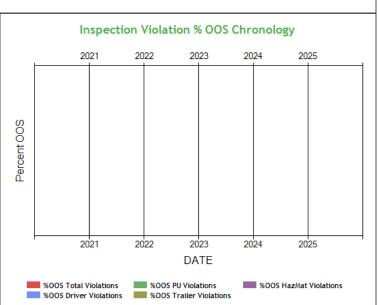


Inspe	ction 8	Crash	ı Loca	tions -	Table	ToC														
04.44		In	spection	าร		Violations					Out-of-Services				Crashes					
State	2021	2022	2023	2024	2025	2021	2022	2023	2024	2025	2021	2022	2023	2024	2025	2021	2022	2023	2024	2025
TOTA L	0	0	1	2	0	0	0	1	4	0	0	0	0	0	0	0	0	0	0	0
CA	0	0	1	0	0	0	0	1	0	0	0	0	0	0	0	0	0	0	0	0
NV	0	0	0	1	0	0	0	0	2	0	0	0	0	0	0	0	0	0	0	0
WY	0	0	0	1	0	0	0	0	2	0	0	0	0	0	0	0	0	0	0	0

No hot spot data in the last 12 months

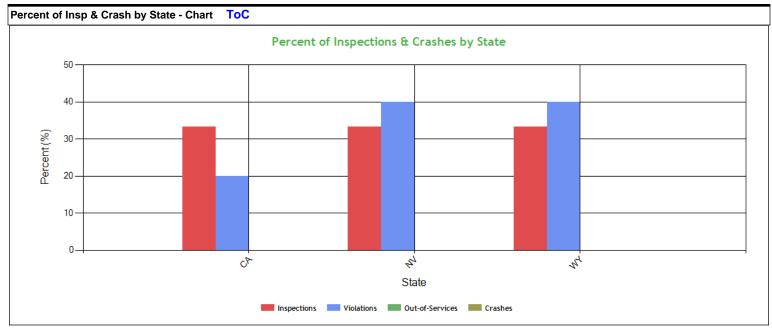






Inspection Violation % OOS Chronolog	2004	2000	2022	2024	2025
	2021	2022	2023	2024	2025
Total Violations	0	0	1	3	0
Total Out Of Services	0	0	0	0	0
%OOS Total Violations	0	0	0	0	0
Total Driver Violations	0	0	1	1	0
Total Driver Out Of Services	0	0	0	0	0
%OOS Driver Violations	0	0	0	0	0
Total PU Violations	0	0	1	3	0
otal PU Out Of Services	0	0	0	0	0
%OOS PU Violations	0	0	0	0	0
Total Trailer Violations	0	0	0	0	0
Total Trailer Out Of Services	0	0	0	0	0
%OOS Trailer Violations	0	0	0	0	0
Total Hazmat Violations	0	0	0	0	0
otal Hazmat Out Of Services	0	0	0	0	0
%OOS HazMat Violations	0	0	0	0	0





Percent of Insp	o & Crash by S	tate - Table ((based on Inspection data from the last 4 years) ToC								
Ctata	Inspe	ctions	Viola	tions	Out-of-S	Services	Crashes				
State	Total	Percent	Total	Percent	Total Percent		Total	Percent			
	3 100		5	100	0	100	0	100			
CA	1	33.3	1	20	0	0	0	0			
NV	1 33.3		2	40	0	0	0	0			
WY	1	33.3	2	40	0	0	0	0			

					Counts in	each State		
VIN	VIN Insp		CA		NV		WY	
			Insp	Viol Pts	Insp	Viol Pts	Insp	Viol Pts
TOTALS	3/ 15*	3/ 15**	1	0	1	4	1	11
1XKYDP9X4KJ278823	3	15	1	0	1	4	1	11

Violations By Unit Type ToC								
# of Violations: 4 Total Severity: 15 based on inspections in the last 2 years								
Violation Unit: Driver	# of Violations: 2	Total Severity: 5	% of Total: 33.33%					
Viol. Group: Dangerous Driving	# of Violations: 1	Total Severity: 5	% of Total: 33.33%					
Violation	Number of Occurences	Viol. Severity	Total Severity					
392.2SLLML:State/Local Laws - Failure to maintain lane	1	5	5					
Viol. Group: Not used in SMS Calculation	# of Violations: 1	Total Severity: 0	% of Total: 0%					
392.2:Operating a commercial motor vehicle not in accord	1	0	0					
/iolation Unit: Power Unit	# of Violations: 2	Total Severity: 10	% of Total: 66.67%					
Viol. Group: Lighting	# of Violations: 1	Total Severity: 6	% of Total: 40%					
Violation	Number of Occurences	Viol. Severity	Total Severity					
393.9ALHLI:LIGHTING - HEADLAMP(S) - ANY INOPERATIVE.	1	6	6					
Viol. Group: Inspection Reports	# of Violations: 1	Total Severity: 4	% of Total: 26.67%					



Carrier Software 1-800-646-5152 info@CarrierSoftware.com

396.17C:Operating a CMV without proof of a periodic inspec	1	4	4

Equipment Ownership ToCEquipment Ownership (based on MCS-150 dated 3/1/2024)									
	Trucks	Tractors	Trailers	Motor Coaches	Vans				
Owned	0	1	0	0	0				
Term Leased	0	0	0	0	0				
Trip Leased	0	0	3	0	0				
Total No.	0	1	3	0	0				

Equipment Details Power Units ToC									
VIN	Latest Insp Date	Year	Make	Model	Body Class	Body Type	Axles	Len	Fuel Type
1XKYDP9X4KJ2 78823	11/06/2024	2019	KENWORTH	T680	Truck-Tractor	-	-	-	Diesel
Equipment Details Trailers									
VIN	Latest Insp Date	Year	Make	Model	Body Class	Body Type	Axles	Len	Fuel Type
1JJV532D2FL86 7164	11/06/2024	2015	WABASH NATIONAL	Dry Van Duraplate	Trailer	Van Trailer	2	53	-
1UYVS2536EP9 47980	10/08/2024	2014	UTILITY	Utility Trailer Manufacturer	Trailer	Van Trailer	2	53	-
1JJV532D1NL30 7764	08/25/2023	2022	WABASH NATIONAL	FRP Drop Frame	Trailer	Van Trailer	2	53	-

/ehicle Age ToC							
Trailres Percentage	# Trailers	PU Percentage	# Power Units	Year			
33.33%	1	0.00%	0	2022			
0.00%	0	100.00%	1	2019			
33.33%	1	0.00%	0	2015			
33.33%	1	0.00%	0	2014			
_	1	0.00%	0 ata, see the live report for more option	2014			

States of Power Unit Registrations ToC			
State	CA	NV	WY
Number of Power Units	1	1	1

Equipment Acquisitions - Table ToC								
	Power Units inspected for 1st time in past 12 months	Power Units inspected for 1st time in past 24 months	Power Units inspected during entire date range		Trailers inspected for 1st time in past 12 months	Trailers inspected for 1st time in past 24 months	Trailers inspected during entire date range	
Unique VINs	1	1	1		2	3	3	
Unique License Plates	1	1	1		2	3	3	
License Plate States	1	1	1		1	2	2	



Driver Details ToCDriver Details (based on MCS-150 dated 3/1/2024)							
	Within 100 mi Beyond 100 mi TOTAL						
# Drivers Interstate	0	2	2				
# Drivers Intrastate	0	0	0				
TOTAL	TOTAL 0		/				
Avg. # Trip Lease Drivers/Mo: 0 # Drivers Grand Total: 2 # Drivers Commercially Licensed: 2							

Shared	VIN	Summary	ToC

No Data

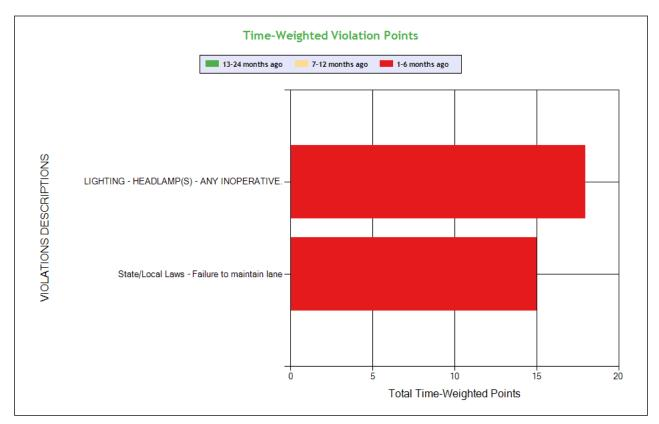
SHIPPERS DETAIL ToC based on Inspection results for the last 4 years

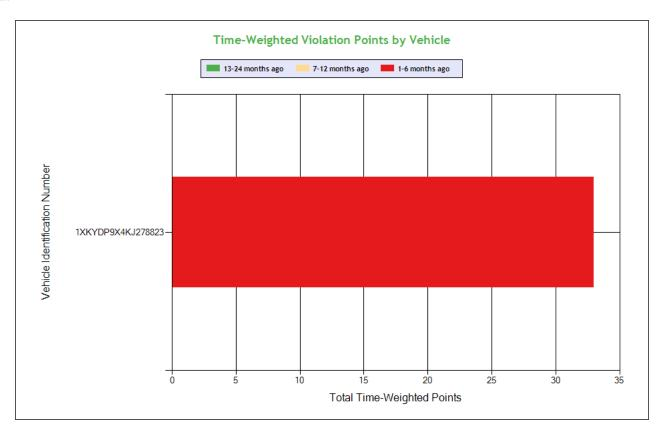
Shipper Name	Number of Inspections	Shipper Name	Number of Inspections
FCSD PARTS	1	PACIFIC COAST PRODUCERS	1
SHARP	1		



Carrier Underwriting Report Safety Summary ToC







See the Excel file for the complete analysis

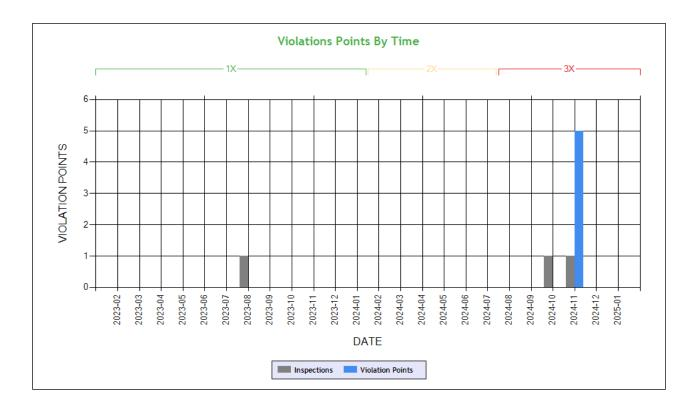
Violations is in (1-6/7-12/13-24mo)

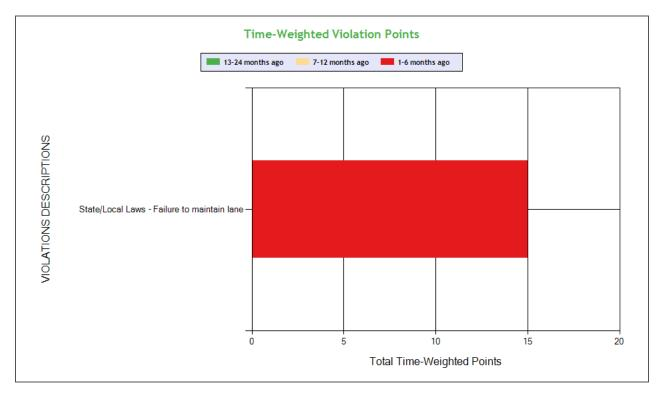
Shaded = Out Of Service Violation								
Violation Group			Lighting	Dangerous Driving				
Violation Description	Total Time- weighted Points by VIN	% of Total Time- weighted Points by VIN	LIGHTING - HEADLAMP(S) - ANY INOPERATIVE.	State/Local Laws - Failure to maintain lane				
Driver Resp			Yes	No				
Total Time-weighted Points			18	15				
% Total Time-Wt Pts			54.55	45.45				
1XKYDP9X4KJ278823	33	100	18 (1/0/0)	15 (1/0/0)				



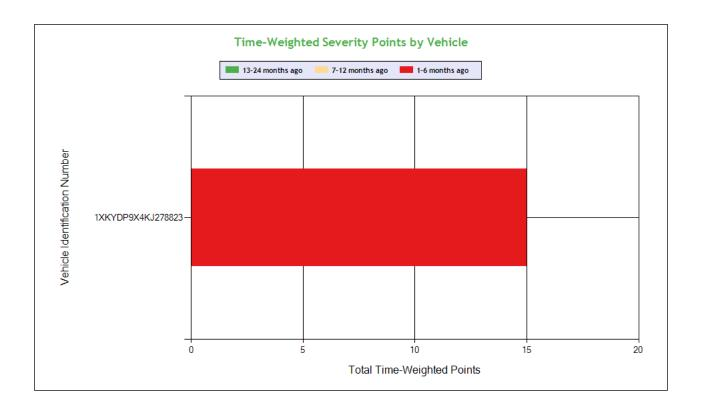
SAFETY ANALYSIS TOC

Unsafe Driving









See the Excel file for the complete analysis

Violations is in (1-6/7-12/13-24mo)

Shaded = Out Of Service Violation										
Violation Group			Dangerous Driving							
Violation Description	Total Time-weighted Points by VIN	% of Total Time- weighted Points by VIN	State/Local Laws - Failure to maintain lane							
Driver Resp			No							
Total Time-weighted Points			15							
% Total Time-Wt Pts			100							
1XKYDP9X4KJ278823	15	100	15 (1/0/0)							

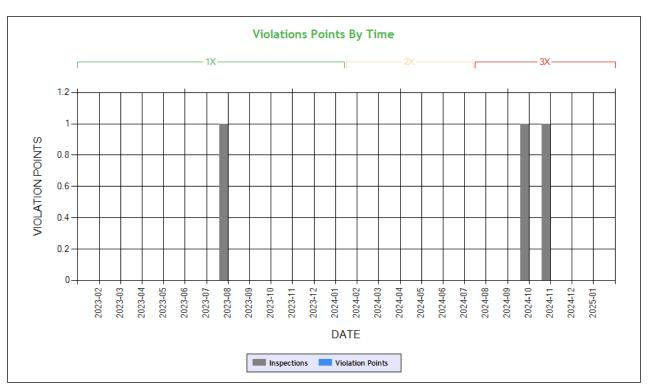
HOS Compliance

Time-Weighted Violation Points - no data available to draw a chart
Time-Weighted Severity Points by Vehicle - no data available to draw a chart

See the Excel file for the complete analysis

Violations is in (1-6/7-12/13-24mo)

Shaded = Out Of Service Violation								
Violation Group								
Violation Description	Total Time-weighted Points by VIN	% of Total Time-weighted Points by VIN						



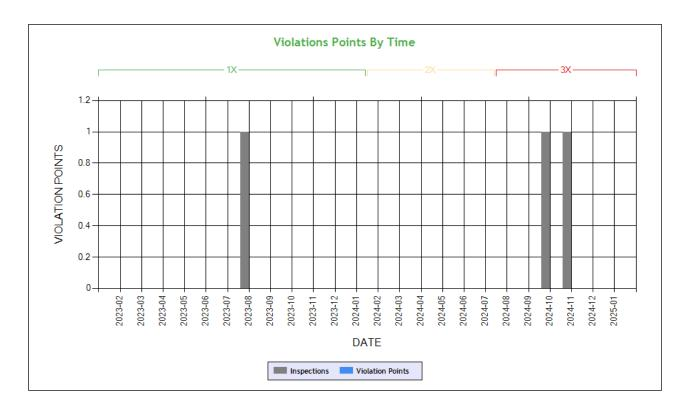


Carrier Software 1-800-646-5152 info@CarrierSoftware.com CONFIDENTIAL - Intended for use by Amerigo Insurance Agency - Date: 2/28/2025

SCORPIO XPRESS INC - DOT# 3823095 / MC1384081

Driver Resp	
Total Time-weighted Points	
% Total Time-Wt Pts	

Driver Fitness



Time-Weighted Violation Points - no data available to draw a chart
Time-Weighted Severity Points by Vehicle - no data available to draw a chart

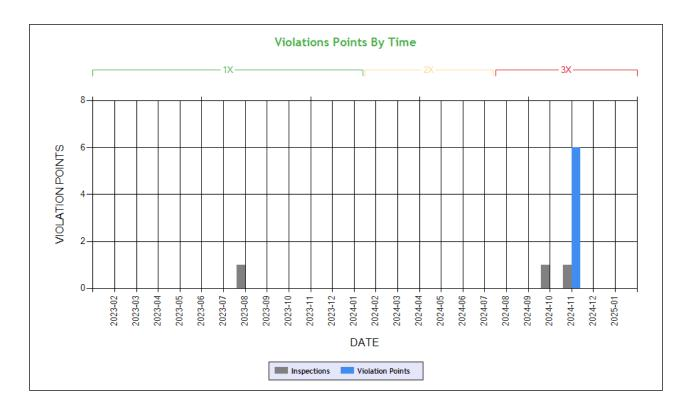
See the Excel file for the complete analysis

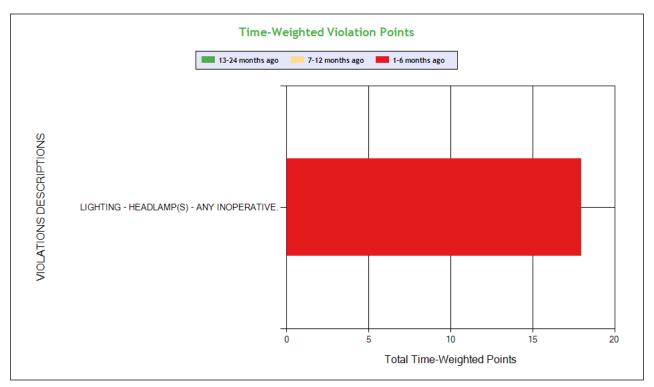
Violations is in (1-6/7-12/13-24mo)

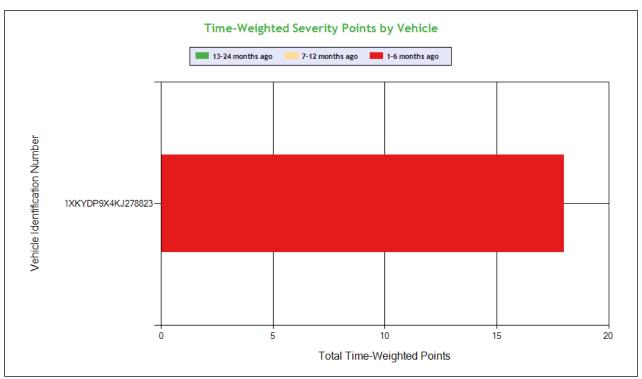
Shaded = Out Of Service Violation										
Violation Group										
Violation Description	Total Time-weighted Points by VIN	% of Total Time-weighted Points by VIN								
Driver Resp										
Total Time-weighted Points										
% Total Time-Wt Pts										



Vehicle Maintenance









Carrier Software 1-800-646-5152 info@CarrierSoftware.com CONFIDENTIAL - Intended for use by Amerigo Insurance Agency - Date: 2/28/2025

SCORPIO XPRESS INC - DOT# 3823095 / MC1384081

See the Excel file for the complete analysis

Violations is in (1-6/7-12/13-24mo)

Shaded = Out Of Service Violation									
Violation Group			Lighting						
Violation Description	Total Time-weighted Points by VIN	% of Total Time- weighted Points by VIN	LIGHTING - HEADLAMP(S) - ANY INOPERATIVE.						
Driver Resp			Yes						
Total Time-weighted Points			18						
% Total Time-Wt Pts			100						
1XKYDP9X4KJ278823	18	100	18 (1/0/0)						

COLOR CODED CRASH TABLE TOC

No crashes have been reported by the DOT on this Motor Carrier INSPECTIONS WITH SHARED EQUIPMENT:
No Data



LEGEND

Vehicle Information

Inspection for DOT # being analyzed

Inspection for Different DOT #

Crash Information for specific VIN

INSPECTION DETAILS for ALL Inspections

PDF shows the first 100 Power Unit & Trailer VINs with most recent inspections using data from the last 4 years

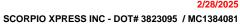
POWER	UNIT	Inspect	ions S	Section
-------	------	---------	--------	---------

VIN: 1XKYDP	9X4KJ278823		Un	it: Truck Tractor Year: 2019	Make: KENWORTH		
DOT No: 3823	095	Docket No: N	/IC1384081	Name: SCORPIO XPRESS INC	Inters	Interstate: Yes	
Date	Unit License	Unit Lic State	Violation Unit	Violation Description	Severity	oos	Citation
11/06/2024	YP49555	CA	1	393.9ALHLI - LIGHTING - HEADLAMP(S) - ANY INOPERATIVE.	6	No	
11/06/2024	YP49555	CA	D	392.2SLLML - State/Local Laws - Failure to maintain lane	5	No	WHP353284 <i>F</i> B
10/08/2024	YP49555	CA	1	396.17C - Operating a CMV without proof of a periodic inspection	4	No	
10/08/2024	YP49555	CA	D	395.8D5	0	No	
08/25/2023	YP49555	CA	D	392.2 - Operating a commercial motor vehicle not in accordance with the laws, ordinances, and regulations of the jurisdiction in which it is being operated - Unsafe Driving	0	No	
DOT No: 1506	989	Docket No: N	AC565290	Name: B&B TRANSPORT INC	Inters	state: Yes	
Date	Unit License	Unit Lic State	Violation Unit	Violation Description	Severity	oos	Citation
02/10/2020	XP28509	CA	-	-	-	-	-
06/14/2019	XP28509	CA	-	-	-	-	-

Date	Unit License	Unit Lic State	Violation Unit	Violation Description	Severity	oos	Citation
02/10/2020	XP28509	CA	-	-	-	-	-
06/14/2019	XP28509	CA	-	-	-	-	-
01/23/2019	XP28509	CA	-	-	-	-	-
10/23/2018	XP28509	CA	-	-	-	-	-
06/26/2018	XP28509	CA	1	396.3A1 - Inspection/repair and maintenance parts and accessories	2	No	
06/26/2018	XP28509	CA	D	391.41A - Driver not in possession of medical certificate	1	Yes	

TRAILER Inspections Section

VIN: 1XKYDPS	IN: 1XKYDP9X4KJ278823		Unit: Truck Tractor		Make: KENW	ORTH	
DOT No: 3823	095	Docket No: N	/IC1384081	Name: SCORPIO XPRESS INC	Inters	Interstate: Yes	
Date	Unit License	Unit Lic State	Violation Unit	Violation Description	Severity	oos	Citation
11/06/2024	YP49555	CA	1	393.9ALHLI - LIGHTING - HEADLAMP(S) - ANY INOPERATIVE.	6	No	
11/06/2024	YP49555	CA	D	392.2SLLML - State/Local Laws - Failure to maintain lane	5	No	WHP353284A B
10/08/2024	YP49555	CA	1	396.17C - Operating a CMV without proof of a periodic inspection	4	No	
10/08/2024	YP49555	CA	D	395.8D5	0	No	
08/25/2023	YP49555	CA	D	392.2 - Operating a commercial motor vehicle not in accordance with the laws, ordinances, and regulations of the jurisdiction in which it is being operated - Unsafe Driving	0	No	
DOT No: 1506989 Docket No: MC565290		AC565290	Name: B&B TRANSPORT INC	Inters	tate: Yes		





Carrier Software 1-800-646-5152 info@CarrierSoftware.com

Date	Unit License	Unit Lic State	Violation Unit	Violation Description	Severity	oos	Citation
02/10/2020	XP28509	CA	-	-	-	-	-
06/14/2019	XP28509	CA	-	-	-	-	-
01/23/2019	XP28509	CA	-	-	-	-	-
10/23/2018	XP28509	CA	-	-	-	-	-
06/26/2018	XP28509	CA	1	396.3A1 - Inspection/repair and maintenance parts and accessories	2	No	
06/26/2018	XP28509	CA	D	391.41A - Driver not in possession of medical certificate	1	Yes	

Inspection Summary By Month (based on inspections from the last 4 years) ToC											
Year-Month	Number of Inspections	Number of Power Units	Total Violations	Total OOS Inspections	Total Severity Points	Number of Crashes					
2024-11	1	1	3	0	11	0					
2024-10	1	1	2	0	4	0					
2023-08	1	1	1	0	0	0					
Note: The most recent mon	th's counts may not include a	Il the inspections for that mo	nth.								

VIN Inspection	Violation Deta	ils ToC							
# of VINs: 3 # of In	sp: 5 Severity Wei	ght: 25 Avg. Weight	VIN: 5.0 (based on	inspections in the la	ast 4 years, showing	top 50 VINs inspect	ed most recently)		
VIN 1JJV532	D2FL867164	# of Inspe	ections: 1	Total Se	verity: 6	Percentage of	Total: 24.00%	Avg. Weight Per	Inspection: 6.0
Inspection Date	Inspection ID	Inspection State	Location Description	Total Severity	# of Violations	Shipper Name	Inspection Level	Post Accident	Out of Service
11/06/2024	83095575	WY	ROADSIDE	6	1	FCSD PARTS	2	No	No
ВА	SIC	Unit '	Туре	Sev	erity	Descr	ription	Out of	Service
Vehicle Ma	aintenance	Semi 1	Γrailer		6		:LIGHTING - NY INOPERATIVE.	N	0
VIN 1XKYDP	9X4KJ278823	# of Inspe	ections: 3	Total Se	verity: 15	Percentage of	Total: 60.00%	Avg. Weight Per	Inspection: 5.0
Inspection Date	Inspection ID	Inspection State	Location Description	Total Severity	# of Violations	Shipper Name	Inspection Level	Post Accident	Out of Service
11/06/2024	83095575	WY	ROADSIDE	11	2	FCSD PARTS	2	No	No
ВА	SIC	Unit '	Туре	Sev	erity	Descr	ription	Out of	Service
Vehicle Ma	aintenance	Truck 1	Fractor	(6		:LIGHTING - NY INOPERATIVE.	N	0
Unsafe Driving		Truck Tractor		!	5		ate/Local Laws - naintain lane	N	0
Inspection Date	Inspection ID	Inspection State	Location Description	Total Severity	# of Violations	Shipper Name	Inspection Level	Post Accident	Out of Service
10/08/2024	82869741	NV	CHECK SITE - GARSON	4	2	PACIFIC COAST PRODUCERS	3	No	No
ВА	SIC	Unit Type		Severity		Description		Out of	Service
Vehicle Ma	aintenance	Truck 1	Truck Tractor		4		396.17C:Operating a CMV without proof of a periodic inspec		o
		Truck Tractor		(0	395.	.8D5	N	0
Inspection Date	Inspection ID	Inspection State	Location Description	Total Severity	# of Violations	Shipper Name	Inspection Level	Post Accident	Out of Service
08/25/2023	79527116	CA	DONNER PASS CVEF	0	1	SHARP	1	No	No
BASIC		Unit '	Туре	Sev	erity	Descr	iption	Out of	Service
Unsafe	Driving	Truck 1	Fractor		0		commercial motor t in accord	N	0
VIN 1UYVS2536EP947980		# of Inspe	ections: 1	Total Se	verity: 4	Percentage of	Total: 16.00%	Avg. Weight Per Inspection: 4.0	
Inspection Date	Inspection ID	Inspection State	Location Description	Total Severity	# of Violations	Shipper Name	Inspection Level	Post Accident	Out of Service
10/08/2024	82869741	NV	CHECK SITE - GARSON	4	1	PACIFIC COAST PRODUCERS	3	No	No
ВА	SIC	Unit '	Туре	Sev	erity	Descr	ription	Out of	Service
Vehicle Ma	aintenance	Semi 1	Frailer -	-	4		ng a CMV without riodic inspec	N	0



info@CarrierSoftware.com

Inspection History	ToC						
Inspection Date	Report Number	Report State	Plate Number	Plate State	Туре	Severity Weight	Time Weight
11/06/2024	TS1B000166	WY	YP49555	CA	Truck Tractor		3
1XKYDP9X4KJ278823 - Power Unit - Unsafe Driving Violation: 392.2SLLMLState/Local Laws - Failure to maintain lane						5	
1XKYDP9X4KJ278823 - Power Unit - Vehicle Maintenance Violation: 393.9ALHLILIGHTING - HEADLAMP(S) - ANY INOPERATIVE.						6	
10/08/2024	7301028241	NV	YP49555	CA	Truck Tractor		3
1XKYDP9X4KJ278823 - Power Unit - State/Local Laws Violation: 395.8D5						0	
1XKYDP9X4KJ278823 - Power Unit - Vehicle Maintenance Violation: 396.17COperating a CMV without proof of a periodic inspection						4	
08/25/2023	NDV8002527	CA	YP49555	CA	Truck Tractor		1
1XKYDP9X4KJ278823 - Power Unit - Unsafe Driving Violation: 392.2Operating a commercial motor vehicle not in accordance with the laws, ordinances, and regulations of the jurisdiction in which it is being operated - Unsafe Driving						0	
Only the first 20 inspections are shown. See the live report for more data.							

Page 26 © 2025 Carrier Software 1-800-646-5152 www.carriersoftware.com