

# **Table of Contents**

1. Overview	2. BASIC Scores History
3. BASIC Measures	4. KPI: BASIC Measures by Cargo Group
5. Estimated ISS Score	6. Investigation Results
7. Penalties History	8. Acute Critical Violations
9. Red Flag Violation Details	10. DOT Registration Information
11. DOT MCS-150 History	12. Crash Summary
13. Inspection Summary	14. KPI: Inspection Viol OOS Rates by Cargo Group
15. FHWA Registration Information	16. FHWA Insurance Information
17. FHWA Authorities	18. Severe Violations
19. Violation Report	20. Violation Summary
21. Violation Enforcement Chronology	22. Inspection Violations & OOS Counts
23. Radius Of Operation	24. Inspection & Crash Locations
25. Cargo Hot Spots	26. Inspection Violations & OOS Chronology
27. Percent of Insp & Crash by State	28. VIN Insp Summary by State
29. Violations By Unit Type	30. Equipment Ownership
31. Equipment Details	32. Vehicle Age
33. States of Power Unit Registrations	34. Equipment Acquisitions
35. Driver Details	36. Shared VIN Summary
37. Shipper Table	38. Safety Summary
39. Safety Details	40. Crash Detail Color Coded
41. Inspections with Shared Equipment	42. Inspection Tabular Details
43. Inspection Summary By Month	44. VIN Inspection Violation Details
45. Inspection History	



Business Address Contact Info FHWA Address Mailing Address

17715 ORCHID CREEK LN (281)-770-7571 17715 ORCHID CREEK LN 17715 ORCHID CREEK LN

HOUSTON, TX HOUSTON, TX,77084 HOUSTON, TX

77084 JAZTRUCKING04@GMAIL.COM **Phone:**(281)-770-7571 77084-3961

#### Overview ToC

**Operating Status:** AUTHORIZED FOR Property 4 other companies viewed this DOT in the past two months

Crash/PU ratio: 0.0%
Clean Inspection ratio: 25.0%

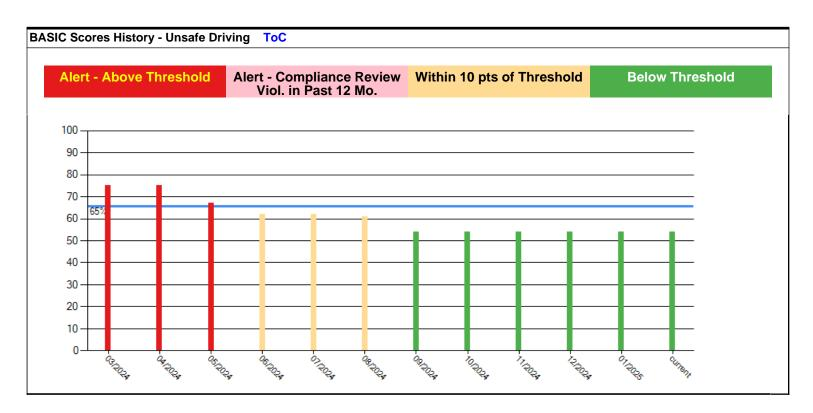
#### Estimated BASIC Scores (as of 2/28/2025)

	Unsafe Driving	Hours of Service			Vehicle Maintenance	HM Compliance	Crash
Relative Scores	54% Θ	0% ⊕	0% ○	0% ○	0% ⊕	0% ○	0% ○
Alert Status	No	No	No	No	No	No	No

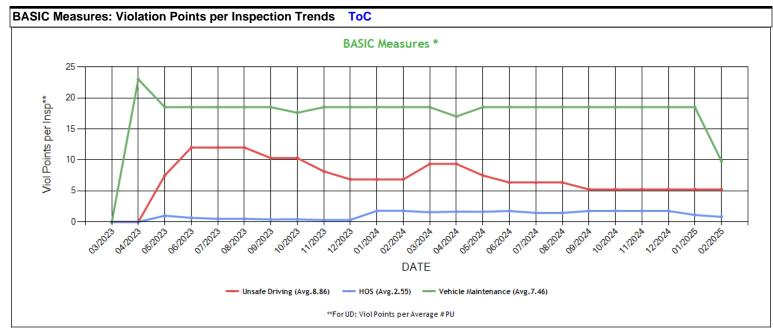


Estimated Inspection Selection System (ISS) Score: 1

**Category:** Pass



BASIC Scores History - Hours of Service ToC
There are no Scores for this BASIC
BASIC Scores History - Driver Fitness ToC
There are no Scores for this BASIC
BASIC Scores History - Controlled Substance ToC
There are no Scores for this BASIC
BASIC Scores History - Vehicle Maintenance ToC
There are no Scores for this BASIC
BASIC Scores History - Crash ToC
There are no Scores for this BASIC
BASIC Scores History - Hazmat ToC
There are no Scores for this BASIC



<sup>\*</sup> BASIC Measures are the absolute SMS scores that are compared within each Safety Event Group to determine the BASIC Score percentiles. Averages based on fleets with 1-5 power units.



info@CarrierSoftware.com

BASIC	Measures	s * - Tabl	e ToC												
UD-Unsafe	Driving, HOS	-Hours of Se	rvice, DF-Dri	ver Fitness,	CS-Controlle	d Substance	s, VM-Vehicle	e Maintenan	ce						
Date	UD Measure	UD AC	UD with Viol	HOS Measure	HOS AC	HOS with Viol	DF Measure	DF AC	DF with Viol	CS Measure	CS AC	CS with Viol	VM Measure	VM AC	VM with Viol
02/2025	5.24	N	3	0.81	N	2	0.00	N	0	0.00	N	0	9.80	N	3
01/2025	5.24	N	3	1.12	N	2	0.00	N	0	0.00	N	0	18.50	N	2
12/2024	5.24	Ν	3	1.77	Ν	2	0.00	Ν	0	0.00	Ν	0	18.50	Ν	2
11/2024	5.24	N	3	1.77	N	2	0.00	N	0	0.00	N	0	18.50	N	2
10/2024	5.24	N	3	1.77	N	2	0.00	N	0	0.00	N	0	18.50	N	2
09/2024	5.24	N	3	1.77	N	2	0.00	N	0	0.00	N	0	18.50	N	2
08/2024	6.36	N	3	1.45	N	2	0.00	N	0	0.00	N	0	18.50	N	2
07/2024	6.36	N	3	1.45	N	2	0.00	N	0	0.00	N	0	18.50	N	2
06/2024	6.36	N	3	1.76	N	2	0.00	N	0	0.00	N	0	18.50	N	2
05/2024	7.49	N	3	1.64	N	2	0.00	N	0	0.00	N	0	18.50	N	2
04/2024	9.36	N	3	1.66	N	2	0.00	N	0	0.00	N	0	17.00	N	2
03/2024	9.36	N	3	1.56	N	2	0.00	N	0	0.00	N	0	18.50	N	2
02/2024	6.86	N	2	1.78	N	2	0.00	N	0	0.00	N	0	18.50	N	2
01/2024	6.86	N	2	1.78	N	2	0.00	N	0	0.00	N	0	18.50	N	2
12/2023	6.86	N	2	0.33	N	1	0.00	N	0	0.00	N	0	18.50	N	2
11/2023	8.15	N	2	0.30	N	1	0.00	N	0	0.00	N	0	18.50	N	2
10/2023	10.30	N	2	0.42	N	1	0.00	N	0	0.00	N	0	17.60	N	2
09/2023	10.30	N	2	0.40	N	1	0.00	N	0	0.00	N	0	18.50	N	2
08/2023	12.00	N	2	0.50	N	1	0.00	N	0	0.00	N	0	18.50	N	2
07/2023	12.00	N	2	0.50	N	1	0.00	N	0	0.00	N	0	18.50	N	2
06/2023	12.00	N	2	0.66	N	1	0.00	N	0	0.00	N	0	18.50	N	2
05/2023	7.50	N	1	1.00	N	1	0.00	N	0	0.00	N	0	18.50	N	2
04/2023	0.00	N	0	0.00	N	0	0.00	N	0	0.00	N	0	23.00	N	1
03/2023	0.00	N	0	0.00	N	0	0.00	N	0	0.00	N	0	0.00	N	0
02/2023	0.00	N	0	0.00	N	0	0.00	N	0	0.00	N	0	0.00	N	0
01/2023	0.00	N	0	0.00	N	0	0.00	N	0	0.00	N	0	0.00	N	0
12/2022	0.00	N	0	0.00	N	0	0.00	N	0	0.00	N	0	0.00	N	0
11/2022	0.00	N	0	0.00	N	0	0.00	N	0	0.00	N	0	0.00	N	0
10/2022	0.00	N	0	0.00	N	0	0.00	N	0	0.00	N	0	0.00	N	0
09/2022	0.00	N	0	0.00	N	0	0.00	N	0	0.00	N	0	0.00	N	0
08/2022	0.00	N	0	0.00	N	0	0.00	N	0	0.00	N	0	0.00	N	0
07/2022	0.00	N	0	0.00	N	0	0.00	N	0	0.00	N	0	0.00	N	0
06/2022	0.00	N	0	0.00	N	0	0.00	N	0	0.00	N	0	0.00	N	0
05/2022	0.00	N	0	0.00	N	0	0.00	N	0	0.00	N	0	0.00	N	0
04/2022	0.00	N	0	0.00	N	0	0.00	N	0	0.00	N	0	0.00	N	0
03/2022	0.00	N	0	0.00	N	0	0.00	N	0	0.00	N	0	0.00	N	0
02/2022	0.00	N	0	0.00	N	0	0.00	N	0	0.00	N	0	0.00	N	0

<sup>\*</sup> BASIC Measures are the absolute SMS scores that are compared within each Safety Event Group to determine the BASIC Score percentiles.

KPI: BASIC Measures	KPI: BASIC Measures by Fleet Size and Cargo Group ToC													
Fleet Size: 1-5 PUs														
	Unsafe D	riving	Hours of	Service	Driver Fi					cle ance	HM Compliance		Crash	
Cargo Group (Companies)	Avg.	Comp. to Avg.	Avg.	Comp. to Avg.	Avg.	Comp. to Avg.	Avg.	Comp. to Avg.	Avg.	Comp. to Avg.	Avg.	Comp. to Avg.	Avg.	Comp. to Avg.
General Freight (482480)	0.78	Worse	0.23	Worse	0.20	Better	0.02	Better	1.90	Worse	0.01	Better	0.06	Better
JAZ TRUCKING INC	5.2	4	0.8	0.81		0.00		0	9.80	)	0.00	)	0.0	0

Estimated ISS Score: 1 Pass ToC About the Inspection Selection System



Date	Estimated ISS Score	Recommendation	Algorithm
02/28/2025	1	Pass	Safety Algorithm
01/31/2025	1	Pass	Safety Algorithm
12/27/2024	2	Pass	Safety Algorithm
11/29/2024	2	Pass	Safety Algorithm
10/25/2024	2	Pass	Safety Algorithm
09/27/2024	2	Pass	Safety Algorithm
08/30/2024	2	Pass	Safety Algorithm
07/26/2024	2	Pass	Safety Algorithm
06/28/2024	2	Pass	Safety Algorithm
05/31/2024	53	Optional Inspect	Safety Algorithm
04/26/2024	54	Optional Inspect	Safety Algorithm
03/29/2024	54	Optional Inspect	Safety Algorithm
02/23/2024	2	Pass	Safety Algorithm
01/26/2024	2	Pass	Safety Algorithm
12/29/2023	1	Pass	Safety Algorithm
11/24/2023	1	Pass	Safety Algorithm
10/27/2023	1	Pass	Safety Algorithm
09/29/2023	1	Pass	Safety Algorithm
08/25/2023	1	Pass	Safety Algorithm
07/28/2023	1	Pass	Safety Algorithm
06/30/2023	1	Pass	Safety Algorithm
05/26/2023	74	Optional Inspect	Insufficient Data Algorithm
04/28/2023	68	Optional Inspect	Insufficient Data Algorithm
03/31/2023	69	Optional Inspect	Insufficient Data Algorithm
02/24/2023	69	Optional Inspect	Insufficient Data Algorithm
01/27/2023	69	Optional Inspect	Insufficient Data Algorithm
12/30/2022	69	Optional Inspect	Insufficient Data Algorithm
11/25/2022	69	Optional Inspect	Insufficient Data Algorithm
10/28/2022	69	Optional Inspect	Insufficient Data Algorithm
09/30/2022	69	Optional Inspect	Insufficient Data Algorithm
08/26/2022	69	Optional Inspect	Insufficient Data Algorithm
07/29/2022	69	Optional Inspect	Insufficient Data Algorithm
06/24/2022	69	Optional Inspect	Insufficient Data Algorithn
05/27/2022	64	Optional Inspect	Insufficient Data Algorithn
04/29/2022	64	Optional Inspect	Insufficient Data Algorithn
03/25/2022	64	Optional Inspect	Insufficient Data Algorithm
02/25/2022	64	Optional Inspect	Insufficient Data Algorithm

Investigation Results ToC

No Investigations reported on FMCSA website

Penalties History ToC

There is a problem with the Penalties data on FMCSA website.

Acute Critical Violations (Based on Investigations as per CSA Methodology Appendix A) Too

No Data

No red flag violations in the last 24 months



DOT Registration Info	rmation: The following	information on this sp	pecific DOT # is from the	ne Federal DOT (as of (	Operating Authority			
DOT Registration: 02/21/20	022 Total Power Uni	ts: 3 Total T	rucks: 3 To	otal Trailers: 0 To	tal Passenger Vehicles: 0			
Status	Entity Type	Organization Type	Nation	Total Cars	Drivers / CDL Drivers			
A	С	-	US	0	3/3			
MCS-150 Date	Op Codes	Shipper Op Codes	Shipper HazMat Op Codes	Latest Review Type	Latest Review Document Number(Date)			
10/10/2023	А				()			
MCS-150 Mileage (Year)	S-150 Mileage (Year) Record Update Date		DOT Census Date	Recordable Accident Rate	Preventable Accident Rate			
560,000 (2022)	10/10/2023	N	02/21/2022	0%	0%			
MCS-151 Mileage	Safety Rating (Date)	SEA Accident	SEA Driver	SEA Vehicle	SEA Management			
0	None (None)	0%	0%	0%	0%			
Classificat	ion Codes	Cargo Carried (per MCS-150)						
Authorize	d-For-Hire	General Freight						

DOT MCS-150 History ToC (as of 07/09/2022 DOT census)									
Census Date	MCS-150 Date	MCS-150 Mileage	VMT Year	Power Units	Drivers	Trailers	Company Rep1	Company Rep2	Email
7/9/2022	6/30/2022	0		2	4	2	JASPREET KAUR		jaztrucking04@gmail.com
4/9/2022	3/25/2022	0		2	4	2	JASPREET KAUR		jaztrucking04@gmail.com
3/9/2022	3/1/2022	0		2	4	2	JASPREET KAUR		GURDEVTRUCKINGLLC@GMAIL. COM

Crash Summary Chart ToCcrashes Summary - Chart (based on all available crash data)

No Data

Crashes Summary - Table	(ba	sed on all a	available cr	ash data)	ToC					
	TOTAL	Last 6 months	7-12 months	13-18 months	19-24 months	25-30 months	30-36 months	37-41 months	42-48 months	Over 49 months
Total Reportable	0	0	0	0	0	0	0	0	0	0
Fatalities	0	0	0	0	0	0	0	0	0	0
Injuries	0	0	0	0	0	0	0	0	0	0
Tow Away	0	0	0	0	0	0	0	0	0	0
With Citations	0	0	0	0	0	0	0	0	0	0
Federal Recordable	0	0	0	0	0	0	0	0	0	0
Preventable	0	0	0	0	0	0	0	0	0	0
Crash per Pwr Unit	-	0.0%	0.0%	0.0%	0.0%	0.0%	0.0%	0.0%	0.0%	-

#### Inspection Summary ToC

The following inspection information is based on results for 24 months prior to: 03/31/2025. Please note that the total inspections number is not necessarily the total of the vehicle, driver and hazmat inspections, as one inspection may have included any combination of the below inspections.

Clease note that the total inspections number is not necessarily the total of the vehicle, driverand hazmat inspections, as one inspection may have included any combination of the below inspections: 8  Total Inspections: 0  Out of Service: 0  Out of Service: 0.00%  National Average: 25.43%  Difference: 41.24%  Difference: -6.7%  Difference: -2.98%				
not necessarily the total of the vehicle, driverand hazmat inspections, as one inspection may have included any combination of the below inspections)  Total Out of Service: 2  Total Out of Service: 0  Out of Service: 0.00%  National Average: 25.43%  Difference: 41.24%  National Average: 6.7%  Difference: -6.7%  Difference: -6.7%  Difference: -2.98%	Overall	Vehicle	Driver	Hazmat
Out of Service: 25% National Average: 21.23%	not necessarily the total of the vehicle, driverand hazmat inspections, as one inspection may have included any combination of the below inspections)  Total Inspections: 8 Total Out of Service: 2  Out of Service: 25%	Total Out of Service: 2 Out of Service: 66.67% National Average: 25.43%	Total Out of Service: 0 Out of Service: 0.00% National Average: 6.7%	Total Out of Service: 0 Out of Service: 0.00% National Average: 2.98%



KPI: Inspection Viol OOS F	KPI: Inspection Viol OOS Rates by Cargo Group ToC										
	OVE	RALL	VEH	VEHICLE		VER	HAZMAT				
Cargo Group	Average	Compared to Average	Average	Compared to Average	Average	Compared to Average	Average	Compared to Average			
General Freight	28.57%	3.57% Better		Worse	12.41%	Better	0.20%	Better			
JAZ TRUCKING INC	25.	25.00%		66.67%		0%		0%			

FHWA Regist	HWA Registration Information: The following data on this Motor Carrier is from the Federal Hwy Administration (as of 3/11/2025)												
Docket Number	DOT Number	Company Name	DBA Name	Address	City	State	Country	ZIP Code					
MC1386066	3825858	JAZ TRUCKING INC		17715 ORCHID CREEK LN	HOUSTON	TX	US	77084					
Phone Number	Fax Number	Mail Address	Mail City	Mail State	Mail Contry	Mail ZIP Code	Mail Phone Number	Mail Fax Number					
(281)-770-7571		17715 ORCHID CREEK LN	HOUSTON	TX	US	77084-3961							
Date of Last Change	Freight	Passenger	Household Goods	Active Authority	Pending Authority	Revocation Pending Authority							
3/11/2025	Υ	N	Υ	/ Common /	/ Common /	/ Common /							

Insurance Required (as of 03/11/2025) ToC												
Docket Number	Insurance Type	Insurance Required	Insurance on File									
MC1386066	BIPD	\$750k	\$750k									
MC1386066	Cargo	Yes	No									
MC1386066	Bond	No	No									

Active / Pe	nding Ir	surance	(as of 03/11/2025)							
Docket Number	Form	Type Insurance Carrier		Policy/Suret y	Coverage From	Coverage To	Required	On File	Effective Date	Cancel Date
MC1386066	91X		CLEAR SPRING PROPERTY AND CASUALTY COMPANY	CAM000656	\$0k	\$750k	\$750k	\$750k	04/04/2023	04/04/2025

Insurance H	Insurance History (as of 03/11/2025)													
Docket Number	Form	Туре	Insurance Carrier	Policy/Surety	Coverage From	Coverage To	Effective Date From	Effective Date To						
MC1386066	91X		TRISURA SPECIALTY INSURANCE COMPANY	TRI21L5167	\$0k	\$750k	04/04/2022	04/04/2023 Cancelled						

FHWA Authoritie	es (as of 03/11/2	2025) <b>ToC</b>						
Docket#	L&I Name	Name Active Authority Inactive		Pending Authority	Revocation Pending Authority	Freight	Passenger	Household Goods
MC1386066	JAZ TRUCKING INC	Common /		Common /	Common /	Yes	No	Yes



Authority History (as of 03/	11/2025)											
Docket Number	Docket Number Sub Auth Type Original Action Disposition											
MC1386066		COMMON	INVOLUNTARY REVOCATION 3/8/2023 12:00:00 AM	DISCONTINUED REVOCATION 4/4/2023 12:00:00 AM								
MC1386066		COMMON	GRANTED 4/6/2022 12:00:00 AM									
MC1386066		COMMON	DISMISSED 4/4/2022 12:00:00 AM									

Severe Violations (i.e. those with >= 8 points) - Chart ToC

No Data

Severe Violations (i.e. those with >= 8 points) - Table

No Data

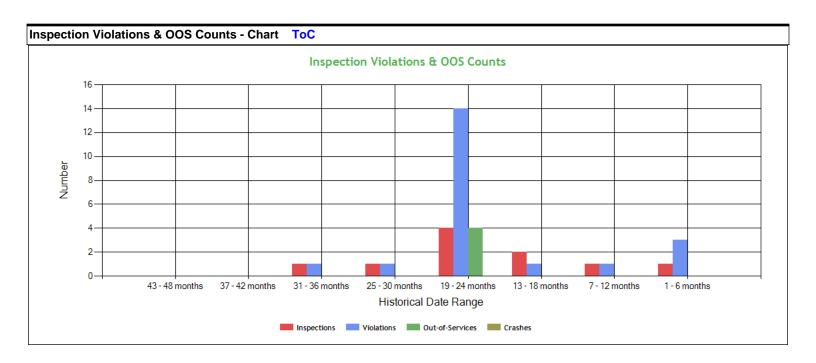
Inspection Date	Inspection State	BASIC	Violation Description	oos	VIN	Severity Points
02/06/2025	TX	-	392.2RG - State vehicle registration or License Plate violation	No	1JJV532B2FL868734	0
02/06/2025	TX	Vehicle Maintenance	396.17C - Operating a CMV without proof of a periodic inspection	No	3HSDZAPR6KN757083	4
02/06/2025	TX	-	392.2RG - State vehicle registration or License Plate violation	No	3HSDZAPR6KN757083	0
03/08/2024	NJ	Unsafe Driving	392.2LV - Lane Restriction violation	No	1XKYD49X3PJ262263	3
12/30/2023	LA	Hours-Of- Service	395.8E - False report of drivers record of duty status	No	1XKYD49X3PJ262263	7
06/20/2023	PA	Unsafe Driving	392.2LV - Lane Restriction violation	No	3AKJGNDV1PDUM6753	3
05/17/2023	PA	Vehicle Maintenance	393.9BRKLAMP - Inoperative Brake Lamps	Yes	1UYVS25359U549313	6
05/17/2023	PA	Vehicle Maintenance	393.45B2UV - Brake Hose or Tubing Chafing and/or Kinking Under Vehicle	Yes	1UYVS25359U549313	4
05/17/2023	PA	-	392.2RG - State vehicle registration or License Plate violation	No	1UYVS25359U549313	0
05/17/2023	7/17/2023 PA Hours-Of- Service		395.24C2III - Driver failed to manually add shipping document number	No	1XKYD49X3PJ262263	1
05/17/2023	PA	Hours-Of- Service	395.8 - Driver record of duty status (general/form and manner)	No	1XKYD49X3PJ262263	1
05/17/2023	PA	Unsafe Driving	392.2 - Operating a commercial motor vehicle not in accordance with the laws, ordinances, and regulations of the jurisdiction in which it is being operated - Unsafe Driving	No	1XKYD49X3PJ262263	0
04/04/2023	LA	Vehicle Maintenance	392.9A2 - Failing to secure vehicle equipment	Yes	1UYVS25359U549313	1
04/04/2023	LA	Vehicle Maintenance	393.53B - Automatic brake adjuster CMV manufactured on or after 10/20/1994 - air brake	No	1UYVS25359U549313	4
04/04/2023	LA	Vehicle Maintenance	396.3A1BOS - BRAKES OUT OF SERVICE: The number of defective brakes is equal to or greater than 20 percent of the service brakes on the vehicle or combination	Yes	1UYVS25359U549313	0
04/04/2023	LA	Vehicle Maintenance	396.17C - Operating a CMV without proof of a periodic inspection	No	1UYVS25359U549313	4
04/04/2023	LA	Vehicle Maintenance	393.47E - Clamp/Roto-Chamber type brake(s) out of adjustment	No	1UYVS25359U549313	4
04/04/2023	<u> </u>		396.17C - Operating a CMV without proof of a periodic inspection	No	5KJJBHDR5NLNK7711	4
04/04/2023	LA	Vehicle Maintenance	393.95F - No / insufficient warning devices	No	5KJJBHDR5NLNK7711	2
09/23/2022	TX	-	392.2SLLS1 - State/Local Laws - Speeding 1-5 Miles Per Hour Over The Speed Limit	No	5KJJBHDR5NLNK7711	0



BASIC	Violation Group	Code	Description	# of Violations	# of OOS Violations	Severity Points
Hours-Of-Service (HOS) Compliance	False Log	395.8E	False report of drivers record of duty status	1	0	7
Vehicle Maintenance	Lighting	393.9BRKLAMP	Inoperative Brake Lamps	1	1	6
Vehicle Maintenance	Brakes, All Others	393.45B2UV	Brake Hose or Tubing Chafing and/or Kinking Under Vehicle	1	1	4
Vehicle Maintenance	Inspection Reports	396.17C	Operating a CMV without proof of a periodic inspection	3	0	4
Vehicle Maintenance	Brakes, All Others	393.53B	Automatic brake adjuster CMV manufactured on or after 10/20/1994 - air brake	1	0	4
Vehicle Maintenance	Brakes Out of Adjustment	393.47E	Clamp/Roto-Chamber type brake(s) out of adjustment	1	0	4
Unsafe Driving	Misc Violations	392.2LV	Lane Restriction violation	2	0	3
Vehicle Maintenance	Vehicle Maintenance Emergency Equipment		No / insufficient warning devices	1	0	2
Hours-Of-Service (HOS) Compliance	Other Log/Form & Manner	395.8	Driver record of duty status (general/form and manner)	1	0	1
Hours-Of-Service (HOS) Compliance		395.24C2III	Driver failed to manually add shipping document number	1	0	1
Vehicle Maintenance	General Securement	392.9A2	Failing to secure vehicle equipment	1	1	1
Vehicle Maintenance	Not used in SMS Calculation	396.3A1BOS	BRAKES OUT OF SERVICE: The number of defective brakes is equal to or greater than 20 percent of the service brakes on the vehicle or combination	1	1	0
Unsafe Driving	Not used in SMS Calculation	392.2	Operating a commercial motor vehicle not in accordance with the laws, ordinances, and regulations of the jurisdiction in which it is being operated - Unsafe Driving	1	0	0
	Not used in SMS Calculation	392.2RG	State vehicle registration or License Plate violation	3	0	0



Violation Enforcement Chronology - Table	ToC				
	2021	2022	2023	2024	2025
Traffic Enforcement	0	4	14	2	0
Size/Weight Enforcement	0	0	0	0	0
HazMat Placard Required	0	0	0	0	0
Post Accident	0	0	0	0	0
Controlled Substance/Alcohol	0	0	0	0	0

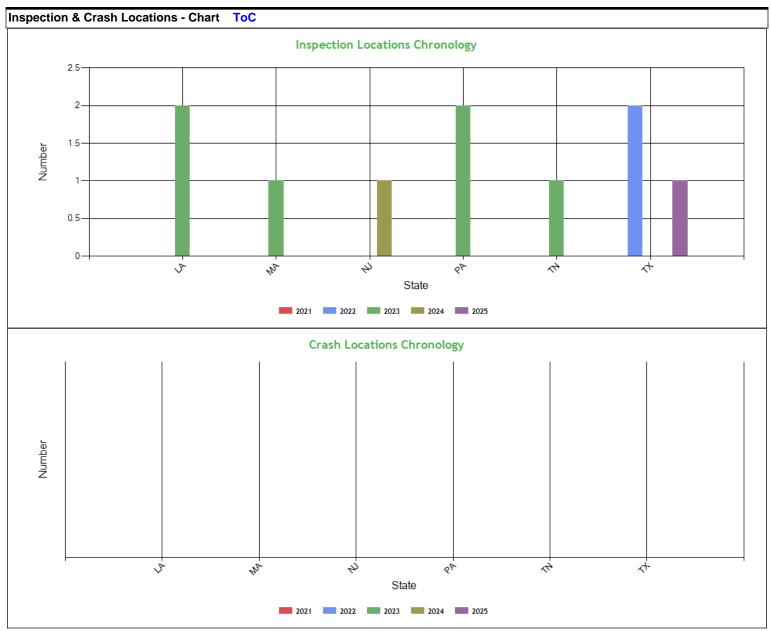




Inspection Violations & O	OS Counts - Table ToC			
Date Range	Inspections	Violations	Out-of-Services	Crashes
TOTAL	10	21	4	0
1 - 6 months	1	3	0	0
7 - 12 months	1	1	0	0
13 - 18 months	2	1	0	0
19 - 24 months	4	14	4	0
25 - 30 months	1	1	0	0
31 - 36 months	1	1	0	0
37 - 42 months	0	0	0	0
43 - 48 months	0	0	0	0

Radius of Ope	Radius of Operation (based on Inspections and Crashes during the past 3 years) ToC													
	Total Drive between 0 and 50 miles radius miles radius Drive between 0 Drive b													
Power Units (i.e. unique VINs)	5	1	1	1	0	0	0	2						
Percent	100%	20%	20%	20%	0%	0%	0%	40%						



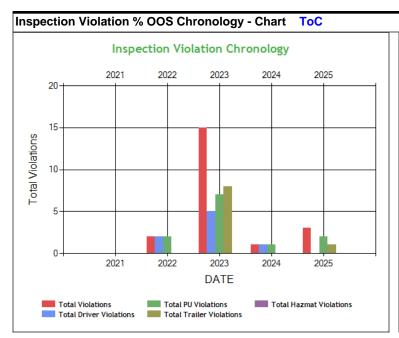


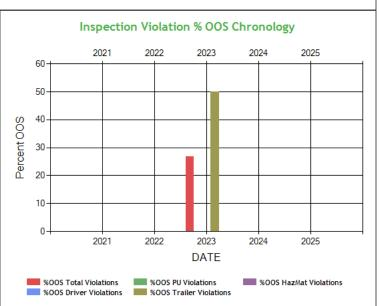
Insped	ction &	Crash	ı Loca	tions -	Table	ToC														
01.11		In	spection	าร		Violations				Out-of-Services					Crashes					
State	2021	2022	2023	2024	2025	2021	2022	2023	2024	2025	2021	2022	2023	2024	2025	2021	2022	2023	2024	2025
TOTA L	0	2	6	1	1	0	2	15	1	3	0	0	4	0	0	0	0	0	0	0
LA	0	0	2	0	0	0	0	8	0	0	0	0	2	0	0	0	0	0	0	0
MA	0	0	1	0	0	0	0	0	0	0	0	0	0	0	0	0	0	0	0	0
NJ	0	0	0	1	0	0	0	0	1	0	0	0	0	0	0	0	0	0	0	0
PA	0	0	2	0	0	0	0	7	0	0	0	0	2	0	0	0	0	0	0	0
TN	0	0	1	0	0	0	0	0	0	0	0	0	0	0	0	0	0	0	0	0
TX	0	2	0	0	1	0	2	0	0	3	0	0	0	0	0	0	0	0	0	0



Hot Spo	Hot Spot Summary ToC														
Year													Levels 1 - 5 %		
2025	February (Partial)	0	0.00%	0	0.00%	0	0.00%	1	100.00%	0	0.00%	0	0.00%	1	100.00%
Totals		0	0.00%	0	0.00%	0	0.00%	1	100.00%	0	0.00%	0	0.00%	1	100.00%

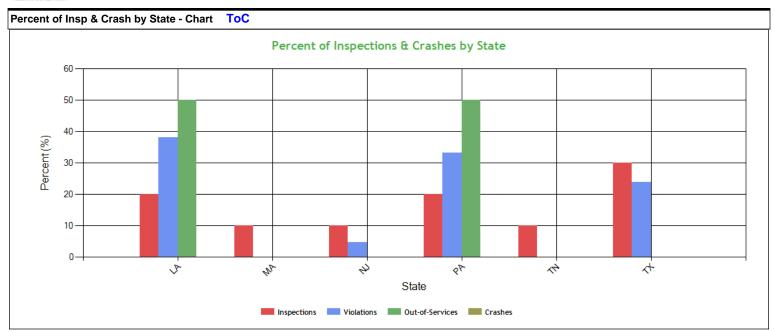
Hot Spot Analysis	Hot Spot Analysis									
State	County	Level	Count	Percentage						
TX	Armstrong	2	1	100.00%						
Report generated using the last 12 full mo	nths of inspection data									





Inspection Violation % OOS Chronology - Ta	ible ToC				
	2021	2022	2023	2024	2025
Total Violations	0	2	15	1	3
Total Out Of Services	0	0	4	0	0
%OOS Total Violations	0	0	26.67	0	0
Total Driver Violations	0	2	5	1	0
Total Driver Out Of Services	0	0	0	0	0
%OOS Driver Violations	0	0	0	0	0
Total PU Violations	0	2	7	1	2
Total PU Out Of Services	0	0	0	0	0
%OOS PU Violations	0	0	0	0	0
Total Trailer Violations	0	0	8	0	1
Total Trailer Out Of Services	0	0	4	0	0
%OOS Trailer Violations	0	0	50.0	0	0
Total Hazmat Violations	0	0	0	0	0
Total Hazmat Out Of Services	0	0	0	0	0
%OOS HazMat Violations	0	0	0	0	0





Percent of Ins	p & Crash by S	tate - Table (	based on Inspe	ction data from	the last 4 year	rs) ToC			
84.44	Inspections		Viola	Violations		Services	Crashes		
State	Total	Percent	Total	Percent	Total	Percent	Total	Percent	
	10	100	21	100	4	100	0	100	
LA	2	20	8	38.1	2	50	0	0	
MA	1	10	0	0	0	0	0	0	
NJ	1	10	1	4.8	0	0	0	0	
PA	2	20	7	33.3	2	50	0	0	
TN	1	10	0	0 0		0	0	0	
TX	3	30	5	23.8	0	0	0	0	

VIN Insp Summary by Sta	te (basec	l on inspe	ction fro	m the las	t 2 years	) ToC								
								Counts in	each State	)				
VIN	Insp	Viol Pts	Т	x	L	.Α	P	A	N	IA		IJ	T	ΓN
			Insp	Viol Pts	Insp	Viol Pts	Insp	Viol Pts	Insp	Viol Pts	Insp	Viol Pts	Insp	Viol Pts
TOTALS	28/ 72*	10/ 48**	3	4	2	26	2	15	1	0	1	3	1	0
1XKYD49X3PJ262263	4	12	0	0	1	7	1	2	1	0	1	3	0	0
1JJV532B5FL868789	2	0	0	0	0	0	0	0	1	0	0	0	1	0
1UYVS25359U549313	2	23	0	0	1	13	1	10	0	0	0	0	0	0
3AKJGNDV1PDUM6753	2	3	0	0	0	0	1	3	0	0	0	0	1	0
5KJJBHDR5NLNK7711	2	6	1	0	1	6	0	0	0	0	0	0	0	0
1JJV532B2FL868734	1	0	1	0	0	0	0	0	0	0	0	0	0	0
3AKJGLD50GSGU7188	1	0	1	0	0	0	0	0	0	0	0	0	0	0
3HSDZAPR6KN757083	1	4	1	4	0	0	0	0	0	0	0	0	0	0

<sup>\*&</sup>lt;Total number of inspections for these 8 VIN(s)>/n<Total number of inspections for these 6 state(s)>

<sup>\*\*&</sup>lt;Total severity sum for these 8 VIN(s)>/n<Total severity sum for these 6 state(s)>

Viola	tions	Ry I	Init	Type	ToC

# of Violations: 19 Total Severity: 48 based on inspections in the last 2 years



Violation Unit: Driver	# of Violations: 6	Total Severity: 15	% of Total: 31.25%
Viol. Group: False Log	# of Violations: 1	Total Severity: 7	% of Total: 14.58%
Violation	Number of Occurences	Viol. Severity	Total Severity
395.8E:False report of drivers record of duty status	1	7	7
Viol. Group: Misc Violations	# of Violations: 2	Total Severity: 6	% of Total: 12.5%
392.2LV:Lane Restriction violation	2	3	6
Viol. Group: None	# of Violations: 1	Total Severity: 1	% of Total: 2.08%
395.24C2III:Driver failed to manually add shipping document nu	1	1	1
Viol. Group: Other Log/Form & Manner	# of Violations: 1	Total Severity: 1	% of Total: 2.08%
395.8:Driver record of duty status (general/form and ma	1	1	1
Viol. Group: Not used in SMS Calculation	# of Violations: 1	Total Severity: 0	% of Total: 0%
392.2:Operating a commercial motor vehicle not in accord	1	0	0
iolation Unit: Power Unit	# of Violations: 4	Total Severity: 10	% of Total: 20.83%
Viol. Group: Inspection Reports	# of Violations: 2	Total Severity: 8	% of Total: 16.67%
Violation	Number of Occurences	Viol. Severity	Total Severity
396.17C:Operating a CMV without proof of a periodic inspec	2	4	8
Viol. Group: Emergency Equipment	# of Violations: 1	Total Severity: 2	% of Total: 4.17%
393.95F:No / insufficient warning devices	1	2	2
Viol. Group: Not used in SMS Calculation	# of Violations: 1	Total Severity: 0	% of Total: 0%
392.2RG:State vehicle registration or License Plate violat	1	0	0
iolation Unit: Trailer	# of Violations: 9	Total Severity: 23	% of Total: 47.92%
Viol. Group: Brakes All Others	# of Violations: 2	Total Severity: 8	% of Total: 16.67%
Violation	Number of Occurences	Viol. Severity	Total Severity
393.45B2UV:Brake Hose or Tubing Chafing and/or Kinking Under	1	4	4
393.53B:Automatic brake adjuster CMV manufactured on or af	1	4	4
Viol. Group: Lighting	# of Violations: 1	Total Severity: 6	% of Total: 12.5%
393.9BRKLAMP:Inoperative Brake Lamps	1	6	6
Viol. Group: Brakes Out of Adjustment	# of Violations: 1	Total Severity: 4	% of Total: 8.33%
393.47E:Clamp/Roto-Chamber type brake(s) out of adjustment	1	4	4
Viol. Group: Inspection Reports	# of Violations: 1	Total Severity: 4	% of Total: 8.33%
396.17C:Operating a CMV without proof of a periodic inspec	1	4	4
Viol. Group: General Securement	# of Violations: 1	Total Severity: 1	% of Total: 2.08%
392.9A2:Failing to secure vehicle equipment	1	1	1
Viol. Group: Not used in SMS Calculation	# of Violations: 3	Total Severity: 0	% of Total: 0%
392.2RG:State vehicle registration or License Plate violat	2	0	0
396.3A1BOS:BRAKES OUT OF SERVICE: The number of defective bra	1	0	0

<b>Equipment Owne</b>	rship ToCEquipment	Ownership (based on MCS-150	) dated 10/10/2023)		
	Trucks	Tractors	Trailers	Motor Coaches	Vans
Owned	0	3	0	0	0
Term Leased	0	0	0	0	0
Trip Leased	0	0	0	0	0
Total No.	0	3	0	0	0

Equipment D	etails Power l	Jnits ToC								
VIN	Latest Insp Date	Year	Make	Model	Body Class	Body Type	Axles	Len	Fuel Type	
3HSDZAPR6KN 757083	02/06/2025	2019	INTERNATIONA L	LT625	Truck-Tractor	-	-	-	Diesel	
1XKYD49X3PJ2 62263	03/08/2024	2023	KENWORTH	T680	Truck-Tractor	-	-	-	-	
3AKJGNDV1PD UM6753	07/11/2023	2023	FREIGHTLINER	SD122	Truck-Tractor	-	-	-	-	
5KJJBHDR5NL NK7711	04/04/2023	2022	WESTERN STAR	5700	Truck-Tractor	-	-	-	-	
3AKJGLD50GS GU7188	06/02/2022	2016	FREIGHTLINER	Cascadia	Truck-Tractor	-	-	-	Diesel	
Equipment D	Equipment Details Trailers									
VIN	Latest Insp Date	Year	Make	Model	Body Class	Body Type	Axles	Len	Fuel Type	



1JJV532B2FL86 8734	02/06/2025	2015	WABASH NATIONAL	Refrigerated Van	Trailer	Van Trailer	2	53	-
1JJV532B5FL86 8789	03/08/2024	2015	WABASH NATIONAL	Refrigerated Van	Trailer	Van Trailer	2	53	-
1UYVS2539GU4 52001	06/20/2023	2016	UTILITY	Utility Trailer Manufacturer	Trailer	Van Trailer	2	53	-
1UYVS25359U5 49313	05/17/2023	2009	UTILITY	Utility Trailer Manufacturer	Trailer	Van Trailer	2	53	-

Year	# Power Units	PU Percentage	# Trailers	Trailres Percentage
2023	2	50.00%	0	0.00%
2022	1	25.00%	0	0.00%
2019	1	25.00%	0	0.00%
2016	0	0.00%	1	25.00%
2015	0	0.00%	2	50.00%
2009	0	0.00%	1	25.00%

States of Power Unit Registrations ToC						
State	LA	MA	NJ	PA	TN	TX
Number of Power Units	2	1	1	2	1	3

<b>Equipment Acquisitions</b>	Equipment Acquisitions - Table ToC											
	Power Units inspected for 1st time in past 12 months	Power Units inspected for 1st time in past 24 months	Power Units inspected during entire date range		Trailers inspected for 1st time in past 12 months	Trailers inspected for 1st time in past 24 months	Trailers inspected during entire date range					
Unique VINs	1	4	5		1	4	4					
Unique License Plates	1	4	5		1	4	4					
License Plate States	1	1	1		1	3	3					

Driver Details ToCDriver Details (based on MCS-150 dated 10/10/2023)										
	Within 100 mi	Beyond 100 mi	TOTAL							
# Drivers Interstate	# Drivers Interstate 0		3							
# Drivers Intrastate	0	0	0							
TOTAL	0	3	/							
Avg. # Trip Lease Drivers/Mo: 0 # Drivers Grand Total: 3 # Drivers Commercially Licensed: 3										

Shared	VIN	Summary	ToC

No Data

Page 17 © 2025 Carrier Software 1-800-646-5152 www.carriersoftware.com



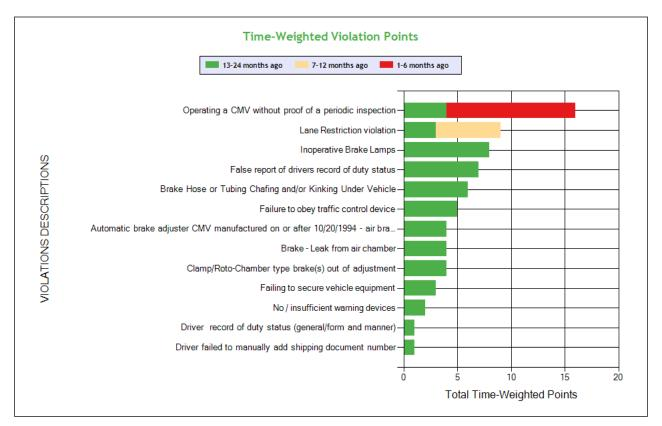
# SHIPPERS DETAIL ToC based on Inspection results for the last 4 years

Shipper Name	Number of Inspections	Shipper Name	Number of Inspections		
No Shipper listed	5	GARDEN STATE COLD STORAGE	1		
ICU MEDICAL	1	JAZ TRUCKING INC	1		
SES FOAM	1	STATE ST PRODUCE	1		

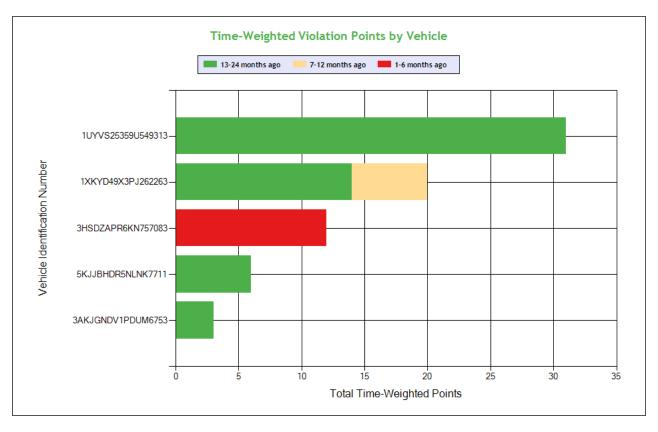


#### Carrier Underwriting Report Safety Summary ToC









# See the Excel file for the complete analysis

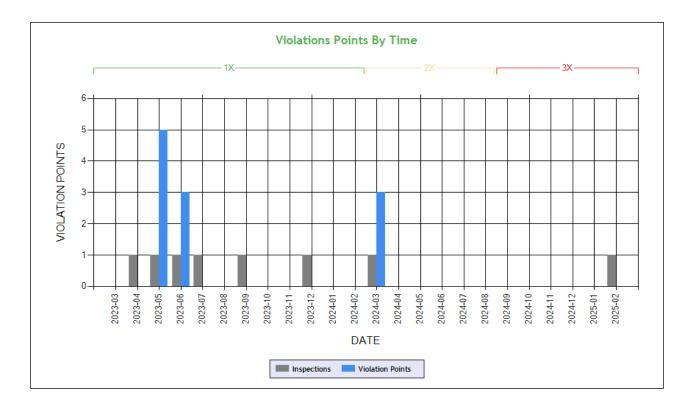
# # Violations is in (1-6/7-12/13-24mo)

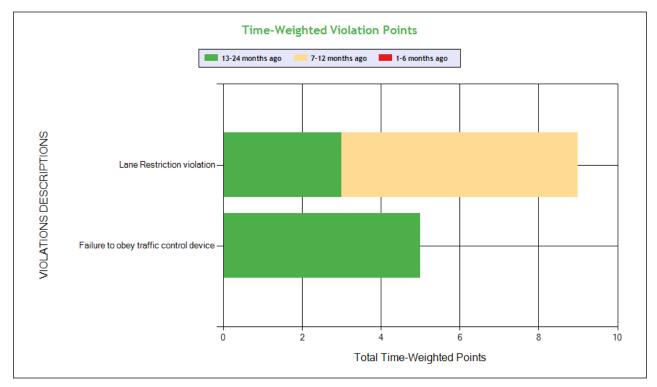
	Shaded = Out Of Service Violation												
Violation Group			Inspection Reports	Misc Violations	Lighting	False Log	Brakes, All Others	Dangerous Driving	Brakes All Others	Brakes Out of Adjustment	Brakes, All Others	General Securement	
Violation Description	Total Time- weight ed Points by VIN	% of Total Time- weight ed Points by VIN	Operating a CMV without proof of a periodic inspection	Lane Restriction violation	Inoperative Brake Lamps	False report of drivers record of duty status	Brake Hose or Tubing Chafing and/or Kinking Under Vehicle	Failure to obey traffic control device	Brake - Leak from air chamber	Clamp/Roto- Chamber type brake(s) out of adjustment	Automatic brake adjuster CMV manufactured on or after 10/20/1994 - air brake	Failing to secure vehicle equipment	
Driver Resp			No	Yes	Yes	Yes	No	Yes	Yes	No	No	Yes	
Total Time-weighted Points			16	9	8	7	6	5	4	4	4	3	
% Total Time-Wt Pts			22.22	12.50	11.11	9.72	8.33	6.94	5.56	5.56	5.56	4.17	
1UYVS25359U549313	31	43.06			8 (0/0/1)		6 (0/0/1)		4 (0/0/1)	4 (0/0/1)	4 (0/0/1)	3 (0/0/1)	
1XKYD49X3PJ262263	20	27.78		6 (0/1/0)		7 (0/0/1)		5 (0/0/1)					
3HSDZAPR6KN757083	12	16.67	12 (1/0/0)										
5KJJBHDR5NLNK7711	6	8.33	4 (0/0/1)										
3AKJGNDV1PDUM6753	3	4.17		3 (0/0/1)									



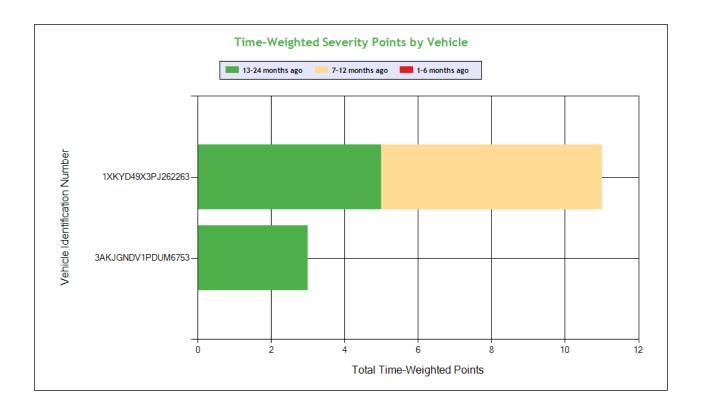
#### SAFETY ANALYSIS TOC

#### **Unsafe Driving**







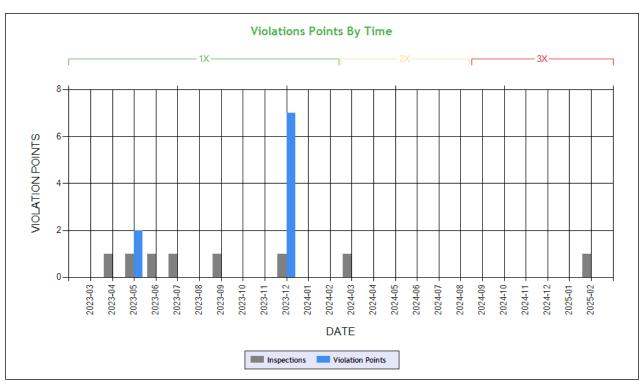


# See the Excel file for the complete analysis

#### # Violations is in (1-6/7-12/13-24mo)

Shaded = Out Of Service Violation										
Violation Group			Misc Violations	Dangerous Driving						
Violation Description	Total Time- weighted Points by VIN	% of Total Time- weighted Points by VIN	Lane Restriction violation	Failure to obey traffic control device						
Driver Resp			Yes	Yes						
Total Time-weighted Points			9	5						
% Total Time-Wt Pts			64.29	35.71						
1XKYD49X3PJ262263	11	78.57	6 (0/1/0)	5 (0/0/1)						
3AKJGNDV1PDUM6753	3	21.43	3 (0/0/1)							

#### **HOS Compliance**

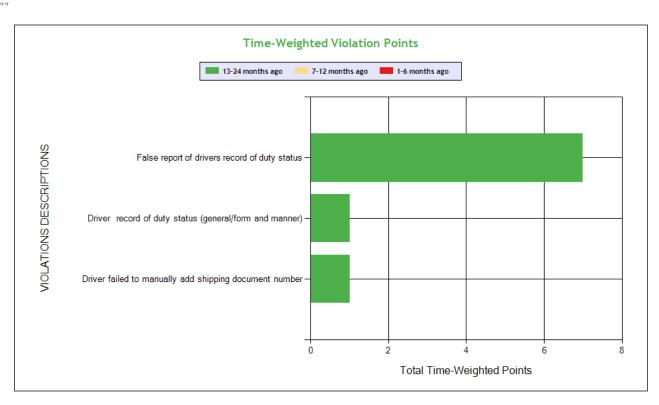




Carrier Software
1-800-646-5152
info@CarrierSoftware.com

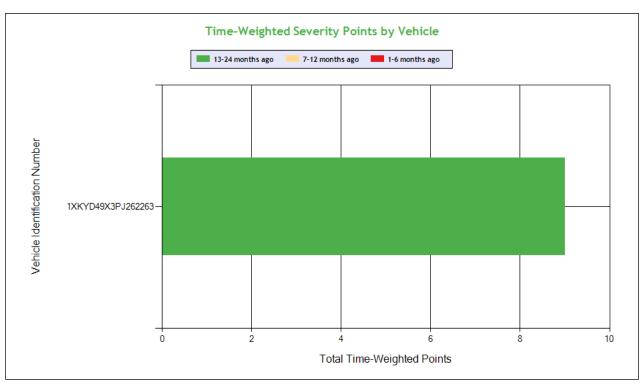
CONFIDENTIAL - Intended for use by Amerigo Insurance Agency - Date: 4/1/2025

JAZ TRUCKING INC - DOT# 3825858 / MC1386066



See the Excel file for the complete analysis

# Violations is in (1-6/7-12/13-24mo)





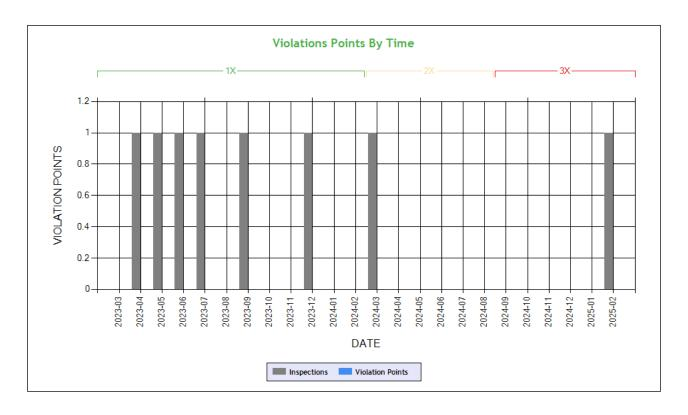
CONFIDENTIAL - Intended for use by Amerigo Insurance Agency - Date: 4/1/2025

JAZ TRUCKING INC - DOT# 3825858 / MC1386066

Violation Group			False Log		Other Log/Form & Manner
Violation Description	Total Time- weighted Points by VIN	% of Total Time- weighted Points by VIN	False report of drivers record of duty status	Driver failed to manually add shipping document number	Driver record of duty status (general/form and manner)
Driver Resp			Yes	Yes	Yes
Total Time-weighted Points			7	1	1
% Total Time-Wt Pts			77.78	11.11	11.11
1XKYD49X3PJ262263	9	100	7 (0/0/1)	1 (0/0/1)	1 (0/0/1)



#### **Driver Fitness**



Time-Weighted Violation Points - no data available to draw a chart
Time-Weighted Severity Points by Vehicle - no data available to draw a chart

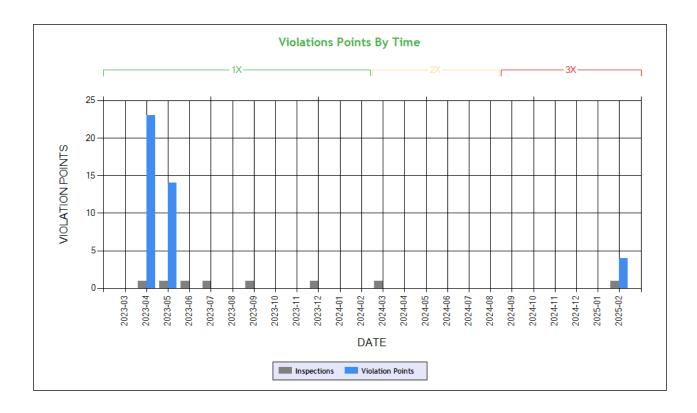
# See the Excel file for the complete analysis

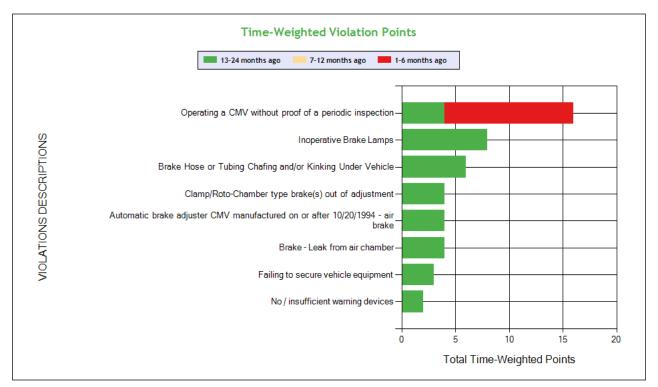
### # Violations is in (1-6/7-12/13-24mo)

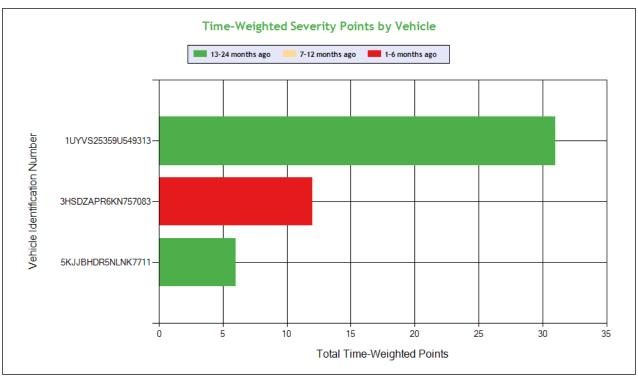
Shaded = Out Of Service Violation										
Violation Group										
Violation Description	Total Time-weighted Points by VIN	% of Total Time-weighted Points by VIN								
Driver Resp										
Total Time-weighted Points										
% Total Time-Wt Pts										



#### **Vehicle Maintenance**









CONFIDENTIAL - Intended for use by Amerigo Insurance Agency - Date: 4/1/2025

JAZ TRUCKING INC - DOT# 3825858 / MC1386066

# See the Excel file for the complete analysis

# # Violations is in (1-6/7-12/13-24mo)

	Shaded = Out Of Service Violation												
Violation Group			Inspection Reports	Lighting	Brakes, All Others	Brakes Out of Adjustment	Brakes, All Others	Brakes All Others	General Securement	Not used in SMS Calculation	Emergency Equipment		
	Total Time- weighte d Points by VIN	% of Total Time- weighte d Points by VIN	Operating a CMV without proof of a periodic inspection	Inoperative Brake Lamps	Brake Hose or Tubing Chafing and/or Kinking Under Vehicle	Clamp/Roto- Chamber type brake(s) out of adjustment	Automatic brake adjuster CMV manufactured on or after 10/20/1994 - air brake	Brake - Leak from air chamber	Failing to secure vehicle equipment	BRAKES OUT OF SERVICE: The number of defective brakes is equal to or greater than 20 percent of the service brakes on the vehicle or combination	No / insufficient warning devices		
Driver Resp			No	Yes	No	No	No	Yes	Yes	N/A	Yes		
Total Time-weighted Points			16	8	6	4	4	4	3	2	2		
% Total Time-Wt Pts			32.65	16.33	12.24	8.16	8.16	8.16	6.12	4.08	4.08		
1UYVS25359U549313	31	63.27		8 (0/0/1)	6 (0/0/1)	4 (0/0/1)	4 (0/0/1)	4 (0/0/1)	3 (0/0/1)	2 (0/0/1)			
3HSDZAPR6KN757083	12	24.49	12 (1/0/0)										
5KJJBHDR5NLNK7711	6	12.24	4 (0/0/1)								2 (0/0/1)		

#### COLOR CODED CRASH TABLE ToC

No crashes have been reported by the DOT on this Motor Carrier INSPECTIONS WITH SHARED EQUIPMENT:
No Data



**LEGEND** 

**Vehicle Information** 

nspection for DOT # being analyzed

Inspection for Different DOT #

**Crash Information for specific VIN** 

#### **INSPECTION DETAILS for ALL Inspections**

PDF shows the first 100 Power Unit & Trailer VINs with most recent inspections using data from the last 4 years

			P	OWER UNIT Inspections Section			
VIN: 3HSDZA	PR6KN757083		Uni	it: Truck Tractor Year: 2019	Make: INTER	NATIONAL	
DOT No: 3825	858	Docket No: N	/IC1386066	Name: JAZ TRUCKING INC	Inters	state: Yes	
Date	Unit License	Unit Lic State	Violation Unit	Violation Description	Severity	oos	Citation
02/06/2025	NONE	TX	1	392.2RG - State vehicle registration or License Plate violation	0	No	
02/06/2025	NONE	TX	1	396.17C - Operating a CMV without proof of a periodic inspection	4	No	
DOT No: 3274	1223	Docket No: N	/C1034152	Name: EMS SERROT LLC	Inters	state: Yes	
Date	Unit License	Unit Lic State	Violation Unit	Violation Description	Severity	oos	Citation
01/27/2022	2800257	IN	-	-	-	-	-
01/10/2022	2800257	IN	1	393.95A - No/discharged/unsecured fire extinguisher	2	No	
01/10/2022	2800257	IN	1	393.9BRKLAMP - Inoperative Brake Lamps	6	No	
12/09/2021	2800257	IN	D	395.24C2III - Driver failed to manually add shipping document number	1	No	
12/09/2021	2800257	IN	D	395.8E - False report of drivers record of duty status	7	Yes	
12/09/2021	2800257	IN	D	395.8F01 - Drivers record of duty status not current	5	No	
08/20/2021	2800257	IN	-	-	-	-	-
06/21/2021	2800257	IN	-	-	-	-	-
04/21/2021	2800257	IN	-	-	-	-	-
OOT No: 3274	1230	Docket No:		Name: RANDEL LEACH	Interstate: Yes		
Date	Unit License	Unit Lic State	Violation Unit	Violation Description	Severity	oos	Citation
03/12/2021	2800257	IN	-	-	-	-	-
OOT No: 3274	1223	Docket No: N	/IC1034152	Name: EMS SERROT LLC	Inters	state: Yes	
Date	Unit License	Unit Lic State	Violation Unit	Violation Description	Severity	oos	Citation
12/19/2020	2800257	IN	-	-	-	-	-
10/22/2020	2800257	IN	D	392.2SLLS3 - State/Local Laws - Speeding 11-14 miles per hour over the speed limit	7	No	
10/21/2020	2800257	IN	D	395.8E - False report of drivers record of duty status	7	No	
10/15/2020	2800257	IN	<u>-</u>	-	-	-	-
09/10/2020	2800257	IN	<u>-</u>	-	-	-	-
07/14/2020	2800257	IN	-	<u>-</u>	-	-	-
OOT No: 4676	661	Docket No: N	/IC203425	Name: MEADOWLARK TRANSPORT INC	Inters		
Date	Unit License	Unit Lic State	Violation Unit	Violation Description	Severity	oos	Citation
11/06/2018	2800257	IN	-	-	-	-	-

VIN: 1XKYD49X3PJ262263 Unit: Truck Tractor Year: 2023 Make: KENWORTH

DOT No: 3825858 Docket No: MC1386066 Name: JAZ TRUCKING INC Interstate: Yes



Date	Unit License	Unit Lic State	Violation Unit	Violation Description	Severity	oos	Citation
03/08/2024	R629481	TX	D	392.2LV - Lane Restriction violation	3	No	VERBAL WARNING
12/30/2023	R629481	TX	D	395.8E - False report of drivers record of duty status	7	No	
09/21/2023	R629481	TX	_	-	-	_	-
05/17/2023	R629481	TX	D	392.2 - Operating a commercial motor vehicle not in accordance with the laws, ordinances, and regulations of the jurisdiction in which it is being operated - Unsafe Driving	0	No	
05/17/2023	R629481	TX	D	395.24C2III - Driver failed to manually add shipping document number	1	No	TA0160068-6
05/17/2023	R629481	TX	D	395.8 - Driver record of duty status (general/form and manner)	1	No	TA0160069-0

VIN: 3AKJGNI	DV1PDUM6753		Unit:	Truck Tractor	ruck Tractor Year: 2023			Make: FREIGHTLINER		
Crash Report No	o. E	тоот	Date	State	Fatalities	Injuries	Tow Away	Veh	nicles Involved	
LA2025021154	3	885595	02/27/2025	LA	0	0	Yes	1		
<b>DOT No: 3825</b>	DOT No: 3825858 Docket No: MC1386066 Name: JAZ TRUCKING INC				Interstate: Yes					
Date	Unit License	Unit Lic State	Violation Unit	V	iolation Description	ı	Severity	oos	Citation	
07/11/2023	R667420	TX	-		-		-	-	-	
06/20/2023	R667420	TX	D	392.21	V - Lane Restriction vio	lation	3	No		

VIN: 5KJJBHDR5NLNK7711 Unit			Uni	t: Truck Tractor Year: 2022	Make: WESTERN STAR		
DOT No: 3825858		Docket No: N	/IC1386066	Name: JAZ TRUCKING INC	Interstate: Yes		
Date	Unit License	Unit Lic State	Violation Unit	Violation Description	Severity	oos	Citation
04/04/2023	R616654	TX	1	393.95F - No / insufficient warning devices	2	No	
04/04/2023	R616654	TX	1	396.17C - Operating a CMV without proof of a periodic inspection	4	No	
09/23/2022	R616654	TX	D	392.2SLLS1 - State/Local Laws - Speeding 1-5 Miles Per Hour Over The Speed Limit	0	No	

VIN: 3AKJGLE	D50GSGU7188		Unit	: Truck Tractor		Year: 2016	Make: FREIGH	ITLINER	
Crash Report No	o. I	DOT	Date	State	Fatalities	Injuries	Tow Away	Vehi	icles Involved
PA806364500X	2	264184	06/08/2018	PA 0 0			Yes	2	
<b>DOT No: 3825</b>	858	Docket No: I	MC1386066	Name: JAZ TF	RUCKING INC		Interst	ate: Yes	
Date	Unit License	Unit Lic State	Violation Unit	,	Violation Description	n	Severity	oos	Citation
06/02/2022	R506987	TX	D	392.2SLLS1 - State	e/Local Laws - Speeding Over The Speed Limit	1-5 Miles Per Hour	0	No	
<b>DOT No: 3314</b>	750	Docket No: I	MC1053590	Name: MG LIN	NE LOGISTICS INC		Interst	ate: Yes	
Date	Unit License	Unit Lic State	Violation Unit	•	Violation Description	n	Severity	oos	Citation
06/15/2021	R506987	TX	-		-		=	-	-
<b>DOT No: 2641</b>	84	Docket No: I	MC133655	Name: SCHNI	EIDER NATIONAL C	ARRIERS INC	Interst	ate: Yes	
Date	Unit License	Unit Lic State	Violation Unit	,	Violation Description	n	Severity	oos	Citation
05/30/2017	2287140	IN	-		-		-	-	-
01/15/2016	2287140	IN	-		-		-	-	-

# **TRAILER Inspections Section**

VIN: 3HSDZAF	PR6KN757083		Unit	: Truck Tractor Year: 2019	Make: INTER	NATIONAL		
<b>DOT No: 3825</b>	858	Docket No: MC1386066 Name: JAZ TRUCKING INC		Name: JAZ TRUCKING INC	Inters	Interstate: Yes Severity OOS Citation		
Date Unit License		Unit Lic State	Violation Unit	Violation Description	Severity	oos	Citation	
02/06/2025	NONE	TX	1	392.2RG - State vehicle registration or License Plate violation	0	No		
02/06/2025	NONE	TX	1	396.17C - Operating a CMV without proof of a periodic inspection	4	No		
<b>DOT No: 3274</b>	DOT No: 3274223		/IC1034152	Name: EMS SERROT LLC	Inters	state: Yes		



Date	Unit License	Unit Lic State	Violation Unit	Violation Description	Severity	oos	Citation
01/27/2022	2800257	IN	-	-	-	-	-
01/10/2022	2800257	IN	1	393.95A - No/discharged/unsecured fire extinguisher	2	No	
01/10/2022	2800257	IN	1	393.9BRKLAMP - Inoperative Brake Lamps	6	No	
12/09/2021	2800257	IN	D	395.24C2III - Driver failed to manually add shipping document number	1	No	
12/09/2021	2800257	IN	D	395.8E - False report of drivers record of duty status	7	Yes	
12/09/2021	2800257	IN	D	395.8F01 - Drivers record of duty status not current	5	No	
08/20/2021	2800257	IN	-	-	-	-	-
06/21/2021	2800257	IN		-	-		-
04/21/2021	2800257	IN	-	-	-	-	-
<b>DOT No: 3274</b>	1230	Docket No:		Name: RANDEL LEACH	Interstate: Yes		
Date	Unit License	Unit Lic State	Violation Unit	Violation Description	Severity	oos	Citation
03/12/2021	2800257	IN	-	<del>-</del>	-	-	-
<b>DOT No: 3274</b>	1223	Docket No: N	IC1034152	Name: EMS SERROT LLC	Inters	state: Yes	
Date	Unit License	Unit Lic State	Violation Unit	Violation Description	Severity	oos	Citation
12/19/2020	2800257	IN	-	-	-	-	-
10/22/2020	2800257	IN	D	392.2SLLS3 - State/Local Laws - Speeding 11-14 miles per hour over the speed limit	7	No	
10/21/2020	2800257	IN	D	395.8E - False report of drivers record of duty status	7	No	
10/15/2020	2800257	IN	-	-	-	-	-
09/10/2020	2800257	IN		-	-	-	-
07/14/2020	2800257	IN	-	-	-		-
DOT No: 4676	661	Docket No: N	IC203425	Name: MEADOWLARK TRANSPORT INC	Inters	state: Yes	
Date	Unit License	Unit Lic State	Violation Unit	Violation Description	Severity	oos	Citation
		IN					

VIN: 1XKYD49	9X3PJ262263		Uni	it: Truck Tractor Year: 2023	Make: KENW	ORTH	
<b>DOT No: 3825</b>	858	Docket No: N	/IC1386066	Name: JAZ TRUCKING INC	Inters	state: Yes	
Date	Unit License	Unit Lic State	Violation Unit	Violation Description	Severity	oos	Citation
03/08/2024	R629481	TX	D	392.2LV - Lane Restriction violation	3	No	VERBAL WARNING
12/30/2023	R629481	TX	D	395.8E - False report of drivers record of duty status	7	No	
09/21/2023	R629481	TX	-	-	-	-	-
05/17/2023	R629481	TX	D	392.2 - Operating a commercial motor vehicle not in accordance with the laws, ordinances, and regulations of the jurisdiction in which it is being operated - Unsafe Driving	0	No	
05/17/2023	R629481	TX	D	395.24C2III - Driver failed to manually add shipping document number	1	No	TA0160068-6
05/17/2023	R629481	TX	D	395.8 - Driver record of duty status (general/form and manner)	1	No	TA0160069-0

VIN: 3AKJGNI	DV1PDUM6753		Unit:	Truck Tractor		Year: 2023	Make: FREIG	HTLINER	
Crash Report No	o. E	ОТ	Date	State	Fatalities	Injuries	Tow Away	Veh	nicles Involved
LA2025021154	3	885595	02/27/2025	LA	0	0	Yes	1	
<b>DOT No: 3825</b>	858	Docket No: I	MC1386066	Name: JAZ TR	UCKING INC		Inters		
Date	Unit License	Unit Lic State	Violation Unit	V	iolation Description	1	Severity	oos	Citation
07/11/2023	R667420	TX	-		-		-	-	-
06/20/2023	R667420	TX	D	392.21	V - Lane Restriction viol	lation	3	No	

VIN: 5KJJBH	DR5NLNK7711		Uni	: Truck Tractor Year: 2022	2 Make: WEST	ERN STAR	
<b>DOT No: 3825</b>	858	Docket No: N	IC1386066	Name: JAZ TRUCKING INC	Inters	state: Yes	
Date	Unit License	Unit Lic State	Violation Unit	Violation Description	Severity	oos	Citation
04/04/2023	R616654	TX	1	393.95F - No / insufficient warning devices	2	No	
04/04/2023	R616654	TX	1	396.17C - Operating a CMV without proof of a periodic inspection	4	No	
09/23/2022	R616654	TX	D	392.2SLLS1 - State/Local Laws - Speeding 1-5 Miles Per Hot Over The Speed Limit	ur 0	No	



VIN: 3AKJGLI	D50GSGU7188		Unit	: Truck Tractor		Year: 2016	Make: FREIGH	ITLINER	
Crash Report No	o. I	тоот	Date	State	Fatalities	Injuries	Tow Away	Veh	icles Involved
PA806364500X	2	264184	06/08/2018	PA	0	0	Yes	2	
<b>DOT No: 3825</b>	858	Docket No:	MC1386066	Name: JAZ TR	UCKING INC		Interstate: Yes		
Date	Unit License	Unit Lic State	Violation Unit	V	iolation Description	n	Severity	oos	Citation
06/02/2022	R506987	TX	D	392.2SLLS1 - State	/Local Laws - Speeding Over The Speed Limit	1-5 Miles Per Hour	0	No	
<b>DOT No: 3314</b>	750	Docket No:	MC1053590	Name: MG LIN	E LOGISTICS INC		Interst	ate: Yes	
Date	Unit License	Unit Lic State	Violation Unit	V	iolation Description	n	Severity	oos	Citation
06/15/2021	R506987	TX	-		-		-	-	-
<b>DOT No: 2641</b>	84	Docket No:	MC133655	Name: SCHNE	IDER NATIONAL C	ARRIERS INC	Interst	ate: Yes	
Date	Unit License	Unit Lic State	Violation Unit	V	iolation Description	n	Severity	oos	Citation
05/30/2017	2287140	IN	-		-		-	-	-
01/15/2016	2287140	IN	-		-		-	-	-

Year-Month	Number of Inspections	Number of Power Units	Total Violations	Total OOS Inspections	Total Severity Points	Number of Crashes
2025-02	1	1	3	0	4	0
2024-03	1	1	1	0	3	0
2023-12	1	1	1	0	7	0
2023-09	1	1	0	0	0	0
2023-07	1	1	0	0	0	0
2023-06	1	1	1	0	3	0
2023-05	1	1	7	1	12	0
2023-04	1	1	9	1	19	0
2022-09	1	1	1	0	0	0
2022-06	1	1	1	0	0	0

VIN Inspection	Violation Deta	ils ToC							
of VINs: 8 # of In	sp: 12 Severity We	ight: 82 Avg. Weigh	t/VIN: 6.8 (based o	n inspections in the	last 4 years, showin	g top 50 VINs inspec	ted most recently)		
VIN 1JJV532	B2FL868734	# of Inspe	ections: 1	Total Se	verity: 4	Percentage o	f Total: 4.88%	Avg. Weight Pe	r Inspection: 4.0
Inspection Date	Inspection ID	Inspection State	Location Description	Total Severity	# of Violations	Shipper Name	Inspection Level	Post Accident	Out of Service
02/06/2025	83830100	TX	TX207 AT CHARLIE RD	4	1	NONE	2	No	No
ВА	SIC	Unit	Туре	Sev	erity	Descr	ription	Out of	Service
Vehicle Ma	aintenance	Semi '	Trailer		4	396.17C:Operatir proof of a pe	ng a CMV without riodic inspec	N	o
VIN 3HSDZAF	PR6KN757083	# of Inspe	ections: 1	Total Se	verity: 4	Percentage o	f Total: 4.88%	Avg. Weight Pe	r Inspection: 4.0
Inspection Date	Inspection ID	Inspection State	Location Description	Total Severity	# of Violations	Shipper Name	Inspection Level	Post Accident	Out of Service
02/06/2025	83830100	TX	TX207 AT CHARLIE RD	4	2	NONE	2	No	No
ВА	SIC	Unit	Туре	Sev	erity	Descr	iption	Out of	Service
Vehicle Ma	aintenance	Truck <sup>-</sup>	Tractor		4		ng a CMV without riodic inspec	N	o
		Truck <sup>-</sup>	Fractor		0	392.2RG:State veh License P	icle registration or late violat	N	o
VIN 1JJV532	B5FL868789	# of Inspe	ections: 1	Total Se	verity: 7	Percentage o	f Total: 8.54%	Avg. Weight Pe	r Inspection: 7.0
Inspection Date	Inspection ID	Inspection State	Location Description	Total Severity	# of Violations	Shipper Name	Inspection Level	Post Accident	Out of Service
12/30/2023	80508959	LA	ROADSIDE	7	1		3	No	No
ВА	SIC	Unit	Туре	Sev	erity	Descr	iption	Out of	Service
Hours-Of-Seriv	ce Compliance	Semi '	Trailer		7		rt of drivers record	N	o
VIN 1XKYD4	9X3PJ262263	# of Inspe	ections: 3	Total Se	verity: 22	Percentage of	Total: 26.83%	Avg. Weight Pe	r Inspection: 7.3
Inspection Date	Inspection ID	Inspection State	Location Description	Total Severity	# of Violations	Shipper Name	Inspection Level	Post Accident	Out of Service

# **Carrier Software**

1-800-646-5152 info@CarrierSoftware.com

WHERE TRUTH BUILDS TRUST									
03/08/2024	81071374	NJ	INTERSTATE 287	3	1		3	No	No
BA	SIC	Unit	Туре	Sev	erity	Desc	ription	Out of	Service
Unsafe		Truck '			3		striction violation	N	
Inspection Date	Inspection ID	Inspection State	Location Description	Total Severity	# of Violations	Shipper Name	Inspection Level	Post Accident	Out of Service
12/30/2023 BA	80508959	LA	ROADSIDE	7	erity	Daga	3	No Out of	No Sarvino
	ce Compliance	Unit Truck			7	395.8E:False repo	ription rt of drivers record / status		o Service
Inspection Date	Inspection ID	Inspection State	Location Description	Total Severity	# of Violations	Shipper Name	Inspection Level	Post Accident	Out of Service
05/17/2023	78668710	PA	178 EAST AT 40.4 / VIOLATION A	12	6	STATE ST PRODUCE	1	No	Yes
BA	sic	Unit	Туре	Sev	erity	Desc	ription	Out of	Service
Vehicle Ma	aintenance	Truck '	Tractor		6		Inoperative Brake nps	Yo	es
Vehicle Ma	aintenance	Truck <sup>-</sup>	Tractor		4		ke Hose or Tubing r Kinking Under	Ye	es
Hours-Of-Seriv	ce Compliance	Truck <sup>-</sup>	Tractor		1		failed to manually document nu	N	o
Hours-Of-Seriv	ce Compliance	Truck <sup>-</sup>	Tractor		1	395.8:Driver rec (general/fo	ord of duty status orm and ma	N	o
Unsafe	Driving	Truck '	Tractor		0		commercial motor	N	lo
		Truck <sup>-</sup>	Tractor		0		nicle registration or Plate violat	N	lo
VIN 3AKJGND	V1PDUM6753	# of Inspe	ections: 1	Total Se	everity: 3	Percentage of	f Total: 3.66%	Avg. Weight Per	r Inspection: 3.0
Inspection Date	Inspection ID	Inspection State	Location Description	Total Severity	# of Violations	Shipper Name	Inspection Level	Post Accident	Out of Service
06/20/2023	78960040	PA	ON 178 W MM 57.4	3	1	GARDEN STATE COLD STORAGE	3	No	No
BA	SIC	Unit	Туре	Sev	erity	Desc	ription	Out of	Service
Unsafe		Truck			3	392.2LV:Lane Restriction violation		N	
	5359U549313		ections: 2		werity: 27		f Total: 32.93%	Avg. Weight Per	_ ·
Inspection Date	Inspection ID	Inspection State	Location Description	Total Severity	# of Violations	Shipper Name	Inspection Level	Post Accident	Out of Service
05/17/2023	78668710	PA	178 EAST AT 40.4 / VIOLATION A	12	4	STATE ST PRODUCE	1	No	Yes
Vehicle Ma	SIC aintenance	Unit Semi			rerity 6	393.9BRKLAMP:	ription Inoperative Brake	Out of Y	Service es
Vehicle Ma	aintenance	Semi '	Trailer		4	393.45B2UV:Brai	mps ke Hose or Tubing	Ye	es
Hours-Of-Seriv	ce Compliance	Semi '	Trailer		1	395.24C2III:Driver	Kinking Under	N	0
Hours-Of-Seriv	ce Compliance	Semi '	Trailer		1	395.8:Driver rec	ord of duty status	N	lo
Inspection Date	Inspection ID	Inspection State	Location Description	Total Severity	# of Violations	Shipper Name	Inspection Level	Post Accident	Out of Service
04/04/2023	78285452	LA	ROADSIDE	15	6		1	No	Yes
BA	SIC	Unit	Туре	Sev	verity	Desc	ription	Out of	Service
Vehicle Ma	aintenance	Semi '	Trailer		4	393.47E:Clamp/R brake(s) out	oto-Chamber type of adjustment	N	0
Vehicle Ma	aintenance	Semi '	Trailer		4	393.53B:Automa CMV manufac	tic brake adjuster ctured on or af	N	0
Vehicle Ma	aintenance	Semi '	Trailer		4	396.17C:Operation	ng a CMV without eriodic inspec	N	o
Vehicle Ma	aintenance	Semi '	Trailer		2		ufficient warning rices	N	o
Vehicle Ma	aintenance	Semi '	Trailer		1	392.9A2:Failing equip	to secure vehicle oment	Yo	es
Vehicle Ma	aintenance	Semi '	Trailer		0	396.3A1BOS:B SERVICE: The num	RAKES OUT OF ber of defective bra	Ye	es
	R5NLNK7711		ections: 2		verity: 15	Percentage of	Total: 18.29%		r Inspection: 7.5
Inspection Date	Inspection ID	Inspection State	Location Description	Total Severity	# of Violations	Shipper Name	Inspection Level	Post Accident	Out of Service
04/04/2023	78285452	LA	ROADSIDE	15	6		1	No	Yes
	SIC	Unit			erity 4	1	ription	Out of	
	aintenance		Tractor		4	brake(s) out	oto-Chamber type of adjustment		0
Vehicle Ma			Tractor			CMV manufac	tic brake adjuster ctured on or af		0
Vehicle Ma		Truck					396.17C:Operating a CMV without proof of a periodic inspec  393.95F:No / insufficient warning		
	aintenance aintenance		Tractor		1	dev	rices to secure vehicle	-	
	aintenance		Tractor		0	equip	ment RAKES OUT OF		
venicie Ma	annenance	Truck	i i dGlUi			SERVICE: The num	ber of defective bra	10	

Page 32 © 2025 Carrier Software 1-800-646-5152 www.carriersoftware.com



JAZ TRUCKING INC - DOT# 3825858 / MC1386066

Inspection Date	Inspection ID	Inspection State	Location Description	Total Severity	# of Violations	Shipper Name	Inspection Level	Post Accident	Out of Service
09/23/2022	76788407	тх	US-0290 IN HARRIS CO. (706- 738	0	1	ICU MEDICAL	4	No	No
ВА	SIC	Unit	Туре	Sev	erity	Descr	ription	Out of	Service
		Truck	Tractor		0		ate/Local Laws - les Per Hour Ove	N	o
VIN 3AKJGLD	50GSGU7188	# of Insp	ections: 1	Total Se	verity: 0	Percentage o	f Total: 0.00%	Avg. Weight Pe	r Inspection: 0.0
Inspection Date	Inspection ID	Inspection State	Location Description	Total Severity	# of Violations	Shipper Name	Inspection Level	Post Accident	Out of Service
06/02/2022	75831215	тх	US-0290 IN HARRIS CO. (706- 738	0	1	JAZ TRUCKING INC	4	No	No
ВА	SIC	Unit	Туре	Sev	erity	Descr	ription	Out of	Service
		Truck	Tractor		0		ate/Local Laws - les Per Hour Ove	N	lo

	- 0						
Inspection History		Domest Ctate	Dieta Namahan	Dieta Ctata	Time	Consults Malakt	Time Meinlet
Inspection Date	Report Number	Report State	Plate Number NONE	Plate State	Type Truck Tractor	Severity Weight	Time Weight
02/06/2025	V251767605	TX		TX	Truck Tractor	0	3
			92.2RGState vehicle re	<u> </u>		0	
			n: 396.17COperating a	· '	†	4	
03/08/2024	SPDPI00478	NJ	R629481  2LVLane Restriction vio	TX	Truck Tractor	2	2
				TX	Truck Trootor	3	
12/30/2023	LAFW005107	LA	R629481		Truck Tractor	7	1
			95.8EFalse report of driv	·		1	
09/21/2023	DR0000058	MA	R629481	TX	Truck Tractor		1
07/11/2023	TFDR000120	TN	R667420	TX	Truck Tractor		1
06/20/2023	M505317104	PA PA	R667420	TX	Truck Tractor	2	1
			2.2LVLane Restriction v		T - 1 - 1	3	
05/17/2023	L403313710	PA	R629481	TX	Truck Tractor	4	1
			95.24C2IIIDriver failed to	, ,	0	1	
			95.8Driver record of dut	,		1	
			2.2RGState vehicle reg			0	
1XKYD49X3PJ262263 aws. ordinances. and	3 - Power Unit - Unsafe regulations of the iurisc	Driving Violation: 392.	2Operating a commercing operated - Unsafe Di	al motor vehicle not in rivina	accordance with the	0	
	<u> </u>		plation: 393.45B2UVBra		afing and/or Kinking	4	
1XKYD49X3PJ262263	3 - Power Unit - OOS V	ehicle Maintenance Vic	olation: 393.9BRKLAMP	Inoperative Brake Lan	nps	6	
04/04/2023	LANW002673	LA	R616654	TX	Truck Tractor		1
KJJBHDR5NLNK771	1 - Power Unit - OOS \	ehicle Maintenance Vi	olation: 392.9A2Failing	to secure vehicle equi	ipment	1	
KJJBHDR5NLNK771	1 - Power Unit - Vehicle	e Maintenance Violatio	n: 393.47EClamp/Roto-	Chamber type brake(s	s) out of adjustment	4	
5KJJBHDR5NLNK771 10/20/1994 - air brake		e Maintenance Violatio	n: 393.53BAutomatic br	ake adjuster CMV ma	nufactured on or after	4	
KJJBHDR5NLNK771	1 - Power Unit - Vehicle	Maintenance Violatio	n: 393.95FNo / insufficie	ent warning devices		2	
KJJBHDR5NLNK771	1 - Power Unit - Vehicle	e Maintenance Violatio	n: 396.17COperating a	CMV without proof of a	a periodic inspection	4	
			olation: 396.3A1BOSBF brakes on the vehicle of		VICE: The number of	0	
09/23/2022	6ELC9DBC33	TX	R616654	TX	Truck Tractor		0
SKJJBHDR5NLNK771 The Speed Limit	1 - Power Unit - State/L	ocal Laws Violation: 3	92.2SLLS1State/Local I	_aws - Speeding 1-5 N	files Per Hour Over	0	
06/02/2022	6BGB9DBBCE	TX	R506987	TX	Truck Tractor		0
BAKJGLD50GSGU718 The Speed Limit	38 - Power Unit - State/	Local Laws Violation: 3	92.2SLLS1State/Local	Laws - Speeding 1-5 l	Miles Per Hour Over	0	
Only the first 20 inspec	ctions are shown. See t	he live report for more	data.			-	