

# **Table of Contents**

1. Overview	2. BASIC Scores History
3. BASIC Measures	4. KPI: BASIC Measures by Cargo Group
5. Estimated ISS Score	6. Investigation Results
7. Penalties History	8. Acute Critical Violations
9. Red Flag Violation Details	10. DOT Registration Information
11. DOT MCS-150 History	12. Crash Summary
13. Inspection Summary	14. KPI: Inspection Viol OOS Rates by Cargo Group
15. FHWA Registration Information	16. FHWA Insurance Information
17. FHWA Authorities	18. Severe Violations
19. Violation Report	20. Violation Summary
21. Violation Enforcement Chronology	22. Inspection Violations & OOS Counts
23. Radius Of Operation	24. Inspection & Crash Locations
25. Cargo Hot Spots	26. Inspection Violations & OOS Chronology
27. Percent of Insp & Crash by State	28. VIN Insp Summary by State
29. Violations By Unit Type	30. Equipment Ownership
31. Equipment Details	32. Vehicle Age
33. States of Power Unit Registrations	34. Equipment Acquisitions
35. Driver Details	36. Shared VIN Summary
37. Shipper Table	38. Safety Summary
39. Safety Details	40. Crash Detail Color Coded
41. Inspections with Shared Equipment	42. Inspection Tabular Details
43. Inspection Summary By Month	44. VIN Inspection Violation Details
45. Inspection History	



Business Address Contact Info FHWA Address Mailing Address

265 GAAR CT (650)-379-5393 265 GAAR CT 265 GAAR CT

LATHROP, CA LATHROP, CA,95330 LATHROP, CA

95330 SHAHCARGO295@GMAIL.COM **Phone**:(650)-379-5393 95330

Overview ToC

**Operating Status:** AUTHORIZED FOR Property One other company viewed this DOT in the past two months

Crash/PU ratio: 0.0%
Clean Inspection ratio: 22.22%

### Estimated BASIC Scores (as of 12/27/2024)

	Unsafe Driving	Hours of Service	Driver Fitness			HM Compliance	Crash
Relative Scores	0% ⊕	0% 👁	0% ○	0% ○	0% 👁	0% ○	0% ○
Alert Status	No	No	No	No	No	No	No

**=** 

Estimated Inspection Selection System (ISS) Score: 1

**Category:** Pass

#### BASIC Scores History - Unsafe Driving ToC

There are no Scores for this BASIC

### BASIC Scores History - Hours of Service ToC

There are no Scores for this BASIC

### BASIC Scores History - Driver Fitness ToC

There are no Scores for this BASIC

### BASIC Scores History - Controlled Substance ToC

There are no Scores for this BASIC

#### BASIC Scores History - Vehicle Maintenance ToC

There are no Scores for this BASIC

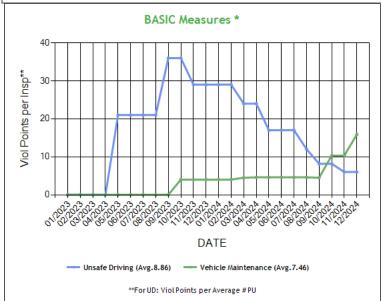
### BASIC Scores History - Crash ToC

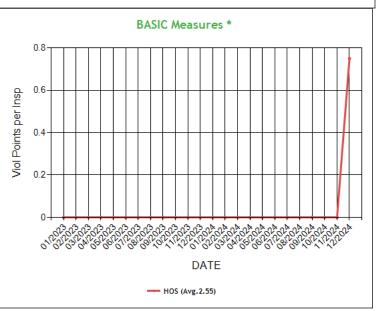
There are no Scores for this BASIC

### BASIC Scores History - Hazmat ToC

There are no Scores for this BASIC

# BASIC Measures: Violation Points per Inspection Trends ToC





<sup>\*</sup> BASIC Measures are the absolute SMS scores that are compared within each Safety Event Group to determine the BASIC Score percentiles. Averages based on fleets with 1-5 power units.

0.00



WHERE TRUTH BUILDS	STRUST														
BASIC	ASIC Measures * - Table ToC														
UD-Unsafe	Driving, HOS	-Hours of Se	rvice, DF-Dri	ver Fitness,	CS-Controlle	d Substance	s, VM-Vehicl	e Maintenan	ce						
Date	UD Measure	UD AC	UD with Viol	HOS Measure	HOS AC	HOS with Viol	DF Measure	DF AC	DF with Viol	CS Measure	CS AC	CS with Viol	VM Measure	VM AC	VM with Viol
12/2024	6.00	N	2	0.75	N	1	0.00	N	0	0.00	N	0	15.88	N	4
11/2024	6.00	N	2	0.00	N	0	0.00	Ν	0	0.00	Ν	0	10.33	N	3
10/2024	8.16	N	2	0.00	N	0	0.00	N	0	0.00	N	0	10.33	N	3
09/2024	8.16	N	2	0.00	Ν	0	0.00	Ν	0	0.00	Ν	0	4.50	N	2
08/2024	12.00	N	2	0.00	N	0	0.00	N	0	0.00	N	0	4.60	N	2
07/2024	17.00	N	2	0.00	N	0	0.00	N	0	0.00	N	0	4.60	N	2
06/2024	17.00	N	2	0.00	N	0	0.00	N	0	0.00	N	0	4.60	N	2
05/2024	17.00	N	2	0.00	N	0	0.00	N	0	0.00	N	0	4.60	N	2
04/2024	24.00	N	2	0.00	N	0	0.00	N	0	0.00	N	0	4.60	N	2
03/2024	24.00	N	2	0.00	N	0	0.00	N	0	0.00	N	0	4.50	N	2
02/2024	29.00	N	2	0.00	N	0	0.00	N	0	0.00	N	0	4.00	N	1
01/2024	29.00	N	2	0.00	N	0	0.00	N	0	0.00	N	0	4.00	N	1
12/2023	29.00	N	2	0.00	N	0	0.00	N	0	0.00	N	0	4.00	N	1
11/2023	29.00	N	2	0.00	N	0	0.00	Ν	0	0.00	Ν	0	4.00	N	1
10/2023	36.00	N	2	0.00	N	0	0.00	N	0	0.00	N	0	4.00	N	1
09/2023	36.00	N	2	0.00	Ν	0	0.00	Ν	0	0.00	Ν	0	0.00	N	0
08/2023	21.00	N	1	0.00	N	0	0.00	Ν	0	0.00	Ν	0	0.00	N	0
07/2023	21.00	N	1	0.00	Ν	0	0.00	Ν	0	0.00	Ν	0	0.00	N	0
06/2023	21.00	N	1	0.00	N	0	0.00	Ν	0	0.00	Ν	0	0.00	N	0
05/2023	21.00	N	1	0.00	N	0	0.00	Ν	0	0.00	Ν	0	0.00	N	0
04/2023	0.00	N	0	0.00	Ν	0	0.00	Ν	0	0.00	Ν	0	0.00	N	0
03/2023	0.00	N	0	0.00	N	0	0.00	N	0	0.00	N	0	0.00	N	0
02/2023	0.00	N	0	0.00	N	0	0.00	Ν	0	0.00	Ν	0	0.00	N	0
01/2023	0.00	N	0	0.00	N	0	0.00	Ν	0	0.00	Ν	0	0.00	N	0
12/2022	0.00	N	0	0.00	N	0	0.00	Ν	0	0.00	Ν	0	0.00	N	0
11/2022	0.00	N	0	0.00	N	0	0.00	N	0	0.00	N	0	0.00	N	0
10/2022	0.00	N	0	0.00	N	0	0.00	Ν	0	0.00	Ν	0	0.00	N	0
09/2022	0.00	N	0	0.00	N	0	0.00	N	0	0.00	N	0	0.00	N	0
08/2022	0.00	N	0	0.00	N	0	0.00	N	0	0.00	N	0	0.00	N	0
07/2022	0.00	N	0	0.00	N	0	0.00	Ν	0	0.00	Ν	0	0.00	N	0
06/2022	0.00	N	0	0.00	N	0	0.00	N	0	0.00	N	0	0.00	N	0
05/2022	0.00	N	0	0.00	N	0	0.00	N	0	0.00	N	0	0.00	N	0

<sup>\*</sup> BASIC Measures are the absolute SMS scores that are compared within each Safety Event Group to determine the BASIC Score percentiles.

Ν

0

0.00

Ν

0.00

KPI: BASIC Measures	(PI: BASIC Measures by Fleet Size and Cargo Group ToC													
Fleet Size: 1-5 PUs	Fleet Size: 1-5 PUs													
	Unsafe Driving Hours of Service Driver Fitness Controlled Vehicle HM Compliance Crash Substance Maintenance													
Cargo Group (Companies)	Avg.	Comp. to Avg.	Avg.	Comp. to Avg.	Avg.	Comp. to Avg.	Avg.	Comp. to Avg.	Avg.	Comp. to Avg.	Avg.	Comp. to Avg.	Avg.	Comp. to Avg.
Bulk Goods (251965)	0.77	Worse	0.23	Worse	0.13	Better	0.01	Better	1.72	Worse	0.01	Better	0.06	Better
General Freight (487017)	0.79	Worse	0.23	Worse	0.20	Better	0.02	Better	1.90	Worse	0.01	Better	0.06	Better
Refrigerated (65131) 1.52 Worse 0.56 Worse 0.16 Better 0.02 Better 2.62 Worse 0.01 Better 0.11 Better														
SHAH CARGO INC	H CARGO INC 6.00 0.75 0.00 0.00 15.88 0.00 0.00													

Estimated ISS Score: ToC About the Inspection Selection System

0

04/2022

0.00

Ν

0.00



Date	Estimated ISS Score	Recommendation	Algorithm
12/27/2024	1	Pass	Safety Algorithm
11/29/2024	1	Pass	Safety Algorithm
10/25/2024	1	Pass	Safety Algorithm
09/27/2024	1	Pass	Safety Algorithm
08/30/2024	1	Pass	Safety Algorithm
07/26/2024	1	Pass	Safety Algorithm
06/28/2024	1	Pass	Safety Algorithm
05/31/2024	1	Pass	Safety Algorithm
04/26/2024	1	Pass	Safety Algorithm
03/29/2024	1	Pass	Safety Algorithm
02/23/2024	1	Pass	Safety Algorithm
01/26/2024	1	Pass	Safety Algorithm
12/29/2023	1	Pass	Safety Algorithm
11/24/2023	1	Pass	Safety Algorithm
10/27/2023	1	Pass	Safety Algorithm
09/29/2023	74	Optional Inspect	Insufficient Data Algorithr
08/25/2023	68	Optional Inspect	Insufficient Data Algorithm
07/28/2023	66	Optional Inspect	Insufficient Data Algorithr
06/30/2023	67	Optional Inspect	Insufficient Data Algorithm
05/26/2023	69	Optional Inspect	Insufficient Data Algorithm
04/28/2023	63	Optional Inspect	Insufficient Data Algorithm
03/31/2023	63	Optional Inspect	Insufficient Data Algorithm
02/24/2023	63	Optional Inspect	Insufficient Data Algorithm
01/27/2023	63	Optional Inspect	Insufficient Data Algorithm
12/30/2022	63	Optional Inspect	Insufficient Data Algorith
11/25/2022	63	Optional Inspect	Insufficient Data Algorithm
10/28/2022	63	Optional Inspect	Insufficient Data Algorithm
09/30/2022	63	Optional Inspect	Insufficient Data Algorith
08/26/2022	63	Optional Inspect	Insufficient Data Algorith
07/29/2022	63	Optional Inspect	Insufficient Data Algorith
06/24/2022	63	Optional Inspect	Insufficient Data Algorith
05/27/2022	63	Optional Inspect	Insufficient Data Algorithr
04/29/2022	63	Optional Inspect	Insufficient Data Algorithr

Investigation Results ToC

No Investigations reported on FMCSA website

Penalties History ToC

There is a problem with the Penalties data on FMCSA website.

Acute Critical Violations (Based on Investigations as per CSA Methodology Appendix A) ToC

No Data

No red flag violations in the last 24 months



DOT Registration Info	rmation: The following	information on this si	pecific DOT # is from the	ne Federal DOT (as of o	Operating Authority				
DOT Registration: 04/08/20		·	•	•	otal Passenger Vehicles: 0				
Status	Entity Type	Organization Type	Nation	Total Cars	Drivers / CDL Drivers				
A	С	-	US	0	8/8				
MCS-150 Date	Op Codes	Shipper Op Codes	Shipper Op Codes Shipper HazMat Op Codes Latest Review Type Latest Review Number(						
10/26/2024	А				()				
MCS-150 Mileage (Year)	Record Update Date	Transports Hazmats	DOT Census Date	Recordable Accident Rate	Preventable Accident Rate				
142,528 (2024)	10/26/2024	N	04/08/2022	0%	0%				
MCS-151 Mileage	Safety Rating (Date)	SEA Accident	SEA Driver	SEA Vehicle	SEA Management				
0	0 None (None) 0% 0% 0%								
Classificat	ion Codes	Cargo Carried (per MCS-150)							
Authorized-For-Hire General Freight, Fresh Produce, Meat, Refrigerated foods, Beverages									

DOT MCS-15	0 History To	oC .	(as of 11/01/2024 DOT census)							
Census Date	MCS-150 Date	MCS-150 Mileage	VMT Year	Power Units	Drivers	Trailers	Company Rep1	Company Rep2	Email	
11/1/2024	10/26/2024	142528	2024	4	8	-	HARMEET SINGH		SHAHCARGO295@GMAIL.COM	
9/30/2024	9/25/2024	142528	2024	1	2	-	HARMEET SINGH		SHAHCARGO295@GMAIL.COM	
6/9/2023	5/23/2023	1	2022	1	1	1	HARMEET SINGH		shahcargo295@gmail.com	
5/9/2023	4/27/2023	1	2022	1	1	1	HARMEET SINGH		Shahcargo295@gmail.com	
2/9/2023	1/18/2023	1	2021	1	1	1	HARMEET SINGH		SANDHUKARMUWALA1994@GM AIL.COM	
9/9/2022	8/31/2022	1	2021	1	1	1	HARMEET SINGH		SANDHUKARMUWALA1994@GM AIL.COM	
4/9/2022	4/8/2022	0		1	1	1	HARMEET SINGH		SANDHUKARMUWALA1994@GM AIL.COM	

Crash Summary Chart ToCcrashes Summary - Chart (based on all available crash data)

No Data

Crashes Summary - Table	(bas	(based on all available crash data) ToC								
	TOTAL	Last 6 months	7-12 months	13-18 months	19-24 months	25-30 months	30-36 months	37-41 months	42-48 months	Over 49 months
Total Reportable	0	0	0	0	0	0	0	0	0	0
Fatalities	0	0	0	0	0	0	0	0	0	0
Injuries	0	0	0	0	0	0	0	0	0	0
Tow Away	0	0	0	0	0	0	0	0	0	0
With Citations	0	0	0	0	0	0	0	0	0	0
Federal Recordable	0	0	0	0	0	0	0	0	0	0
Preventable	0	0	0	0	0	0	0	0	0	0
Crash per Pwr Unit	-	0.0%	0.0%	0.0%	0.0%	0.0%	0.0%	0.0%	0.0%	-



Inspection Summary ToC

The following inspection information is based on results for 24 months prior to: 02/17/2025. Please note that the total inspections number is not necessarily the total of the vehicle, driver and hazmat inspections, as one inspection may have included any combination of the below inspections.

vernoie, univer an	i nazmat inspections, as one inspection ma	iy nave included any combination of the b	siow mapconona.
Overall	Vehicle	Driver	Hazmat
(Please note that the total inspections number is not necessarily the total of the vehicle, driverand hazmat inspections, as one inspection may have included any combination of the below inspections)  Total Inspections: 9 Total Out of Service: 2  Out of Service: 22.22% National Average: 20.82% Difference: 1.4%	Total Inspections: 4 Total Out of Service: 2 Out of Service: 50.00% National Average: 24.68% Difference: 25.32%	Total Inspections: 9 Total Out of Service: 0 Out of Service: 0.00% National Average: 6.67% Difference: -6.67%	Total Inspections: 0 Total Out of Service: 0 Out of Service: 0.00% National Average: 2.97% Difference: -2.97%

KPI: Inspection Viol OOS Rates by Cargo Group ToC											
	OVERALL VEHICLE DRIVER HAZMAT										
Cargo Group	Average	Compared to Average	Average	Compared to Average	Average	Compared to Average	Average	Compared to Average			
Bulk Goods	24.23%	Better	22.30%	Worse	9.12%	Better	0.16%	Better			
General Freight	28.74%	Better	24.98%	Worse	12.59%	Better	0.22%	Better			
Refrigerated	Refrigerated 22.83% Better 20.76% Worse 10.37% Better 0.08% Better										
SHAH CARGO INC	22.3	22.22%		50.0%		0%		0%			

FHWA Registi	HWA Registration Information: The following data on this Motor Carrier is from the Federal Hwy Administration (as of 2/7/2025)									
Docket Number	DOT Number	Company Name	DBA Name	Address	City	State	Country	ZIP Code		
MC1409930	3860223	SHAH CARGO INC		265 GAAR CT	LATHROP	CA	US	95330		
Phone Number	Fax Number	Mail Address	Mail City	Mail State	Mail Contry	Mail ZIP Code	Mail Phone Number	Mail Fax Number		
(650)-379-5393										
Date of Last Change	Freight	Passenger	Household Goods	Active Authority	Pending Authority	Revocation Pending Authority				
2/7/2025	Υ	N	N	/ Common /	/	/ Common /				

Insurance Required (as of 02/07/2025) ToC										
Docket Number	Insurance Type	Insurance Required	Insurance on File							
MC1409930	BIPD	\$750k	\$750k							
MC1409930	Cargo	No	No							
MC1409930	Bond	No	No							

Active / Pe	nding Ir	nsurance	(as of 02/07/2025)							
Docket Number	Form	Type Insurance Carrier		Policy/Suret y	Coverage From	Coverage To	Required	On File	Effective Date	Cancel Date
MC1409930	91X	BIPD/Prim ary	KNIGHT SPECIALTY INSURANCE COMPANY	TIECA00276 0-00	\$0k	\$750k	\$750k	\$750k	03/05/2024	03/05/2025



Insurance H	Insurance History (as of 02/07/2025)													
Docket Number	Form	Туре	Insurance Carrier	Policy/Surety	Coverage From	Coverage To	Effective Date From	Effective Date To						
MC1409930	91X	BIPD/Primar y	INDEMNITY INSURANCE CO. OF NORTH AMERICA	MMT H25549090	\$0k	\$1000k	03/02/2023	03/02/2024 Cancelled						

FHWA Authoritie	es (as of 02/07/	2025) <b>ToC</b>						
Docket#	L&I Name	Active Authority	Inactive Authority	Pending Authority	Revocation Pending Authority	Freight	Passenger	Household Goods
MC1409930	SHAH CARGO INC	Common /			Common /	Yes	No	No

Authority History (as of 02/07/2025)												
Docket Number	Sub	Auth Type	Original Action	Disposition								
MC1409930		COMMON	INVOLUNTARY REVOCATION 2/5/2024 12:00:00 AM	DISCONTINUED REVOCATION 3/6/2024 12:00:00 AM								
MC1409930		COMMON	GRANTED 3/14/2023 12:00:00 AM									

Severe Violations (i.e. those with >= 8 points) - Chart ToC

No Data

Severe Violations (i.e. those with >= 8 points) - Table

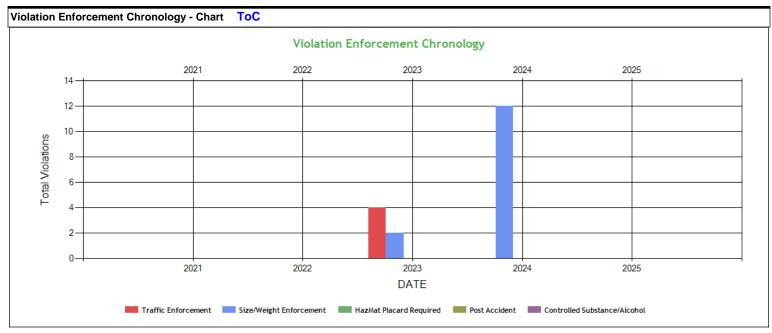
No Data



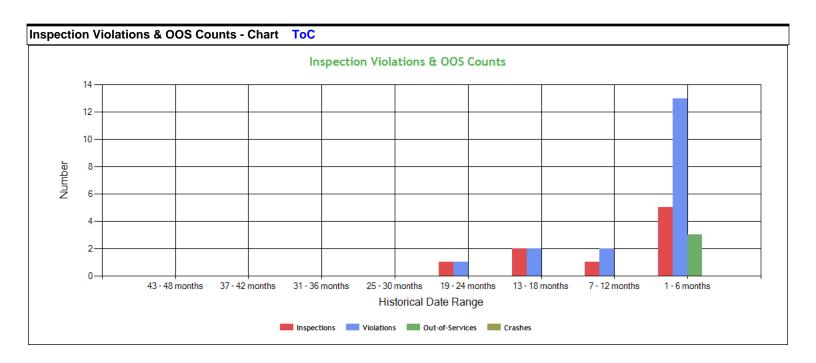
Inspection Date	Inspection State	BASIC	Violation Description	oos	VIN	Severity Point
12/12/2024	OR	Hours-Of- Service	395.34A1ELDDFN - HOS (ELD) - DRIVER FAILED TO NOTE THE MALFUNCTION OF THE ELD AND PROVIDE WRITTEN NOTICE OF THE MALFUNCTION TO THE MOTOR CARRIER WITHIN 24 HOURS	No	3HSDZAPRXLN752339	5
12/11/2024	CA	Vehicle Maintenance	393.47D2BLTBD - DRUM BRAKE - INADEQUATE LINING/PAD THICKNESS.	No	1GR1A0625LE158115	4
12/11/2024	CA	Vehicle Maintenance	393.48ABLMACBD - DRUM BRAKE - LOOSE CHAMBER/SPIDER/CAMSHAFT SUPPORT BRACKET.	No	1GR1A0625LE158115	4
12/11/2024	CA	Vehicle Maintenance	393.207FSDAS - SUSPENSION - DEFLATED AIR SUSPENSION.	Yes	1GR1A0625LE158115	7
12/11/2024	CA	Vehicle Maintenance	396.5BHWSL - HUBS - WHEEL SEAL LEAKING.	No	1GR1A0625LE158115	2
12/11/2024	CA	Vehicle Maintenance	393.48ABIBD - DRUM BRAKE - INOPERATIVE OTHER THAN A STEERING AXLE.	No	1XKYD49X1MJ447231	4
12/11/2024	CA	Vehicle Maintenance	393.48ABLMACBD - DRUM BRAKE - LOOSE CHAMBER/SPIDER/CAMSHAFT SUPPORT BRACKET.	No	1XKYD49X1MJ447231	4
12/11/2024	CA	Vehicle Maintenance	393.47E - Clamp/Roto-Chamber type brake(s) out of adjustment	No	1XKYD49X1MJ447231	4
10/09/2024	CA	Vehicle Maintenance	396.5BHWSL - HUBS - WHEEL SEAL LEAKING.	No	1GR1A0625LE158115	2
10/09/2024	CA	Vehicle Maintenance	393.9ALSML - LIGHTING - SIDE MARKER LAMP(S) INOPERATIVE.	No	1GR1A0625LE158115	6
10/09/2024	CA	Vehicle Maintenance	396.3A1BOS - BRAKES OUT OF SERVICE: The number of defective brakes is equal to or greater than 20 percent of the service brakes on the vehicle or combination	Yes	1XKYD49X1MJ447231	0
10/09/2024	CA	Vehicle Maintenance	393.53BB - AIR BRAKE - CMV MANUFACTURED ON OR AFTER 10/20/1994 HAS AN AUTOMATIC AIRBRAKE ADJUSTMENT SYSTEM THAT FAILS TO COMPENSATE FOR WEAR.	No	1XKYD49X1MJ447231	4
10/09/2024	CA	Vehicle Maintenance	393.47D1BRMMCADSA - AIR DISC BRAKE - ROTOR (DISC) METAL TO METAL CONTACT ON A STEERING AXLE.	Yes	1XKYD49X1MJ447231	4
03/19/2024	CA	Vehicle Maintenance	393.47E - Clamp/Roto-Chamber type brake(s) out of adjustment	No	1XKYD49X1MJ447231	4
03/19/2024	CA	Vehicle Maintenance	393.60C - Damaged or discolored windshield	No	1XKYD49X1MJ447231	1
10/02/2023	CA	Vehicle Maintenance	393.55E - ABS - malfunctioning lamps towed CMV manufactured on or after 3/1/1998	No	1JJV532B4KL155280	4
08/23/2023	NE	-	392.2SLLEWA1 - State/Local Laws - Excessive Weight - 1-2500 Lbs Over On An Axle/Axle Groups.	No	1XKYD49X1MJ447231	0
05/08/2023	MN	Unsafe Driving	392.2SLLS3 - State/Local Laws - Speeding 11-14 miles per hour over the speed limit	No	1XKYD49X1MJ447231	7



BASIC	Violation Group	Code	Description	# of Violations	# of OOS Violations	Severity Points
Vehicle Maintenance	Suspension	393.207FSDAS	SUSPENSION - DEFLATED AIR SUSPENSION.	1	1	7
Unsafe Driving	Speeding 3	392.2SLLS3	State/Local Laws - Speeding 11-14 miles per hour over the speed limit	1	0	7
Vehicle Maintenance	Lighting	393.9ALSML	LIGHTING - SIDE MARKER LAMP(S) INOPERATIVE.	1	0	6
Hours-Of-Service (HOS) Compliance	Incomplete/Wrong Log	395.34A1ELDDFN	HOS (ELD) - DRIVER FAILED TO NOTE THE MALFUNCTION OF THE ELD AND PROVIDE WRITTEN NOTICE OF THE MALFUNCTION TO THE MOTOR CARRIER WITHIN 24 HOURS	1	0	5
Vehicle Maintenance	Brakes All Others	393.48ABLMACBD	DRUM BRAKE - LOOSE CHAMBER/SPIDER/CA MSHAFT SUPPORT BRACKET.	2	0	4
Vehicle Maintenance	Brakes Out of Adjustment	393.47E	Clamp/Roto-Chamber type brake(s) out of adjustment	2	0	4
Vehicle Maintenance	Brakes, All Others	393.55E	ABS - malfunctioning lamps towed CMV manufactured on or after 3/1/1998	1	0	4
Vehicle Maintenance	Brakes All Others	393.48ABIBD	DRUM BRAKE - INOPERATIVE OTHER THAN A STEERING AXLE.	1	0	4
Vehicle Maintenance	Brakes All Others	393.53BB	AIR BRAKE - CMV MANUFACTURED ON OR AFTER 10/20/1994 HAS AN AUTOMATIC AIRBRAKE ADJUSTMENT SYSTEM THAT FAILS TO COMPENSATE FOR WEAR.	1	0	4
Vehicle Maintenance	Brakes All Others	393.47D2BLTBD	DRUM BRAKE - INADEQUATE LINING/PAD THICKNESS.	1	0	4
Vehicle Maintenance	Brakes All Others	393.47D1BRMMCADSA	AIR DISC BRAKE - ROTOR (DISC) METAL TO METAL CONTACT ON A STEERING AXLE.	1	1	4
Vehicle Maintenance	Wheels Studs Clamps Etc.	396.5BHWSL	HUBS - WHEEL SEAL LEAKING.	2	0	2
Vehicle Maintenance	Windshield/ Glass/ Markings	393.60C	Damaged or discolored windshield	1	0	1
	Not used in SMS Calculation	392.2SLLEWA1	State/Local Laws - Excessive Weight - 1- 2500 Lbs Over On An Axle/Axle Groups.	1	0	0
Vehicle Maintenance	Not used in SMS Calculation	396.3A1BOS	BRAKES OUT OF SERVICE: The number of defective brakes is equal to or greater than 20 percent of the service brakes on the vehicle or combination	1	1	0



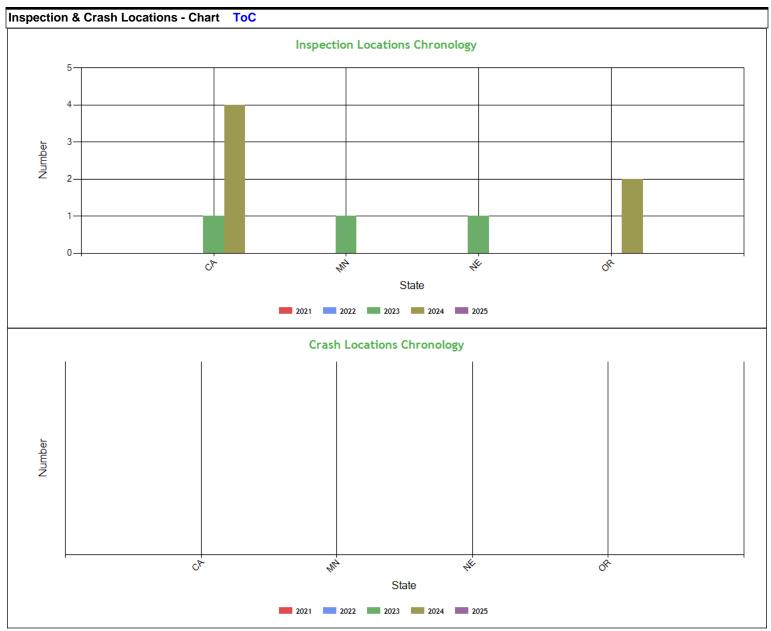
Violation Enforcement Chronology - Table	ToC				
	2021	2022	2023	2024	2025
Traffic Enforcement	0	0	4	0	0
Size/Weight Enforcement	0	0	2	12	0
HazMat Placard Required	0	0	0	0	0
Post Accident	0	0	0	0	0
Controlled Substance/Alcohol	0	0	0	0	0





Inspection Violations & OC	Inspection Violations & OOS Counts - Table ToC													
Date Range	Inspections	Violations	Out-of-Services	Crashes										
TOTAL	9	18	3	0										
1 - 6 months	5	13	3	0										
7 - 12 months	1	2	0	0										
13 - 18 months	2	2	0	0										
19 - 24 months	1	1	0	0										
25 - 30 months	0	0	0	0										
31 - 36 months	0	0	0	0										
37 - 42 months	0	0	0	0										
43 - 48 months	0	0	0	0										

Radius of Ope	Radius of Operation (based on Inspections and Crashes during the past 3 years) ToC													
	Total Drive between 0 and 50 miles radius Drive between 51 and 200 miles radius Drive between 0 and 50 miles radius Drive between 0 Drive between 201 and 300 miles radius Drive between 301 and 400 miles radius Drive between 401 and 500 miles radius Drive between 401 and 500 miles radius radius radius													
Power Units (i.e. unique VINs)	3	0	0	0	0	0	1	2						
Percent	100%	0%	0%	0%	0%	0%	33.33%	66.67%						



Insped	ction &	Crash	Loca	tions -	Table	ToC														
01.11		In	spection	าร			\	/iolation	s			Out	-of-Serv	ices		Crashes				
State	2021	2022	2023	2024	2025	2021	2022	2023	2024	2025	2021	2022	2023	2024	2025	2021	2022	2023	2024	2025
TOTA L	0	0	3	6	0	0	0	3	18	0	0	0	0	3	0	0	0	0	0	0
CA	0	0	1	4	0	0	0	1	16	0	0	0	0	3	0	0	0	0	0	0
MN	0	0	1	0	0	0	0	1	0	0	0	0	0	0	0	0	0	0	0	0
NE	0	0	1	0	0	0	0	1	0	0	0	0	0	0	0	0	0	0	0	0
OR	0	0	0	2	0	0	0	0	2	0	0	0	0	0	0	0	0	0	0	0

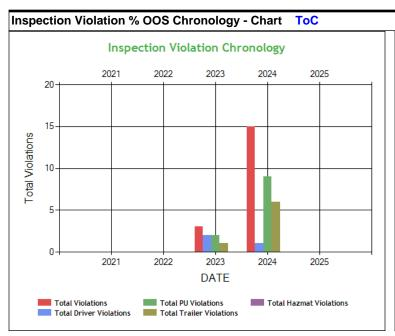
Hot Spo	Hot Spot Summary ToC														
Year	Month	Level 5	Level 5 %	Level 4	Level 4 %	Level 3	Level 3 %	Level 2	Level 2 %	Level 1	Level 1 %	Level 0	Level 0 %	Levels 1 - 5	Levels 1 - 5 %

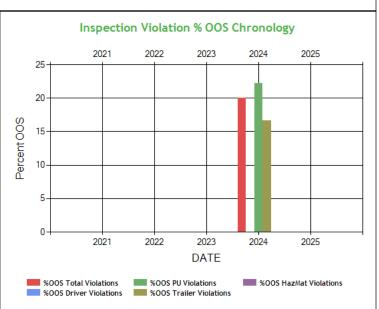


2024	December (Partial)	1	16.67%	0	0.00%	0	0.00%	0	0.00%	0	0.00%	1	16.67%	1	16.67%
2024	October	1	16.67%	0	0.00%	0	0.00%	0	0.00%	0	0.00%	0	0.00%	1	16.67%
2024	September	0	0.00%	0	0.00%	1	16.67%	0	0.00%	0	0.00%	1	16.67%	1	16.67%
2024	March	0	0.00%	0	0.00%	0	0.00%	0	0.00%	1	16.67%	0	0.00%	1	16.67%
	Totals	2	33.34%	0	0.00%	1	16.67%	0	0.00%	1	16.67%	2	33.34%	4	66.68%

2024	September	0	0.00%	0	0.00%	1	16.67%	0	0.00%	0	0.00%	1	16.67%	1	16.67%
2024	March	0	0.00%	0	0.00%	0	0.00%	0	0.00%	1	16.67%	0	0.00%	1	16.67%
	Totals	2	33.34%	0	0.00%	1	16.67%	0	0.00%	1	16.67%	2	33.34%	4	66.68%
Hot Spo	Hot Spot Analysis														

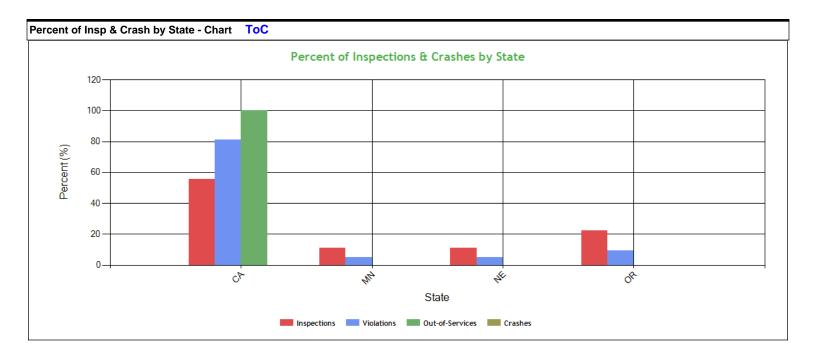
#### State Level Count County Percentage CA 5 16.67% Kern CA 5 San Diego 1 16.67% CA Merced 3 16.67% CA Siskiyou 1 16.67% Report generated using the last 12 full months of inspection data





Inspection Violation % OOS Chronology - Ta	able ToC				
	2021	2022	2023	2024	2025
Total Violations	0	0	3	15	0
Total Out Of Services	0	0	0	3	0
%OOS Total Violations	0	0	0	20.0	0
Total Driver Violations	0	0	2	1	0
Total Driver Out Of Services	0	0	0	0	0
%OOS Driver Violations	0	0	0	0	0
Total PU Violations	0	0	2	9	0
Total PU Out Of Services	0	0	0	2	0
%OOS PU Violations	0	0	0	22.22	0
Total Trailer Violations	0	0	1	6	0
Total Trailer Out Of Services	0	0	0	1	0
%OOS Trailer Violations	0	0	0	16.67	0
Total Hazmat Violations	0	0	0	0	0
Total Hazmat Out Of Services	0	0	0	0	0
%OOS HazMat Violations	0	0	0	0	0





Percent of Ins	Percent of Insp & Crash by State - Table (based on Inspection data from the last 4 years) ToC											
04-4-	Inspe	ctions	Viola	tions	Out-of-S	Services	Crashes					
State	Total	Total Percent Total Percen		Percent	Total	Total Percent		Percent				
	9	100	21	100	3	100	0	100				
CA	5	55.6	17	81	3	100	0	0				
MN	1	11.1	1	4.8	0	0	0	0				
NE	1	11.1	1	4.8	0	0	0	0				
OR	2	22.2	2	9.5	0	0	0	0				

				Counts in each State									
VIN	Insp	Viol Pts	CA		OR		N	/N	NE				
			Insp	Viol Pts	Insp	Viol Pts	Insp	Viol Pts	Insp	Viol Pts			
TOTALS	26/ 203*	9/ 66**	5	54	2	5	1	7	1	0			
1XKYD49X1MJ447231	5	32	3	25	0	0	1	7	1	0			
1GR1A0625LE158115	2	25	2	25	0	0	0	0	0	0			
3HSDZAPRXLN752339	2	5	1	0	1	5	0	0	0	0			
1JJV532B1JL068001	1	0	1	0	0	0	0	0	0	0			
1JJV532B4KL155280	1	4	1	4	0	0	0	0	0	0			
3AKJHHDR3MSMG8757	1	0	0	0	1	0	0	0	0	0			
VIN/8115	1	0	0	0	1	0	0	0	0	0			

<sup>&</sup>lt; I otal number of inspections for these 7 VIN(s)>/n< I otal number of inspections for these 4 state(s)>

<sup>\*\*&</sup>lt;Total severity sum for these 7 VIN(s)>/n<Total severity sum for these 4 state(s)>

Violations By Unit Type ToC	Violations By Unit Type ToC								
# of Violations: 18 Total Severity: 66 based on inspections in the last 2 years									
Violation Unit: Driver	# of Violations: 3	Total Severity: 12	% of Total: 18.18%						



Viol. Group: Speeding 3	# of Violations: 1	Total Severity: 7	% of Total: 10.61%
Violation	Number of Occurences	Viol. Severity	Total Severity
392.2SLLS3:State/Local Laws - Speeding 11-14 miles per hour o	1	7	7
Viol. Group: Incomplete/Wrong Log	# of Violations: 1	Total Severity: 5	% of Total: 7.58%
395.34A1ELDDFN:HOS (ELD) - DRIVER FAILED TO NOTE THE MALFUNCTION	1	5	5
Viol. Group: Not used in SMS Calculation	# of Violations: 1	Total Severity: 0	% of Total: 0%
392.2SLLEWA1:State/Local Laws - Excessive Weight - 1-2500 Lbs O	1	0	0
plation Unit: Power Unit	# of Violations: 8	Total Severity: 25	% of Total: 37.88%
Viol. Group: Brakes All Others	# of Violations: 4	Total Severity: 16	% of Total: 24.24%
Violation	Number of Occurences	Viol. Severity	Total Severity
393.47D1BRMMCADSA:AIR DISC BRAKE - ROTOR (DISC) METAL TO METAL CONTA	1	4	4
393.48ABIBD:DRUM BRAKE - INOPERATIVE OTHER THAN A STEERING AXL	1	4	4
393.48ABLMACBD:DRUM BRAKE - LOOSE CHAMBER/SPIDER/CAMSHAFT SUPPORT	1	4	4
393.53BB:AIR BRAKE - CMV MANUFACTURED ON OR AFTER 10/20/199	1	4	4
Viol. Group: Brakes Out of Adjustment	# of Violations: 2	Total Severity: 8	% of Total: 12.12%
393.47E:Clamp/Roto-Chamber type brake(s) out of adjustment	2	4	8
Viol. Group: Windshield/ Glass/ Markings	# of Violations: 1	Total Severity: 1	% of Total: 1.52%
393.60C:Damaged or discolored windshield	1	1	1
Viol. Group: Not used in SMS Calculation	# of Violations: 1	Total Severity: 0	% of Total: 0%
396.3A1BOS:BRAKES OUT OF SERVICE: The number of defective bra	1	0	0
olation Unit: Trailer	# of Violations: 7	Total Severity: 29	% of Total: 43.94%
Viol. Group: Brakes All Others	# of Violations: 3	Total Severity: 12	% of Total: 18.18%
Violation	Number of Occurences	Viol. Severity	Total Severity
393.47D2BLTBD:DRUM BRAKE - INADEQUATE LINING/PAD THICKNESS.	1	4	4
393.48ABLMACBD:DRUM BRAKE - LOOSE CHAMBER/SPIDER/CAMSHAFT SUPPORT	1	4	4
393.55E:ABS - malfunctioning lamps towed CMV manufactured	1	4	4
Viol. Group: Suspension	# of Violations: 1	Total Severity: 7	% of Total: 10.61%
393.207FSDAS:SUSPENSION - DEFLATED AIR SUSPENSION.	1	7	7
Viol. Group: Lighting	# of Violations: 1	Total Severity: 6	% of Total: 9.09%
393.9ALSML:LIGHTING - SIDE MARKER LAMP(S) INOPERATIVE.	1	6	6
Viol. Group: Wheels Studs Clamps Etc.	# of Violations: 2	Total Severity: 4	% of Total: 6.06%
396.5BHWSL:HUBS - WHEEL SEAL LEAKING.	2	2	4

<b>Equipment Owne</b>	rship ToCEquipment	ToCEquipment Ownership (based on MCS-150 dated 10/26/2024)								
	Trucks	Tractors	Trailers	Motor Coaches	Vans					
Owned	0	4	4	0	0					
Term Leased	0	0	0	0	0					
Trip Leased	0	0	0	0	0					
Total No.	0	4	4	0	0					

VIN	Latest Insp Date	Year	Make	Model	Body Class	Body Type	Axles	Len	Fuel Type
3HSDZAPRXLN 752339	12/12/2024	2020	INTERNATIONA L	LT625	Truck-Tractor	-	-	-	Diesel
1XKYD49X1MJ4 47231	12/11/2024	2021	KENWORTH	T680	Truck-Tractor	-	-	-	-
3AKJHHDR3MS MG8757	09/25/2024	2021	FREIGHTLINER	New Cascadia 126" Sleepercab	Truck-Tractor	-	-	-	Diesel
Equipment Do	etails Trailers								
VIN	Latest Insp Date	Year	Make	Model	Body Class	Body Type	Axles	Len	Fuel Type
3H3V532K9NJ0 42019	12/12/2024	2022	HYUNDAI OF MEXICO	Hyundai Translead Trailers	Trailer	Van Trailer	2	53	Not Applicable
1GR1A0625LE1 58115	12/11/2024	2020	GREAT DANE	Great Dane Trailers	-	-	2	53	-
1JJV532B1JL06	09/09/2024	2018	WABASH	Refrigerated Van	Trailer	Van Trailer	2	53	-
8001			NATIONAL						



3H3V532C1LT2 75029	05/08/2023	2020	HYUNDAI OF MEXICO	HYUNDAI TRANSLEAD	Trailer	Van Trailer	2	53	-
-----------------------	------------	------	----------------------	----------------------	---------	-------------	---	----	---

/ehicle Age ToC										
Year	# Power Units	PU Percentage	# Trailers	Trailres Percentage						
2022	0	0.00%	1	20.00%						
2021	2	66.67%	0	0.00%						
2020	1	33.33%	2	40.00%						
2019	0	0.00%	1	20.00%						
2018	0	0.00%	1	20.00%						

States of Power Unit Registrations ToC				
State	CA	MN	NE	OR
Number of Power Units	2	1	1	2

<b>Equipment Acquisitions</b>	Equipment Acquisitions - Table ToC												
	Power Units inspected for 1st time in past 12 months	Power Units inspected for 1st time in past 24 months	Power Units inspected during entire date range		Trailers inspected for 1st time in past 12 months	Trailers inspected for 1st time in past 24 months	Trailers inspected during entire date range						
Unique VINs	3	3	3		4	6	6						
Unique License Plates	3	3	3		4	6	6						
License Plate States	1	1	1		2	2	2						

Driver Details ToCDriver Details (based on MCS-150 dated 10/26/2024)											
	Within 100 mi	Beyond 100 mi	TOTAL								
# Drivers Interstate	0	8	8								
# Drivers Intrastate	0	0	0								
TOTAL	0	8	/								
Avg. # Trip Lease Drivers/Mo: 0 # Drivers Grand Total: 8 # Drivers Commercially Licensed: 8											

Shared VIN Summary ToC

No Data

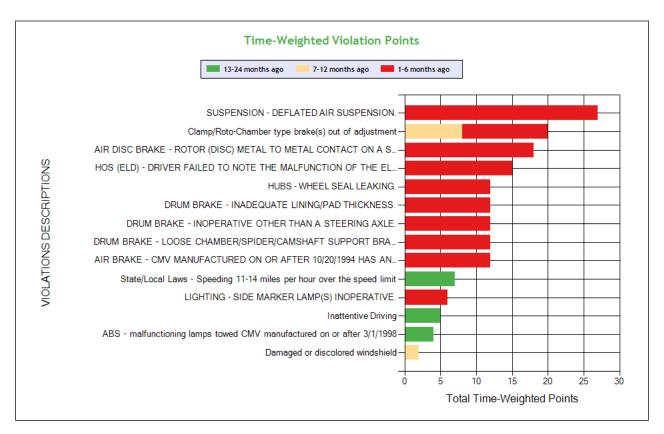
### SHIPPERS DETAIL ToC based on Inspection results for the last 4 years

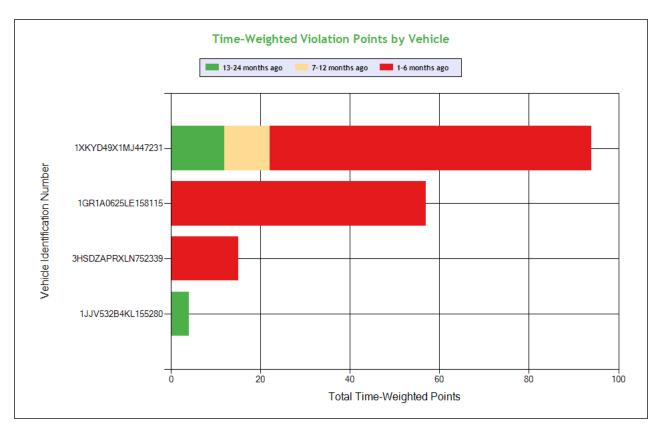
Shipper Name	Number of Inspections	Shipper Name	Number of Inspections		
No Shipper listed	4	CSS FARMS/IN-N-OUT BURGER	1		
HARTLEY PRODUCE	1	MORGAN FOODS	1		
SPECCHEM	1	WINCO	1		



### Carrier Underwriting Report Safety Summary ToC







# See the Excel file for the complete analysis

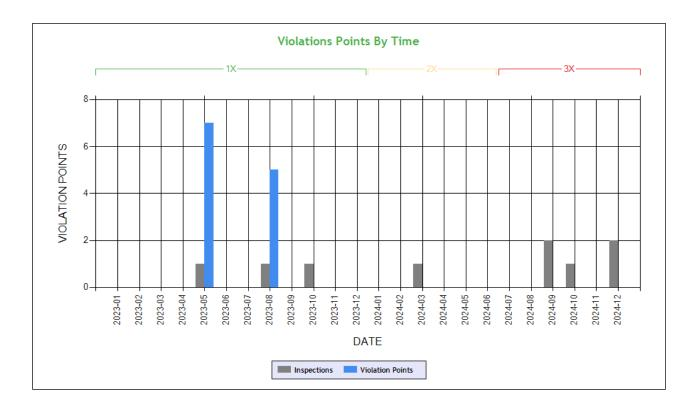
# # Violations is in (1-6/7-12/13-24mo)

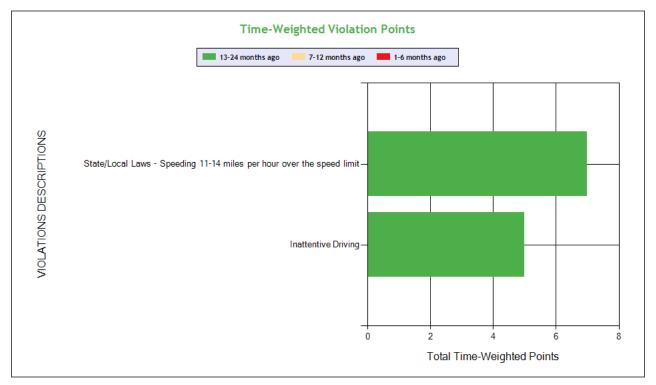
					Shaded = Ou	t Of Service	Violation					
Violation Group			Suspension	Brakes Out of Adjustment	Brakes All Others	Incomplete/Wr ong Log	Wheels Studs Clamps Etc.	Brakes All Others	Brakes All Others	Brakes All Others	Brakes All Others	Speeding 3
Violation Description	Total Time- weight ed Points by VIN	% of Total Time- weight ed Points by VIN		Clamp/Roto- Chamber type brake(s) out of adjustment	AIR DISC BRAKE - ROTOR (DISC) METAL TO METAL CONTACT ON A STEERING AXLE.	HOS (ELD) - DRIVER FAILED TO NOTE THE MALFUNCTI ON OF THE ELD AND PROVIDE WRITTEN NOTICE OF THE MALFUNCTI ON TO THE MOTOR CARRIER WITHIN 24 HOURS	HUBS - WHEEL SEAL LEAKING.	DRUM BRAKE - INADEQUAT E LINING/PAD THICKNESS.	DRUM BRAKE - INOPERATIV E OTHER THAN A STEERING AXLE.	DRUM BRAKE - LOOSE CHAMBER/SP IDER/CAMSH AFT SUPPORT BRACKET.	AIR BRAKE - CMV MANUFACTU RED ON OR AFTER 10/20/1994 HAS AN AUTOMATIC AIRBRAKE ADJUSTMEN T SYSTEM THAT FAILS TO COMPENSAT E FOR WEAR.	State/Local Laws - Speeding 11-14 miles per hour over the speed limit
Driver Resp			No	No	No	Yes	Yes	No	Yes	Yes	No	Yes
Total Time-weighted Points			27	20	18	15	12	12	12	12	12	7
% Total Time-Wt Pts			15.88	11.76	10.59	8.82	7.06	7.06	7.06	7.06	7.06	4.12
1XKYD49X1MJ447231	94	55.29		20 (1/1/0)	18 (1/0/0)				12 (1/0/0)	12 (1/0/0)	12 (1/0/0)	7 (0/0/1)
1GR1A0625LE158115	57	33.53	27 (1/0/0)				12 (2/0/0)	12 (1/0/0)				
3HSDZAPRXLN752339	15	8.82				15 (1/0/0)						
1JJV532B4KL155280	4	2.35										



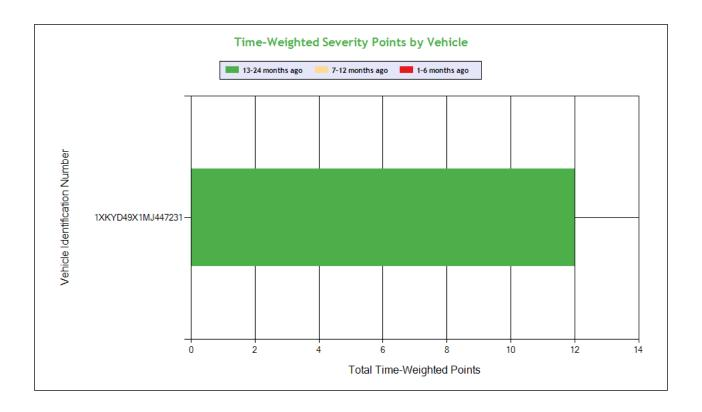
### SAFETY ANALYSIS TOC

# **Unsafe Driving**







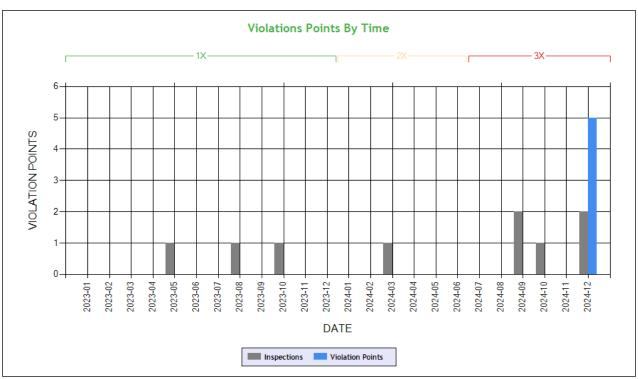


# See the Excel file for the complete analysis

# # Violations is in (1-6/7-12/13-24mo)

	Shaded = Out Of	Service Violation		
Violation Group			Speeding 3	Dangerous Driving
Violation Description	Total Time- weighted Points by VIN	% of Total Time- weighted Points by VIN	State/Local Laws - Speeding 11-14 miles per hour over the speed limit	Inattentive Driving
Driver Resp			Yes	Yes
Total Time-weighted Points			7	5
% Total Time-Wt Pts			58.33	41.67
1XKYD49X1MJ447231	12	100	7 (0/0/1)	5 (0/0/1)

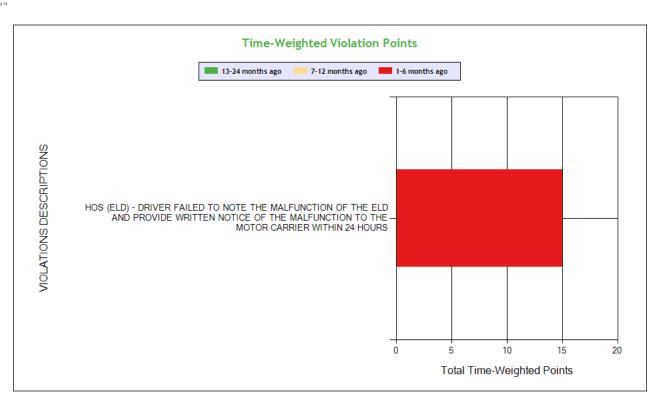
# **HOS Compliance**





CONFIDENTIAL - Intended for use by Amerigo Insurance Agency - Date: 2/18/2025

SHAH CARGO INC - DOT# 3860223 / MC1409930

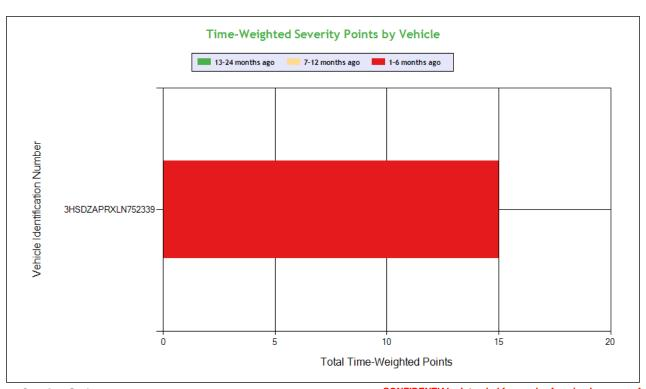


See the Excel file for the complete analysis

© 2025 Carrier Software

# Violations is in (1-6/7-12/13-24mo)

1-800-646-5152 www.carriersoftware.com Page 22



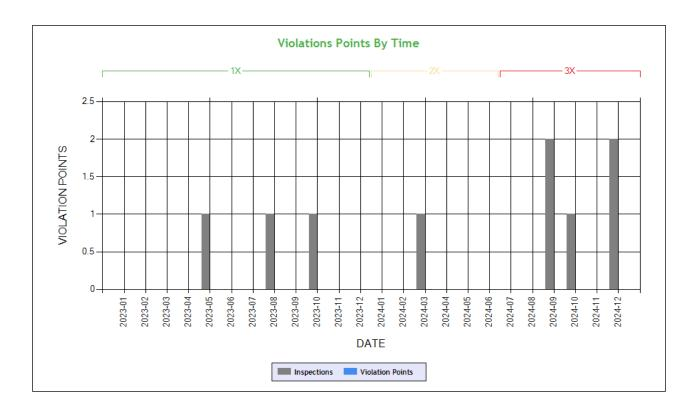


CONFIDENTIAL - Intended for use by Amerigo Insurance Agency - Date: 2/18/2025

SHAH CARGO INC - DOT# 3860223 / MC1409930

Violation Group			Incomplete/Wrong Log
Violation Description	Total Time-weighted Points by VIN	% of Total Time- weighted Points by VIN	HOS (ELD) - DRIVER FAILED TO NOTE THE MALFUNCTION OF THE ELD AND PROVIDE WRITTEN NOTICE OF THE MALFUNCTION TO THE MOTOR CARRIER WITHIN 24 HOURS
Driver Resp			Yes
Total Time-weighted Points			15
% Total Time-Wt Pts			100
3HSDZAPRXLN752339	15	100	15 (1/0/0)

#### **Driver Fitness**



Time-Weighted Violation Points - no data available to draw a chart Time-Weighted Severity Points by Vehicle - no data available to draw a chart

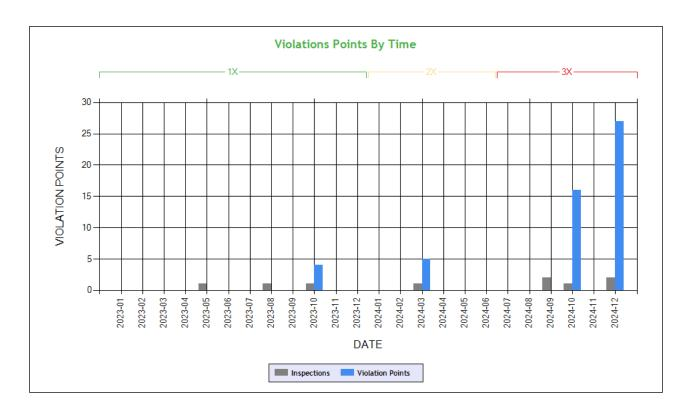
# See the Excel file for the complete analysis

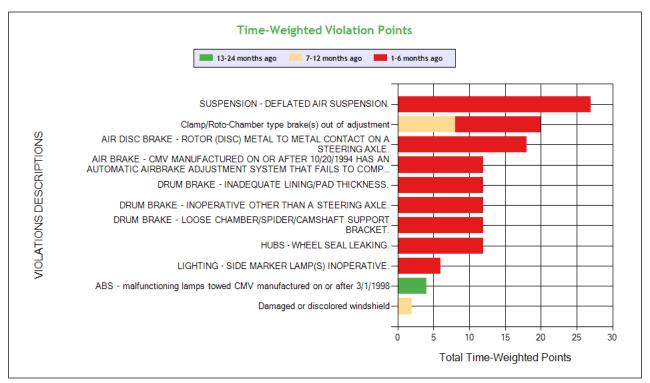
# # Violations is in (1-6/7-12/13-24mo)

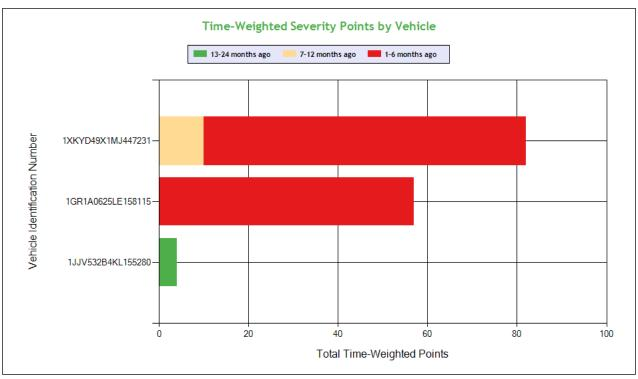
Shaded = Out Of Service Violation		
Violation Group		
Violation Description	Total Time-weighted Points by VIN	% of Total Time-weighted Points by VIN
Driver Resp		
Total Time-weighted Points		
% Total Time-Wt Pts		



#### **Vehicle Maintenance**









CONFIDENTIAL - Intended for use by Amerigo Insurance Agency - Date: 2/18/2025

SHAH CARGO INC - DOT# 3860223 / MC1409930

# See the Excel file for the complete analysis

# # Violations is in (1-6/7-12/13-24mo)

					Shaded = Ou	t Of Service	Violation					
Violation Group			Suspension	Brakes Out of Adjustment	Brakes All Others	Brakes All Others	Brakes All Others	Brakes All Others	Brakes All Others	Wheels Studs Clamps Etc.	Lighting	Not used in SMS Calculation
Violation Description	Total Time- weight ed Points by VIN	% of Total Time- weight ed Points by VIN	SUSPENSION - DEFLATED AIR SUSPENSION.	Clamp/Roto- Chamber type brake(s) out of adjustment	AIR DISC BRAKE - ROTOR (DISC) METAL TO METAL TO A STEERING AXLE.	DRUM BRAKE - INADEQUAT E LINING/PAD THICKNESS.	DRUM BRAKE - INOPERATIV E OTHER THAN A STEERING AXLE.	DRUM BRAKE - LOOSE CHAMBER'SP IDER/CAMSH AFT SUPPORT BRACKET.	AIR BRAKE - CMV MANUFACTU RED ON OR AFTER 10/20/1994 HAS AN AUTOMATIC AIRBRAKE ADJUSTMEN T SYSTEM THAT FAILS TO COMPENSAT E FOR WEAR.	HUBS - WHEEL SEAL LEAKING.	LIGHTING - SIDE MARKER LAMP(S) INOPERATIV E.	BRAKES OUT OF SERVICE: The number of defective brakes is equal to or greater than 20 percent of the service brakes on the vehicle or combination
Driver Resp			No	No	No	No	Yes	Yes	No	Yes	Yes	N/A
Total Time-weighted Points			27	20	18	12	12	12	12	12	6	6
% Total Time-Wt Pts			18.88	13.99	12.59	8.39	8.39	8.39	8.39	8.39	4.20	4.20
1XKYD49X1MJ447231	82	57.34		20 (1/1/0)	18 (1/0/0)		12 (1/0/0)	12 (1/0/0)	12 (1/0/0)			6 (1/0/0)
1GR1A0625LE158115	57	39.86	27 (1/0/0)			12 (1/0/0)				12 (2/0/0)	6 (1/0/0)	
1JJV532B4KL155280	4	2.80										

#### COLOR CODED CRASH TABLE TOC

No crashes have been reported by the DOT on this Motor Carrier INSPECTIONS WITH SHARED EQUIPMENT:
No Data



**LEGEND** 

**Vehicle Information** 

Inspection for DOT # being analyzed

Inspection for Different DOT #

**Crash Information for specific VIN** 

### **INSPECTION DETAILS for ALL Inspections**

PDF shows the first 100 Power Unit & Trailer VINs with most recent inspections using data from the last 4 years

### **POWER UNIT Inspections Section**

VIN: 3HSDZAP	RXLN752339		Uni	t: Truck Tractor Year: 2020	Make: INTER	RNATIONAL	
DOT No: 38602	223	Docket No: N	MC1409930	Name: SHAH CARGO INC	Inters	state: Yes	
Date	Unit License	Unit Lic State	Violation Unit	Violation Description	Severity	oos	Citation
12/12/2024	ZP30133	CA	D	392.2SLL	0	No	CE494183
12/12/2024	ZP30133	CA	D	395.34A1ELDDFN - HOS (ELD) - DRIVER FAILED TO NOTE THE MALFUNCTION OF THE ELD AND PROVIDE WRITTEN NOTICE OF THE MALFUNCTION TO THE MOTOR CARRIER WITHIN 24 HOURS	5	No	
09/09/2024	ZP30133	CA	-	-	-	-	-
DOT No: 53467	•	Docket No: N	MC138328	Name: WERNER ENTERPRISES INC	Inters	state: Yes	
Date	Unit License	Unit Lic State	Violation Unit	Violation Description	Severity	oos	Citation
06/10/2023	W33035	NE	D	392.2SLLS2 - State/Local Laws - Speeding 6-10 miles per hour over the speed limit	4	No	
02/23/2022	W33035	NE	-	-	-	-	-
08/07/2020	TEMP	NE	-	-	-	-	-

VIN: 1XKYD49	X1MJ447231		Uni	it: Truck Tractor Year: 2021	Make: KENW	ORTH	
<b>DOT No: 3860</b>	223	Docket No: N	IC1409930	Name: SHAH CARGO INC	Inters	state: Yes	
Date	Unit License	Unit Lic State	Violation Unit	Violation Description	Severity	oos	Citation
12/11/2024	YP76525	CA	1	393.47E - Clamp/Roto-Chamber type brake(s) out of adjustment	4	No	
12/11/2024	YP76525	CA	1	393.48ABIBD - DRUM BRAKE - INOPERATIVE OTHER THAN A STEERING AXLE.	4	No	
12/11/2024	YP76525	CA	1	393.48ABLMACBD - DRUM BRAKE - LOOSE CHAMBER/SPIDER/CAMSHAFT SUPPORT BRACKET.	4	No	
12/11/2024	YP76525	CA	1	392.2SLLSOA	0	No	
10/09/2024	YP76525	CA	1	393.53BB - AIR BRAKE - CMV MANUFACTURED ON OR AFTER 10/20/1994 HAS AN AUTOMATIC AIRBRAKE ADJUSTMENT SYSTEM THAT FAILS TO COMPENSATE FOR WEAR.	4	No	
10/09/2024	YP76525	CA	1	396.3A1BOS - BRAKES OUT OF SERVICE: The number of defective brakes is equal to or greater than 20 percent of the service brakes on the vehicle or combination	0	Yes	DA048216
10/09/2024	YP76525	CA	1	393.47D1BRMMCADSA - AIR DISC BRAKE - ROTOR (DISC) METAL TO METAL CONTACT ON A STEERING AXLE.	4	Yes	
03/19/2024	YP76525	CA	1	393.47E - Clamp/Roto-Chamber type brake(s) out of adjustment	4	No	
03/19/2024	YP76525	CA	1	393.60C - Damaged or discolored windshield	1	No	
10/02/2023	YP76525	CA	-	-	-	-	-
08/23/2023	YP76525	CA	D	392.2SLLEWA1 - State/Local Laws - Excessive Weight - 1-2500 Lbs Over On An Axle/Axle Groups.	0	No	EA4201278
05/08/2023	YP76525	CA	D	392.2SLLS3 - State/Local Laws - Speeding 11-14 miles per hour over the speed limit	7	No	
<b>DOT No: 3173</b>	158	Docket No: N	IC120156	Name: TJ LOGISTICS LLC	Inters	state: Yes	



Date	Unit License	Unit Lic State	Violation Unit	Violation Description	Severity	oos	Citation
01/08/2023	YP00700	CA	D	392.2SLLS2 - State/Local Laws - Speeding 6-10 miles per hour over the speed limit	4	No	
04/06/2022	YP00700	CA	1	393.60D - Glazing permits less than 70 percent of light	1	No	
03/26/2021	YP00700	CA	-	-	-	-	-

VIN: 3AKJHHI	DR3MSMG8757		Unit	Truck Tractor	Year: 2021	Make: FREIG	HTLINER	
<b>DOT No: 3860</b>	223	Docket No: N	MC1409930	Name: SHAH CARGO INC		Interstate: Yes		
Date	Unit License	Unit Lic State	Violation Unit	Violation Description		Severity	oos	Citation
09/25/2024	ZP30112	CA	-	-		-	=	-

# **TRAILER Inspections Section**

VIN: 3HSDZAP	RXLN752339		Uni	it: Truck Tractor Year: 2020	Make: INTER	NATIONAL	
<b>DOT No: 38602</b>	223	Docket No: I	MC1409930	Name: SHAH CARGO INC	e: SHAH CARGO INC Interstate:		
Date	Unit License	Unit Lic State	Violation Unit	Violation Description	Severity	oos	Citation
12/12/2024	ZP30133	CA	D	392.2SLL	0	No	CE494183
12/12/2024	ZP30133	CA	D	395.34A1ELDDFN - HOS (ELD) - DRIVER FAILED TO NOTE THE MALFUNCTION OF THE ELD AND PROVIDE WRITTEN NOTICE OF THE MALFUNCTION TO THE MOTOR CARRIER WITHIN 24 HOURS	5	No	
09/09/2024	ZP30133	CA	-	<u>-</u>	-	-	-
DOT No: 53467	7	Docket No: I	MC138328	Name: WERNER ENTERPRISES INC	Inters	state: Yes	
Date	Unit License	Unit Lic State	Violation Unit	Violation Description	Severity	oos	Citation
06/10/2023	W33035	NE	D	392.2SLLS2 - State/Local Laws - Speeding 6-10 miles per hour over the speed limit	4	No	
02/23/2022	W33035	NE	-	-	-	-	-
08/07/2020	TEMP	NE	-	-	-	-	-

VIN: 1XKYD49X1MJ447231			Uni	it: Truck Tractor Year: 2021	Make: KENW	ORTH	
<b>DOT No: 3860</b>	223	Docket No: I	MC1409930	Name: SHAH CARGO INC	Interstate: Yes		
Date	Unit License	Unit Lic State	Violation Unit	Violation Description	Severity	oos	Citation
12/11/2024	YP76525	CA	1	393.47E - Clamp/Roto-Chamber type brake(s) out of adjustment	4	No	
12/11/2024	YP76525	CA	1	393.48ABIBD - DRUM BRAKE - INOPERATIVE OTHER THAN A STEERING AXLE.	4	No	
12/11/2024	YP76525	CA	1	393.48ABLMACBD - DRUM BRAKE - LOOSE CHAMBER/SPIDER/CAMSHAFT SUPPORT BRACKET.	4	No	
12/11/2024	YP76525	CA	1	392.2SLLSOA	0	No	
10/09/2024	YP76525	CA	1	393.53BB - AIR BRAKE - CMV MANUFACTURED ON OR AFTER 10/20/1994 HAS AN AUTOMATIC AIRBRAKE ADJUSTMENT SYSTEM THAT FAILS TO COMPENSATE FOR WEAR.	4	No	
10/09/2024	YP76525	CA	1	396.3A1BOS - BRAKES OUT OF SERVICE: The number of defective brakes is equal to or greater than 20 percent of the service brakes on the vehicle or combination	0	Yes	DA048216
10/09/2024	YP76525	CA	1	393.47D1BRMMCADSA - AIR DISC BRAKE - ROTOR (DISC) METAL TO METAL CONTACT ON A STEERING AXLE.	4	Yes	
03/19/2024	YP76525	CA	1	393.47E - Clamp/Roto-Chamber type brake(s) out of adjustment	4	No	
03/19/2024	YP76525	CA	1	393.60C - Damaged or discolored windshield	1	No	
10/02/2023	YP76525	CA	-	-	-	-	_
08/23/2023	YP76525	CA	D	392.2SLLEWA1 - State/Local Laws - Excessive Weight - 1-2500 Lbs Over On An Axle/Axle Groups.	0	No	EA4201278
05/08/2023	YP76525	CA	D	392.2SLLS3 - State/Local Laws - Speeding 11-14 miles per hour over the speed limit	7	No	
<b>DOT No: 3173</b>	158	Docket No: I	MC120156	Name: TJ LOGISTICS LLC	Inters	state: Yes	



Date	Unit License	Unit Lic State	Violation Unit	Violation Description	Severity	oos	Citation
01/08/2023	YP00700	CA	D	392.2SLLS2 - State/Local Laws - Speeding 6-10 miles per hour over the speed limit	4	No	
04/06/2022	YP00700	CA	1	393.60D - Glazing permits less than 70 percent of light	1	No	
03/26/2021	YP00700	CA	-	-	-	-	_

VIN: 3AKJHH	DR3MSMG8757		Unit	: Truck Tractor	Year: 2021	Make: FREIG	HTLINER	
DOT No: 3860223		Docket No: MC1409930 Name: SHAH CARGO INC			Inters	tate: Yes		
Date	Unit License	Unit Lic State	Violation Unit	Violation Description		Severity	oos	Citation
09/25/2024	ZP30112	CA	-	-		-	-	-

Inspection Summary By Month (based on inspections from the last 4 years) ToC											
Year-Month	Number of Inspections	Number of Power Units	Total Violations	Total OOS Inspections	Total Severity Points	Number of Crashes					
2024-12	2	2	13	1	34	0					
2024-10	1	1	5	1	16	0					
2024-09	2	2	0	0	0	0					
2024-03	1	1	2	0	5	0					
2023-10	1	1	1	0	4	0					
2023-08	1	1	2	0	0	0					
2023-05	1	1	1	0	7	0					

VIN Inspection	Violation Deta	ils ToC							
# of VINs: 6 # of In	sp: 12 Severity We	ight: 117 Avg. Weig	ht/VIN: 9.8 (based	on inspections in the	e last 4 years, showi	ng top 50 VINs inspe	ected most recently)		
VIN 3H3V532K9NJ042019		# of Inspections: 1		Total Se	verity: 5	Percentage o	f Total: 4.27%	Avg. Weight Pe	r Inspection: 5.0
Inspection Date	Inspection ID	Inspection State	Location Description	Total Severity	# of Violations	Shipper Name	Inspection Level	Post Accident	Out of Service
12/12/2024	83397297	OR	UMATILLA OR	5	1	HARTLEY PRODUCE	3	No	No
ВА	SIC	Unit	Туре	Sev	erity	Descr	ription	Out of	Service
Hours-Of-Seriv	ce Compliance	Semi <sup>*</sup>	Trailer		5	DRIVER FAILEI	FN:HOS (ELD) - D TO NOTE THE NCTION	N	lo
VIN 3HSDZAF	PRXLN752339	# of Inspe	ections: 1	Total Se	verity: 5	Percentage o	f Total: 4.27%	Avg. Weight Pe	r Inspection: 5.0
Inspection Date	Inspection ID	Inspection State	Location Description	Total Severity	# of Violations	Shipper Name	Inspection Level	Post Accident	Out of Service
12/12/2024	83397297	OR	UMATILLA OR	5	2	HARTLEY PRODUCE	3	No	No
ВА	SIC	Unit Type		Severity		Description		Out of Service	
Hours-Of-Seriv	ce Compliance	Truck Tractor		5		395.34A1ELDDFN:HOS (ELD) - DRIVER FAILED TO NOTE THE MALFUNCTION		No	
		Truck Tractor			0	392.2SLL		No	
VIN 1GR1A0	625LE158115	# of Inspections: 2		Total Severity: 41		Percentage of Total: 35.04%		Avg. Weight Per Inspection: 20.5	
Inspection Date	Inspection ID	Inspection State	Location Description	Total Severity	# of Violations	Shipper Name	Inspection Level	Post Accident	Out of Service
12/11/2024	83381126	CA	SAN ONOFRE NB IF	25	6		1	No	Yes
ВА	SIC	Unit Type		Severity		Description		Out of Service	
Vehicle Ma	aintenance	Semi Trailer		7		393.207FSDAS:SUSPENSION - DEFLATED AIR SUSPENSION.		Yes	
Vehicle Ma	aintenance	Semi Trailer		4		393.47D2BLTBD:DRUM BRAKE - INADEQUATE LINING/PAD THICKNESS.		No	
Vehicle Ma	aintenance	Semi '	Trailer	•	4	393.47E:Clamp/Roto-Chamber type brake(s) out of adjustment		No	
Vehicle Maintenance		Semi Trailer		4		393.48ABIBD:DRUM BRAKE - INOPERATIVE OTHER THAN A STEERING AXL		No	
Vehicle Maintenance		Semi Trailer		4		393.48ABLMACBD:DRUM BRAKE - LOOSE CHAMBER/SPIDER/CAMSHAFT SUPPORT		No	
Vehicle Ma	aintenance	Semi <sup>*</sup>	Trailer	:	2	396.5BHWSL:HUE	BS - WHEEL SEAL KING.	N	lo



1-800-646-5152 info@CarrierSoftware.com

WHERE TRUTH BUILDS TRUST									
Inspection Date	Inspection ID	Inspection State	Location Description	Total Severity	# of Violations	Shipper Name	Inspection Level	Post Accident	Out of Service
10/09/2024	82994820	CA	CACHE CREEK SCALES	16	5	SPECCHEM	1	No	Yes
BASIC		Unit '	Туре	Sev	erity	Desc	ription	Out of	Service
Vehicle Ma	intenance	Semi 1	Trailer		6	393.9ALSML:L	IGHTING - SIDE	N	0
Vehiele Me	intononoo	Somi 7	Frailer		4	,	S) INOPERATIVE.	V	
Vehicle Ma	iintenance	Semi 1	raller	,	4	BRAKE - ROTOR	CADSA:AIR DISC (DISC) METAL TO CONTA	Y	
Vehicle Ma	iintenance	Semi 1	Frailer	,	4	393.53BB:AIR MANUFACTURE 10/2	BRAKE - CMV ED ON OR AFTER 0/199	N	0
Vehicle Ma	intenance	Semi 1	Trailer		2		BS - WHEEL SEAL KING.	N	0
Vehicle Ma	intenance	Semi 1	<b>Frailer</b>		0		RAKES OUT OF ber of defective bra	Y	es
VIN 1XKYD49	X1MJ447231	# of Inspe	ections: 6	Total Se	verity: 57	Percentage of	f Total: 48.72%	Avg. Weight Pe	Inspection: 9.5
Inspection Date	Inspection ID	Inspection State	Location Description	Total Severity	# of Violations	Shipper Name	Inspection Level	Post Accident	Out of Service
12/11/2024	83381126	CA	SAN ONOFRE NB	25	8		1	No	Yes
BAS	SIC	Unit '	Туре	Sev	erity	Desc	ription	Out of	Service
Vehicle Ma	intenance	Truck 1	Fractor		7	393.207FSDAS	:SUSPENSION -	Y	es
Vehicle Ma	intonance	Truck 1	Fractor		4	<u> </u>	SUSPENSION. D:DRUM BRAKE -		0
venicie ma	iintenance	Truck	ractor	'	4	INADEQUAT	E LINING/PAD (NESS.	N	<b>.</b>
Vehicle Ma	intenance	Truck 1	Fractor	,	4	393.47E:Clamp/R brake(s) out	oto-Chamber type of adjustment	N	0
Vehicle Ma	iintenance	Truck 1	Fractor		4	INOPERATIVE	DRUM BRAKE - OTHER THAN A ING AXL	N	0
Vehicle Ma	intenance	Truck 1	Fractor		4	393.48ABLMACBD:DRUM BRAKE - LOOSE CHAMBER/SPIDER/CAMSHAFT SUPPORT		No	
Vehicle Ma	intenance	Truck Tractor		2		396.5BHWSL:HUBS - WHEEL SEAL LEAKING.		No	
		Truck Tractor		0		392.2SLLEQP		N	0
		Truck Tractor		0		392.2SLLSOA		No	
Inspection Date	Inspection ID	Inspection State	Location Description	Total Severity	# of Violations	Shipper Name	Inspection Level	Post Accident	Out of Service
10/09/2024	82994820	CA	CACHE CREEK SCALES	16	5	SPECCHEM	1	No	Yes
BAS	SIC	Unit Type		Severity		Desc	ription	Out of	Service
Vehicle Ma	intenance	Truck 1	Tractor		6		IGHTING - SIDE	N	0
Vehicle Ma	intenance	Truck 1	Fractor	4		MARKER LAMP(S) INOPERATIVE.  393.47D1BRMMCADSA:AIR DISC BRAKE - ROTOR (DISC) METAL TO METAL CONTA		Y	es
Vehicle Ma	intenance	Truck 1	Fractor		4	393.53BB:AIR BRAKE - CMV MANUFACTURED ON OR AFTER 10/20/199		No	
Vehicle Ma	intenance	Truck Tractor		2		396.5BHWSL:HUBS - WHEEL SEAL LEAKING.		No	
Vehicle Ma	intenance	Truck 1	Fractor	0		396.3A1BOS:BRAKES OUT OF SERVICE: The number of defective bra		Y	es
Inspection Date	Inspection ID	Inspection State	Location Description	Total Severity	# of Violations	Shipper Name	Inspection Level	Post Accident	Out of Service
03/19/2024	81169262	CA	DORRIS AG STATION	5	2		1	No	No
BAS	SIC	Unit '	Туре	Sev	erity	Description		Out of	Service
Vehicle Ma	intenance	Truck 1	Fractor	,	4	393.47E:Clamp/R brake(s) out	oto-Chamber type of adjustment	N	0
Vehicle Ma	intenance	Truck 1	Fractor		1	393.60C:Damag wind	ed or discolored shield	N	0
Inspection Date	Inspection ID	Inspection State	Location Description	Total Severity	# of Violations	Shipper Name	Inspection Level	Post Accident	Out of Service
10/02/2023	79824219	CA	DONNER PASS CVEF	4	1	MORGAN FOODS	1	No	No
BASIC		Unit '	Туре		erity	Desc	ription	Out of	Service
Vehicle Maintenance		Truck 1	Tractor		4	393.55E:ABS - ma	Ifunctioning lamps manufactured	N	0
Inspection Date	Inspection ID	Inspection State	Location Description	Total Severity	# of Violations	Shipper Name	Inspection Level	Post Accident	Out of Service
08/23/2023	79536366	NE	MM181 I80 WB	0	1	CSS FARMS/IN-N- OUT BURGER	3	No	No
BAS	SIC	Unit '	Туре	Sev	erity		ription	Out of	Service
- BA		Truck 1			0	392.2SLLEWA1:5	State/Local Laws - ht - 1-2500 Lbs O		0
Inspection Date	Inspection ID	Inspection State	Location	Total Severity	# of Violations	Shipper Name	Inspection Level	Post Accident	Out of Service
			Description						



### SHAH CARGO INC - DOT# 3860223 / MC1409930

05/08/2023	78609328	MN	RED RIVER WEIGH STATION	7	1		3	No	No
ВА	SIC	Unit	Туре	Sev	erity	Descr	iption	Out of	Service
Unsafe Driving		Truck '	Tractor		7	392.2SLLS3:State/Local Laws - Speeding 11-14 miles per hour o		No	
VIN VI	N/8115	# of Inspe	ections: 1	Total Se	verity: 5	Percentage of	f Total: 4.27%	Avg. Weight Per	r Inspection: 5.0
Inspection Date	Inspection ID	Inspection State	Location Description	Total Severity	# of Violations	Shipper Name	Inspection Level	Post Accident	Out of Service
03/19/2024	81169262	CA	DORRIS AG STATION	5	2		1	No	No
ВА	SIC	Unit Type		Severity		Description		Out of Service	
Vehicle Ma	aintenance	Semi Trailer		4		393.47E:Clamp/Roto-Chamber type brake(s) out of adjustment		No	
Vehicle Ma	aintenance	Semi Trailer		1		393.60C:Damaged or discolored windshield		No	
VIN 1JJV532	B4KL155280	# of Inspections: 1		Total Severity: 4		Percentage of Total: 3.42%		Avg. Weight Per Inspection: 4.0	
Inspection Date	Inspection ID	Inspection State	Location Description	Total Severity	# of Violations	Shipper Name	Inspection Level	Post Accident	Out of Service
10/02/2023	79824219	CA	DONNER PASS CVEF	4	1	MORGAN FOODS	1	No	No
ВА	SIC	Unit Type		Sev	erity	Descr	iption	Out of	Service
Vehicle Maintenance		Semi Trailer		4		393.55E:ABS - malfunctioning lamps towed CMV manufactured		No	



Inspection History	ToC						
Inspection Date	Report Number	Report State	Plate Number	Plate State	Туре	Severity Weight	Time Weight
12/12/2024	AW41530044	OR	ZP30133	CA	Truck Tractor		3
3HSDZAPRXLN75233 MALFUNCTION OF TH HOURS	9 - Power Unit - Hours- HE ELD AND PROVIDE	Of-Service Violation: 3 E WRITTEN NOTICE C	95.34A1ELDDFNHOS OF THE MALFUNCTION	(ELD) - DRIVER FAILE N TO THE MOTOR CAI	D TO NOTE THE RRIER WITHIN 24	5	
3HSDZAPRXLN75233	9 - Power Unit - State/L	ocal Laws Violation: 3	92.2SLL			0	
12/11/2024	NC4W006348	CA	YP76525	CA	Truck Tractor		3
1XKYD49X1MJ447231	I - Power Unit - State/L	ocal Laws Violation: 39	2.2SLLEQP			0	
1XKYD49X1MJ447231	I - Power Unit - State/L	ocal Laws Violation: 39	2.2SLLSOA			0	
1XKYD49X1MJ447231 SUSPENSION.	I - Power Unit - OOS V	ehicle Maintenance Vic	olation: 393.207FSDAS	SUSPENSION - DEFLA	ATED AIR	7	
1XKYD49X1MJ447231 THICKNESS.	I - Power Unit - Vehicle	Maintenance Violation	: 393.47D2BLTBDDRU	IM BRAKE - INADEQU	ATE LINING/PAD	4	
1XKYD49X1MJ447231	I - Power Unit - Vehicle	Maintenance Violation	: 393.47EClamp/Roto-0	Chamber type brake(s)	out of adjustment	4	
1XKYD49X1MJ447231 STEERING AXLE.	I - Power Unit - Vehicle	Maintenance Violation	: 393.48ABIBDDRUM I	BRAKE - INOPERATIV	E OTHER THAN A	4	
1XKYD49X1MJ447231 CHAMBER/SPIDER/C	I - Power Unit - Vehicle AMSHAFT SUPPORT	Maintenance Violation BRACKET.	: 393.48ABLMACBDDF	RUM BRAKE - LOOSE		4	
1XKYD49X1MJ447231	I - Power Unit - Vehicle	Maintenance Violation	: 396.5BHWSLHUBS -	WHEEL SEAL LEAKIN	IG.	2	
10/09/2024	NC0Q003373	CA	YP76525	CA	Truck Tractor		3
1XKYD49X1MJ447231 METAL TO METAL CO			olation: 393.47D1BRMN	ICADSAAIR DISC BRA	KE - ROTOR (DISC)	4	
1XKYD49X1MJ447231 10/20/1994 HAS AN A	I - Power Unit - Vehicle UTOMATIC AIRBRAKE	Maintenance Violation ADJUSTMENT SYST	: 393.53BBAIR BRAKE EM THAT FAILS TO C	E - CMV MANUFACTUR OMPENSATE FOR WE	RED ON OR AFTER EAR.	4	
1XKYD49X1MJ447231 INOPERATIVE.	I - Power Unit - Vehicle	Maintenance Violation	: 393.9ALSMLLIGHTIN	IG - SIDE MARKER LA	MP(S)	6	
1XKYD49X1MJ447231 defective brakes is equ				AKES OUT OF SERVI	CE: The number of	0	
1XKYD49X1MJ447231	I - Power Unit - Vehicle	Maintenance Violation	: 396.5BHWSLHUBS -	WHEEL SEAL LEAKIN	IG.	2	
09/25/2024	AW40280059	OR	ZP30112	CA	Truck Tractor		3
09/09/2024	UEX2003551	CA	ZP30133	CA	Truck Tractor		3
03/19/2024	UDFU003258	CA	YP76525	CA	Truck Tractor		2
1XKYD49X1MJ447231	I - Power Unit - Vehicle	Maintenance Violation	: 393.47EClamp/Roto-	Chamber type brake(s)	out of adjustment	4	
1XKYD49X1MJ447231	I - Power Unit - Vehicle	Maintenance Violation	: 393.60CDamaged or	discolored windshield		1	
10/02/2023	NBAA005987	CA	YP76525	CA	Truck Tractor		1
1XKYD49X1MJ447231 or after 3/1/1998	I - Power Unit - Vehicle	Maintenance Violation	: 393.55EABS - malfun	ctioning lamps towed C	MV manufactured on	4	
08/23/2023	T175000197	NE	YP76525	CA	Truck Tractor		1
1XKYD49X1MJ447231 Over On An Axle/Axle		ocal Laws Violation: 39	2.2SLLEWA1State/Loc	cal Laws - Excessive W	eight - 1-2500 Lbs	0	
05/08/2023	00WI007222	MN	YP76525	CA	Truck Tractor		1
1XKYD49X1MJ447231 speed limit	I - Power Unit - Unsafe	Driving Violation: 392.	2SLLS3State/Local Lav	vs - Speeding 11-14 mil	es per hour over the	7	
Only the first 20 inspec	ctions are shown. See t	he live report for more	data.	-			