Table of Contents

1. Overview	2. BASIC Scores History
3. BASIC Measures	4. KPI: BASIC Measures by Cargo Group
5. Estimated ISS Score	6. Investigation Results
7. Penalties History	8. Acute Critical Violations
9. Red Flag Violation Details	10. DOT Registration Information
11. DOT MCS-150 History	12. Crash Summary
13. Inspection Summary	14. KPI: Inspection Viol OOS Rates by Cargo Group
15. FHWA Registration Information	16. FHWA Insurance Information
17. FHWA Authorities	18. Severe Violations
19. Violation Report	20. Violation Summary
21. Violation Enforcement Chronology	22. Inspection Violations & OOS Counts
23. Radius Of Operation	24. Inspection & Crash Locations
25. Cargo Hot Spots	26. Inspection Violations & OOS Chronology
27. Percent of Insp & Crash by State	28. VIN Insp Summary by State
29. Violations By Unit Type	30. Equipment Ownership
31. Equipment Details	32. Vehicle Age
33. States of Power Unit Registrations	34. Equipment Acquisitions
35. Driver Details	36. Shared VIN Summary
37. Shipper Table	38. Safety Summary
39. Safety Details	40. Crash Detail Color Coded
41. Inspections with Shared Equipment	42. Inspection Tabular Details
43. Inspection Summary By Month	44. VIN Inspection Violation Details
45. Inspection History	

AIA	
WHERE TRUTH BUILDS TRUST	

Business Address	Contact Info	FHWA Address	Mailing Address
2327 FLATBOAT ST	(209)-676-0076	2327 FLATBOAT ST	2327 FLATBOAT ST
STOCKTON, CA		STOCKTON,CA,95206	STOCKTON, CA
95206	HARJAPTRANS@GMAIL.COM	Phone:(209)-676-0076	95206

Overv	iew T	
01011	10 m	

Operating Status:	AUTHORIZED FOR Property
One other company viewed this	DOT in the past two months
Crash/PU ratio:	0.0%
Clean Inspection ratio:	50.0%

Estimated BASIC Scores (as of 2/28/2025)

	Unsafe Driving	Hours of Service	Driver Fitness	Controlled Sub. and Alcohol	Vehicle Maintenance	HM Compliance	Crash
Relative Scores	0% O	0% 📀	0% 〇	0% 〇	0% Θ	0% 〇	0% 〇
Alert Status	No	No	No	No	No	No	No

Estimated Inspection Selection System (ISS) Score: 7 Category: Pass

BASIC Scores History - Unsafe Driving ToC	
There are no Scores for this BASIC	

BASIC Scores History - Hours of Service	ТоС

There are no Scores for this BASIC

BASIC Score	es His	tory	- Driver Fitness	ТоС
	-			

There are no Scores for this BASIC

BASIC Scores History - Controlled Substance	ТоС
There are no Scores for this BASIC	



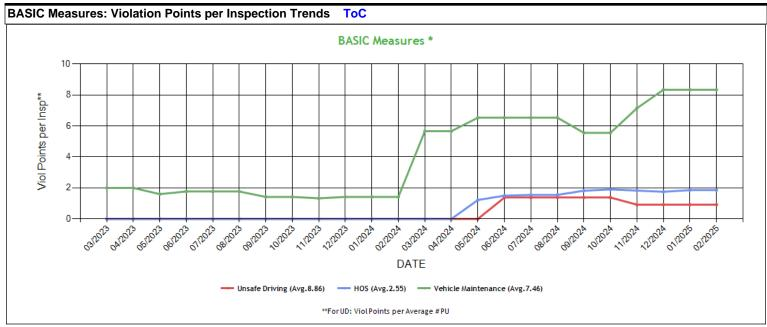
BASIC Scores History - Vehicle Maintenance ToC

There are no Scores for this BASIC

BASIC Scores History - Crash ToC

There are no Scores for this BASIC

BASIC Scores History - Hazmat ToC	
There are no Scores for this BASIC	



* BASIC Measures are the absolute SMS scores that are compared within each Safety Event Group to determine the BASIC Score percentiles. Averages based on fleets with 1-5 power units.



Carrier Software 1-800-646-5152

info@CarrierSoftware.com

BASIC Measures	* - Table	ТоС
----------------	-----------	-----

UD-Unsafe	UD-Unsafe Driving, HOS-Hours of Service, DF-Driver Fitness, CS-Controlled Substances, VM-Vehicle Maintenance														
Date	UD Measure	UD AC	UD with Viol	HOS Measure	HOS AC	HOS with Viol	DF Measure	DF AC	DF with Viol	CS Measure	CS AC	CS with Viol	VM Measure	VM AC	VM with Viol
02/2025	0.92	Ν	1	1.86	Ν	2	0.00	Ν	0	0.00	Ν	0	8.33	Ν	2
01/2025	0.92	Ν	1	1.86	Ν	2	0.00	Ν	0	0.00	Ν	0	8.33	N	2
12/2024	0.92	Ν	1	1.75	Ν	2	0.00	Ν	0	0.00	Ν	0	8.33	Ν	2
11/2024	0.92	Ν	1	1.83	Ν	2	0.00	Ν	0	0.00	Ν	0	7.14	Ν	2
10/2024	1.38	Ν	1	1.90	Ν	2	0.00	Ν	0	0.00	Ν	0	5.55	N	2
09/2024	1.38	Ν	1	1.82	N	2	0.00	Ν	0	0.00	Ν	0	5.55	N	2
08/2024	1.38	Ν	1	1.55	Ν	2	0.00	Ν	0	0.00	Ν	0	6.53	N	3
07/2024	1.38	Ν	1	1.55	Ν	2	0.00	Ν	0	0.00	Ν	0	6.53	N	3
06/2024	1.38	Ν	1	1.50	N	2	0.00	Ν	0	0.00	Ν	0	6.53	N	3
05/2024	0.00	Ν	0	1.22	Ν	1	0.00	Ν	0	0.00	Ν	0	6.53	N	3
04/2024	0.00	Ν	0	0.00	Ν	0	0.00	Ν	0	0.00	Ν	0	5.66	N	3
03/2024	0.00	Ν	0	0.00	N	0	0.00	Ν	0	0.00	Ν	0	5.66	N	3
02/2024	0.00	Ν	0	0.00	Ν	0	0.00	Ν	0	0.00	Ν	0	1.42	Ν	2
01/2024	0.00	Ν	0	0.00	Ν	0	0.00	Ν	0	0.00	Ν	0	1.42	N	2
12/2023	0.00	Ν	0	0.00	N	0	0.00	Ν	0	0.00	Ν	0	1.42	N	2
11/2023	0.00	Ν	0	0.00	Ν	0	0.00	Ν	0	0.00	Ν	0	1.33	Ν	2
10/2023	0.00	Ν	0	0.00	Ν	0	0.00	Ν	0	0.00	Ν	0	1.42	N	2
09/2023	0.00	Ν	0	0.00	N	0	0.00	Ν	0	0.00	Ν	0	1.42	N	2
08/2023	0.00	Ν	0	0.00	Ν	0	0.00	Ν	0	0.00	Ν	0	1.77	N	1
07/2023	0.00	Ν	0	0.00	Ν	0	0.00	Ν	0	0.00	Ν	0	1.77	N	1
06/2023	0.00	Ν	0	0.00	N	0	0.00	Ν	0	0.00	Ν	0	1.77	N	1
05/2023	0.00	Ν	0	0.00	Ν	0	0.00	Ν	0	0.00	Ν	0	1.60	N	1
04/2023	0.00	Ν	0	0.00	Ν	0	0.00	Ν	0	0.00	Ν	0	2.00	N	1
03/2023	0.00	Ν	0	0.00	Ν	0	0.00	Ν	0	0.00	Ν	0	2.00	N	1
02/2023	0.00	Ν	0	0.00	Ν	0	0.00	Ν	0	0.00	Ν	0	2.66	N	1
01/2023	0.00	Ν	0	0.00	Ν	0	0.00	Ν	0	0.00	Ν	0	2.66	N	1
12/2022	0.00	Ν	0	0.00	Ν	0	0.00	Ν	0	0.00	Ν	0	2.66	N	1
11/2022	0.00	Ν	0	0.00	Ν	0	0.00	Ν	0	0.00	Ν	0	4.00	N	1
10/2022	0.00	Ν	0	0.00	N	0	0.00	Ν	0	0.00	Ν	0	8.00	N	1
09/2022	0.00	Ν	0	0.00	Ν	0	0.00	Ν	0	0.00	Ν	0	8.00	N	1
08/2022	0.00	Ν	0	0.00	N	0	0.00	Ν	0	0.00	Ν	0	0.00	N	0
07/2022	0.00	Ν	0	0.00	N	0	0.00	Ν	0	0.00	Ν	0	0.00	N	0
06/2022	0.00	Ν	0	0.00	Ν	0	0.00	Ν	0	0.00	Ν	0	0.00	N	0
05/2022	0.00	Ν	0	0.00	N	0	0.00	Ν	0	0.00	Ν	0	0.00	N	0
04/2022	0.00	Ν	0	0.00	Ν	0	0.00	Ν	0	0.00	Ν	0	0.00	Ν	0

* BASIC Measures are the absolute SMS scores that are compared within each Safety Event Group to determine the BASIC Score percentiles.

KPI: BASIC Measures	KPI: BASIC Measures by Fleet Size and Cargo Group ToC													
Fleet Size: 1-5 PUs														
	Unsafe Driving Hours of Service Driver Fitness Controlled Vehicle Substance Maintenance								HM Comp	HM Compliance		sh		
Cargo Group (Companies)	Avg.	Comp. to Avg.	Avg.	Comp. to Avg.	Avg.	Comp. to Avg.	Avg.	Comp. to Avg.	Avg.	Comp. to Avg.	Avg.	Comp. to Avg.	Avg.	Comp. to Avg.
General Freight (482480)	0.78	Worse	0.23	Worse	0.20	Better	0.02	Better	1.90	Worse	0.01	Better	0.06	Better
HAR JAP TRANS INC 0.92 1.86 0.00 0.00 8.33 0.00 0.00														

Estimated ISS Score: ToC About the Inspection Selection System



Date	Estimated ISS Score	Recommendation	Algorithm
02/28/2025	7	Pass	Safety Algorithm
01/31/2025	7	Pass	Safety Algorithm
12/27/2024	6	Pass	Safety Algorithm
11/29/2024	7	Pass	Safety Algorithm
10/25/2024	6	Pass	Safety Algorithm
09/27/2024	7	Pass	Safety Algorithm
08/30/2024	7	Pass	Safety Algorithm
07/26/2024	7	Pass	Safety Algorithm
06/28/2024	7	Pass	Safety Algorithm
05/31/2024	7	Pass	Safety Algorithm
04/26/2024	4	Pass	Safety Algorithm
03/29/2024	4	Pass	Safety Algorithm
02/23/2024	1	Pass	Safety Algorithm
01/26/2024	1	Pass	Safety Algorithm
12/29/2023	1	Pass	Safety Algorithm
11/24/2023	2	Pass	Safety Algorithm
10/27/2023	2	Pass	Safety Algorithm
09/29/2023	1	Pass	Safety Algorithm
08/25/2023	1	Pass	Safety Algorithm
07/28/2023	1	Pass	Safety Algorithm
06/30/2023	1	Pass	Safety Algorithm
05/26/2023	1	Pass	Safety Algorithm
04/28/2023	1	Pass	Safety Algorithm
03/31/2023	1	Pass	Safety Algorithm
02/24/2023	1	Pass	Safety Algorithm
01/27/2023	1	Pass	Safety Algorithm
12/30/2022	1	Pass	Safety Algorithm
11/25/2022	72	Optional Inspect	Insufficient Data Algorithm
10/28/2022	63	Optional Inspect	Insufficient Data Algorithm
09/30/2022	63	Optional Inspect	Insufficient Data Algorithm
08/26/2022	63	Optional Inspect	Insufficient Data Algorithm
07/29/2022	63	Optional Inspect	Insufficient Data Algorithm
06/24/2022	63	Optional Inspect	Insufficient Data Algorithm
05/27/2022	63	Optional Inspect	Insufficient Data Algorithm
04/29/2022	63	Optional Inspect	Insufficient Data Algorithm

Investigation Results ToC

No Investigations reported on FMCSA website

Penalties History ToC

There is a problem with the Penalties data on FMCSA website.

Acute Critical Violations (Based on Investigations as per CSA Methodology Appendix A) ToC

No Data

No red flag violations in the last 24 months



DOT Registration Info	rmation: The following	information on this s	pecific DOT # is from the	ne Federal DOT (as of (Operating Authority			
DOT Registration: 04/18/20	22 Total Power Uni	ts: 2 Total T	rucks: 2 To	otal Trailers: 2 Total Passenger Vehicles: 0				
Status	Entity Type	Organization Type	Nation	Total Cars	Drivers / CDL Drivers			
A	С	-	US	0	2/2			
MCS-150 Date	Op Codes	Shipper Op Codes	Shipper HazMat Op Codes	Latest Review Type	Latest Review Document Number(Date)			
04/16/2024	А				()			
MCS-150 Mileage (Year)	Record Update Date	Transports Hazmats	DOT Census Date	Recordable Accident Rate	Preventable Accident Rate			
200,000 (2023)	04/16/2024	Ν	04/18/2022	0%	0%			
MCS-151 Mileage	Safety Rating (Date)	SEA Accident	SEA Driver	SEA Vehicle	SEA Management			
0	None (None)	0%	0%	0%	0%			
Classificat	ion Codes	Cargo Carried (per MCS-150)						
Authorized	d-For-Hire	General Freight						

DOT MCS-15	0 History To	DC	(as of 0	5/09/20	23 DOT c	ensus)			
Census Date	Census Date MCS-150 Date MCS-150 Mileag			Power Units	Drivers	Trailers	Company Rep1	Company Rep2	Email
5/9/2023	4/25/2023	100000	2022	1	1	2	RUPINDER S KHINDA		HARJAPTRANS@GMAIL.COM
1/9/2023	12/12/2022	80000	2022	1	1	1	RUPINDER SINGH KHINDA		HARJAPTRANS@GMAIL.COM
5/9/2022	4/18/2022	0		1	1	1	RUPINDER SINGH KHINDA		HARJAPTRANS@GMAIL.COM

Crash Summary Chart ToCCrashes Summary - Chart (based on all available crash data)

No Data

Crashes Summary - Table	(ba	sed on all a	available cr	ash data)	ТоС					
	TOTAL	Last 6 months	7-12 months	13-18 months	19-24 months	25-30 months	30-36 months	37-41 months	42-48 months	Over 49 months
Total Reportable	0	0	0	0	0	0	0	0	0	0
Fatalities	0	0	0	0	0	0	0	0	0	0
Injuries	0	0	0	0	0	0	0	0	0	0
Tow Away	0	0	0	0	0	0	0	0	0	0
With Citations	0	0	0	0	0	0	0	0	0	0
Federal Recordable	0	0	0	0	0	0	0	0	0	0
Preventable	0	0	0	0	0	0	0	0	0	0
Crash per Pwr Unit	-	0.0%	0.0%	0.0%	0.0%	0.0%	0.0%	0.0%	0.0%	-

Inspection Summary ToC

The following inspection information is based on results for 24 months prior to: 03/17/2025. Please note that the total inspections number is not necessarily the total of the vehicle, driver and hazmat inspections, as one inspection may have included any combination of the below inspections.											
Overall	Vehicle	Driver	Hazmat								
(Please note that the total inspections number is not necessarily the total of the vehicle, driverand hazmat inspections, as one inspection may have included any combination of the below inspections) Total Inspections: 10 Total Out of Service: 1 Out of Service: 10% National Average: 21.23% Difference: -11.23%	Total Inspections: 5 Total Out of Service: 1 Out of Service: 20.00% National Average: 25.43% Difference: -5.43%	Total Inspections: 10 Total Out of Service: 0 Out of Service: 0.00% National Average: 6.7% Difference: -6.7%	Total Inspections: 0 Total Out of Service: 0 Out of Service: 0.00% National Average: 2.98% Difference: -2.98%								



KPI: Inspection Viol OOS Rates by Cargo Group ToC										
OVERALL VEHICLE DRIVER HAZMAT										
Cargo Group	Average	Compared to Average								
General Freight 28.57% Better 25.02% Better 12.41% Better 0.20% Better								Better		
HAR JAP TRANS INC	10	.0%	20.0%		0	%	0%			

FHWA Regist	FHWA Registration Information: The following data on this Motor Carrier is from the Federal Hwy Administration (as of 4/26/2024)										
Docket Number	DOT Number	Company Name	DBA Name	Address	City	State	Country	ZIP Code			
MC1413442	3865401	HAR JAP TRANS		2327 FLATBOAT ST	STOCKTON	CA	US	95206			
Phone Number	Fax Number	Mail Address	Mail City	Mail State	Mail Contry	Mail ZIP Code	Mail Phone Number	Mail Fax Number			
(209)-676-0076											
Date of Last Change	Freight	Passenger	Household Goods	Active Authority	Pending Authority	Revocation Pending Authority					
4/26/2024	Υ	N	Ν	/ Common /	/	1					

Insurance Required (as of 04/30/2024) ToC											
Docket Number	Insurance Type	Insurance Required	Insurance on File								
MC1413442	BIPD	\$750k	\$1000k								
MC1413442	Cargo	No	No								
MC1413442	Bond	No	No								

Active / Pending Insurance		nsurance	(as of 04/30/2024)							
Docket Number	Form	Туре	Insurance Carrier	Policy/Suret y	Coverage From	Coverage To	Required	On File	Effective Date	Cancel Date
MC1413442	91X	BIPD/Prim ary	GREAT WEST CASUALTY CO.	GRT21205A	\$0k	\$1000k	\$750k	\$1000k	04/26/2024	-

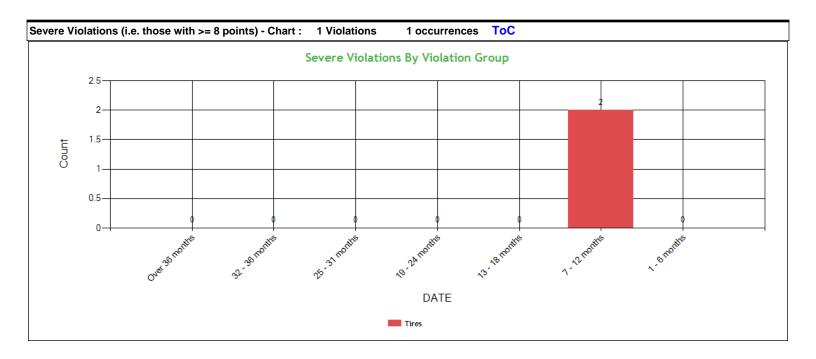
Insurance Hi	Insurance History (as of 04/30/2024)												
Docket Number	Form	Туре	Insurance Carrier	Policy/Surety	Coverage From	Coverage To	Effective Date From	Effective Date To					
MC1413442	91X	BIPD/Primar y	PROGRESSIVE SOUTHEASTERN INSURANCE COMPANY	CA969127739	\$0k	\$750k	04/26/2023	04/26/2024 Replaced					
MC1413442	91X	BIPD/Primar y	EVERSPAN INDEMNITY INSURANCE COMPANY	CW1EII- 665437-01	\$0k	\$1000k	05/03/2022	04/26/2023 Replaced					
MC1413442	91X	BIPD/Primar y	EVERSPAN INDEMNITY INSURANCE COMPANY	CW1EII- 665437-01	\$0k	\$1000k	05/03/2022	10/27/2022 Cancelled					
MC1413442	91X	BIPD/Primar y	EVERSPAN INDEMNITY INSURANCE COMPANY	CW1EII- 665437-01	\$0k	\$1000k	05/03/2022	05/03/2022 Replaced					



Carrier Software 1-800-646-5152 info@CarrierSoftware.com

FHWA Authoritie	FHWA Authorities (as of 04/30/2024) ToC												
Docket#	L&I Name	Active Authority	Inactive Authority	Pending Authority	Revocation Pending Authority	Freight	Passenger	Household Goods					
MC1413442	HAR JAP TRANS INC	Common /				Yes	No	No					

Authority History (as of 04/30/2024)											
Docket Number	Sub	Auth Type	Original Action	Disposition							
MC1413442		COMMON	INVOLUNTARY REVOCATION 9/30/2022 12:00:00 AM	DISCONTINUED REVOCATION 10/3/2022 12:00:00 AM							
MC1413442		COMMON	GRANTED 5/9/2022 12:00:00 AM								



Severe Violation	ons (i.e. those with >= 8 points) - Table :	1 Violations	2 occu	irrences	ТоС							
Code	Description		Category	BASIC Weight	Total count	Last 6 month s	7-12 month s	13-18 month s	19-24 month s	25-31 month s	32-36 month s	Over 36 month s
393.75A3	Tire -flat and/or audible air leak		Tires	8	2	0	2	0	0	0	0	0

ATA



Inspection Date	Inspection State	BASIC	Violation Description	005	VIN	Severity Points
06/12/2024	OR	Hours-Of- Service	395.20BELDNV - HOS (ELD) - THE ELD DISPLAY SCREEN IS NOT VIEWABLE BY AN AUTHORIZED OFFICIAL WITHOUT ENTERING THE CMV.	No	1FUJGLDR8CSBJ8621	5
05/21/2024	ID	Unsafe Driving	392.60A - Unauthorized passenger on board CMV	No	3AKJGLDR4HSHM5810	1
05/21/2024	ID	Vehicle Maintenance	93.9TS - Inoperative turn signal No 3AKJGLDR4HSHM5810		6	
05/08/2024	CA	Unsafe Driving	92.2 - Operating a commercial motor vehicle not in cordance with the laws, ordinances, and equilations of the jurisdiction in which it is being perated - Unsafe Driving		0	
05/08/2024	CA	Hours-Of- Service	395.3A3PROP - Driving beyond 11 hour driving limit in a 14 hour period. (Property Carrying Vehicle)	No	1FUJGLDR8CSBJ8621	7
05/08/2024	CA	Hours-Of- Service	395.26B - Motor carrier failed to ensure that the ELD automatically recorded the required data elements.	No	1FUJGLDR8CSBJ8621	1
05/08/2024	CA	Hours-Of- Service	395.30B1 - Driver failed to certify the accuracy of the information gathered by the ELD	No	1FUJGLDR8CSBJ8621	1
03/17/2024	CA	Vehicle Maintenance	396.5A - Failing to ensure that vehicle is properly lubricated	No	1JJV532W04L863127	3
03/17/2024	CA	Vehicle Maintenance	393.47E - Clamp/Roto-Chamber type brake(s) out of adjustment	No	1JJV532W04L863127	4
03/17/2024	CA	Vehicle Maintenance	393.53B - Automatic brake adjuster CMV manufactured on or after 10/20/1994 - air brake	No	1JJV532W04L863127	4
03/17/2024	CA	Vehicle Maintenance	393.75A3 - Tire -flat and/or audible air leak	Yes	3AKJGLD52FSGD8471	8
03/17/2024	CA	Vehicle Maintenance	393.205C - Wheel fasteners loose and/or missing	No	3AKJGLD52FSGD8471	2
01/02/2024	WA	-	392.2SLLEWA1 - State/Local Laws - Excessive Weight - 1-2500 Lbs Over On An Axle/Axle Groups.	No	3AKJGLDR4HSHM5810	0
09/16/2023	CA	Vehicle Maintenance	396.3A1BL - Brake system pressure loss	No	1FUJGLDR8CSBJ8621	4
12/09/2022	CA	-	392.2AU - State Operating Authority Violation	No	3AKJGLDR4HSHM5810	0
09/07/2022	NM	Vehicle Maintenance	396.3A1B - Brakes (general)	No	1FUJGLDR8CSBJ8621	4

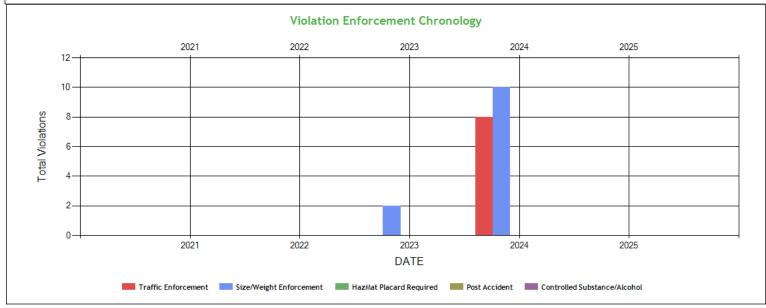
No filters were applied when generating this report, see the live report for more options.



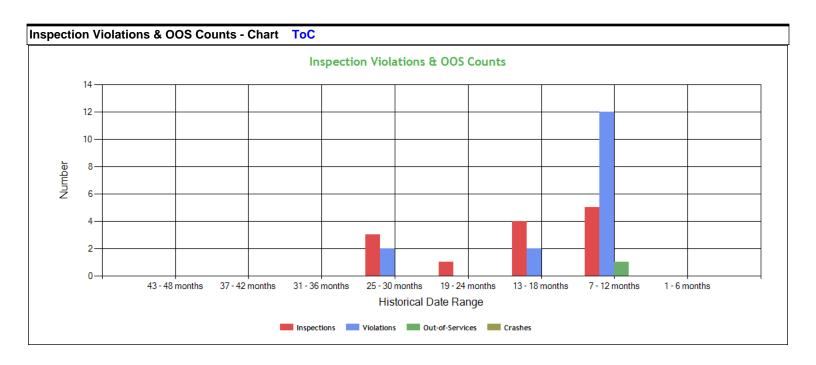
BASIC	Violation Group	Code	Description	# of Violations	# of OOS Violations	Severity Points
Vehicle Maintenance	Tires	393.75A3	Tire -flat and/or audible air leak	1	1	8
Hours-Of-Service (HOS) Compliance	Hours	395.3A3PROP	Driving beyond 11 hour driving limit in a 14 hour period. (Property Carrying Vehicle)	1	0	7
Vehicle Maintenance	Lighting	393.9TS	Inoperative turn signal	1	0	6
Hours-Of-Service (HOS) Compliance	Incomplete/Wrong Log	395.20BELDNV	HOS (ELD) - THE ELD DISPLAY SCREEN IS NOT VIEWABLE BY AN AUTHORIZED OFFICIAL WITHOUT ENTERING THE CMV.	1	0	5
Vehicle Maintenance	Brakes, All Others	393.53B	Automatic brake adjuster CMV manufactured on or after 10/20/1994 - air brake	1	0	4
Vehicle Maintenance	Brakes Out of Adjustment	393.47E	Clamp/Roto-Chamber type brake(s) out of adjustment	1	0	4
Vehicle Maintenance	Brakes, All Others	396.3A1BL	Brake system pressure loss	1	0	4
Vehicle Maintenance	Other Vehicle Defect	396.5A	Failing to ensure that vehicle is properly lubricated	1	0	3
Vehicle Maintenance	Wheels, Studs, Clamps, Etc.	393.205C	Wheel fasteners loose and/or missing	1	0	2
Hours-Of-Service (HOS) Compliance	Other Log/Form & Manner	395.26B	Motor carrier failed to ensure that the ELD automatically recorded the required data elements.	1	0	1
Unsafe Driving	Other Driver Violations	392.60A	Unauthorized passenger on board CMV	1	0	1
Hours-Of-Service (HOS) Compliance	Other Log/Form & Manner	395.30B1	Driver failed to certify the accuracy of the information gathered by the ELD	1	0	1
	Not used in SMS Calculation	392.2SLLEWA1	State/Local Laws - Excessive Weight - 1- 2500 Lbs Over On An Axle/Axle Groups.	1	0	0
Unsafe Driving	Not used in SMS Calculation	392.2	Operating a commercial motor vehicle not in accordance with the laws, ordinances, and regulations of the jurisdiction in which it is being operated - Unsafe Driving	1	0	0

No filters were applied when generating this report, see the live report for more options.

Violation Enforcement Chronology - Chart ToC



Violation Enforcement Chronology - Table	ТоС				
	2021	2022	2023	2024	2025
Traffic Enforcement	0	0	0	8	0
Size/Weight Enforcement	0	0	2	10	0
HazMat Placard Required	0	0	0	0	0
Post Accident	0	0	0	0	0
Controlled Substance/Alcohol	0	0	0	0	0





Inspection Violations & OOS Counts - Table ToC

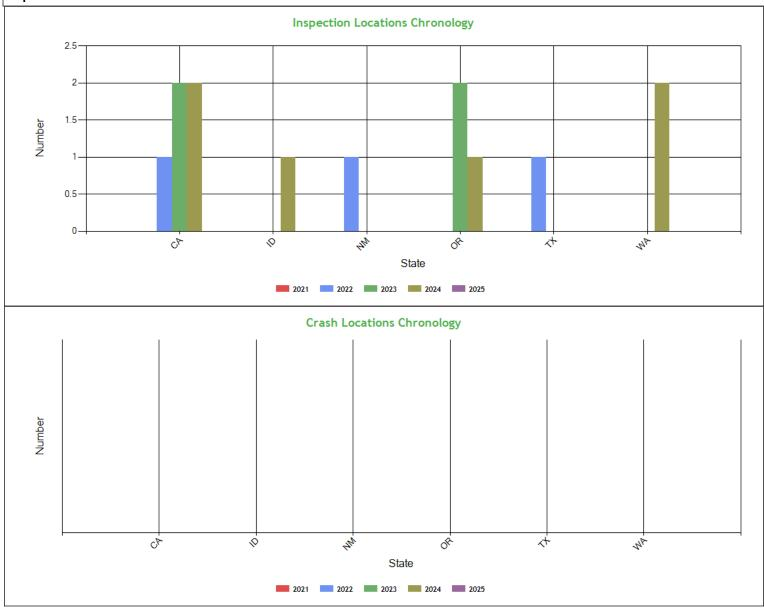
Date Range	Inspections	Violations	Out-of-Services	Crashes
TOTAL	13	16	1	0
1 - 6 months	0	0	0	0
7 - 12 months	5	12	1	0
13 - 18 months	4	2	0	0
19 - 24 months	1	0	0	0
25 - 30 months	3	2	0	0
31 - 36 months	0	0	0	0
37 - 42 months	0	0	0	0
43 - 48 months	0	0	0	0

Radius of Ope	Radius of Operation (based on Inspections and Crashes during the past 3 years) ToC												
	Total	Drive between 0 and 50 miles radius	Drive between 51 and 200 miles radius	Drive between 201 and 300 miles radius	Drive between 301 and 400 miles radius	Drive between 401 and 500 miles radius	Drive between 501 and 600 miles radius	Drive beyond 600 miles radius					
Power Units (i.e. unique VINs)	3	0	1	0	0	0	0	2					
Percent	100%	0%	33.33%	0%	0%	0%	0%	66.67%					



Carrier Software 1-800-646-5152 info@CarrierSoftware.com

Inspection & Crash Locations - Chart ToC



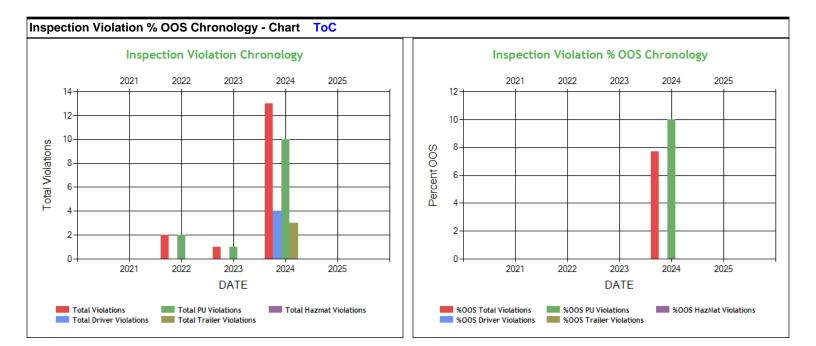
Inspec	ction 8	Crash	Loca	tions -	Table	ТоС														
	Inspections				Violations			Out-of-Services					Crashes							
State	2021	2022	2023	2024	2025	2021	2022	2023	2024	2025	2021	2022	2023	2024	2025	2021	2022	2023	2024	2025
TOTA L	0	3	4	6	0	0	2	1	13	0	0	0	0	1	0	0	0	0	0	0
CA	0	1	2	2	0	0	1	1	9	0	0	0	0	1	0	0	0	0	0	0
ID	0	0	0	1	0	0	0	0	2	0	0	0	0	0	0	0	0	0	0	0
NM	0	1	0	0	0	0	1	0	0	0	0	0	0	0	0	0	0	0	0	0
OR	0	0	2	1	0	0	0	0	1	0	0	0	0	0	0	0	0	0	0	0
ΤХ	0	1	0	0	0	0	0	0	0	0	0	0	0	0	0	0	0	0	0	0
WA	0	0	0	2	0	0	0	0	1	0	0	0	0	0	0	0	0	0	0	0



Carrier Software 1-800-646-5152 info@CarrierSoftware.com

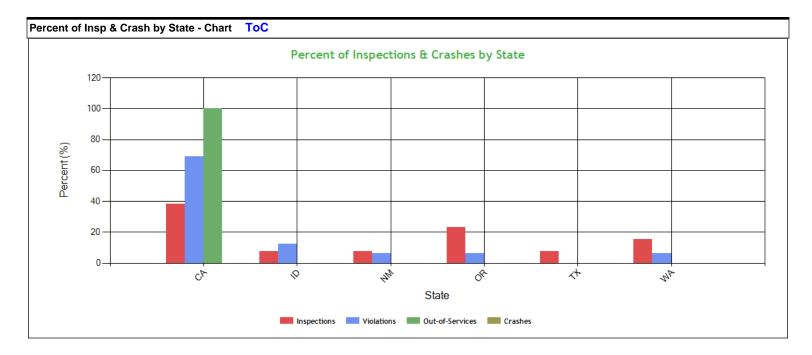
Hot Spo	ot Summary T	°oC													
Year	Month	Level 5	Level 5 %	Level 4	Level 4 %	Level 3	Level 3 %	Level 2	Level 2 %	Level 1	Level 1 %	Level 0	Level 0 %	Levels 1 - 5	Levels 1 - 5 %
2024	June (Partial)	0	0.00%	0	0.00%	0	0.00%	0	0.00%	0	0.00%	1	20.00%	0	0.00%
2024	May	0	0.00%	0	0.00%	1	20.00%	0	0.00%	0	0.00%	1	20.00%	1	20.00%
2024	April	0	0.00%	0	0.00%	0	0.00%	0	0.00%	0	0.00%	1	20.00%	0	0.00%
2024	March	0	0.00%	0	0.00%	0	0.00%	1	20.00%	0	0.00%	0	0.00%	1	20.00%
	Totals	0	0.00%	0	0.00%	1	20.00%	1	20.00%	0	0.00%	3	60.00%	2	40.00%
Hot Spo	ot Analysis														
	State			Cou	unty			Level			Count			Percentage	e
	CA			Sacramento			3 1		1		20.00%				
	CA			Teh	ama			2			1		20.00%		
lonort ao	porated using the las	+ 12 full mor		action data											

Report generated using the last 12 full months of inspection data



Inspection Violation % OOS Chronology - T	able ToC				
	2021	2022	2023	2024	2025
Total Violations	0	2	1	13	0
Total Out Of Services	0	0	0	1	0
%OOS Total Violations	0	0	0	7.69	0
Total Driver Violations	0	0	0	4	0
Total Driver Out Of Services	0	0	0	0	0
%OOS Driver Violations	0	0	0	0	0
Total PU Violations	0	2	1	10	0
Total PU Out Of Services	0	0	0	1	0
%OOS PU Violations	0	0	0	10.0	0
Total Trailer Violations	0	0	0	3	0
Total Trailer Out Of Services	0	0	0	0	0
%OOS Trailer Violations	0	0	0	0	0
Total Hazmat Violations	0	0	0	0	0
Total Hazmat Out Of Services	0	0	0	0	0
%OOS HazMat Violations	0	0	0	0	0





Percent of Ins	Percent of Insp & Crash by State - Table (based on Inspection data from the last 4 years) ToC										
0	Inspe	ctions	Viola	tions	Out-of-S	Services	Crashes				
State	Total	Percent	Total	Percent	Total	Percent	Total	Percent			
	13	100	16	100	1	100	0	100			
CA	5	38.5	11	68.8	1	100	0	0			
ID	1	7.7	2	12.5	0	0	0	0			
NM	1	7.7	1	6.3	0	0	0	0			
OR	3	23.1	1	6.3	0	0	0	0			
тх	1	7.7	0	0	0	0	0	0			
WA	2	15.4	1	6.3	0	0	0	0			

								Counts in	each State	9				
VIN	Insp	Viol Pts	C	A	c	R	N	/A	I	D	N	м	1	x
			Insp	Viol Pts	Insp	Viol Pts	Insp	Viol Pts	Insp	Viol Pts	Insp	Viol Pts	Insp	Viol Pts
TOTALS	47/ 139*	13/ 50**	5	34	3	5	2	0	1	7	1	4	1	0
1FUJGLDR8CSBJ8621	7	22	2	13	3	5	1	0	0	0	1	4	0	0
3AKJGLDR4HSHM5810	5	7	2	0	0	0	1	0	1	7	0	0	1	0
3UTVS2536P8768717	3	0	0	0	2	0	0	0	0	0	0	0	1	0
1JJV532D8ML285194	1	0	0	0	0	0	1	0	0	0	0	0	0	0
1JJV532W04L863127	1	11	1	11	0	0	0	0	0	0	0	0	0	0
3AKJGLD52FSGD8471	1	10	1	10	0	0	0	0	0	0	0	0	0	0
	4	0	1	0	0	0	0	0	0	0	0	0	0	0

Violations By Unit Type ToC



plation Unit: Driver	# of Violations: 4	Total Severity: 7	% of Total: 15.22%
Viol. Group: Incomplete/Wrong Log	# of Violations: 1	Total Severity: 5	% of Total: 10.87%
Violation	Number of Occurences	Viol. Severity	Total Severity
395.20BELDNV:HOS (ELD) - THE ELD DISPLAY SCREEN IS NOT VIEWABLE	1	5	5
Viol. Group: Other Driver Violations	# of Violations: 1	Total Severity: 1	% of Total: 2.17%
392.60A:Unauthorized passenger on board CMV	1	1	1
Viol. Group: Other Log/Form & Manner	# of Violations: 1	Total Severity: 1	% of Total: 2.17%
395.30B1:Driver failed to certify the accuracy of the infor	1	1	1
Viol. Group: Not used in SMS Calculation	# of Violations: 1	Total Severity: 0	% of Total: 0%
392.2SLLEWA1:State/Local Laws - Excessive Weight - 1-2500 Lbs O	1	0	0
olation Unit: Power Unit	# of Violations: 7	Total Severity: 28	% of Total: 60.87%
Viol. Group: Tires	# of Violations: 1	Total Severity: 8	% of Total: 17.39%
Violation	Number of Occurences	Viol. Severity	Total Severity
393.75A3:Tire -flat and/or audible air leak	1	8	8
Viol. Group: Hours	# of Violations: 1	Total Severity: 7	% of Total: 15.22%
395.3A3PROP:Driving beyond 11 hour driving limit in a 14 hour	1	7	7
Viol. Group: Lighting	# of Violations: 1	Total Severity: 6	% of Total: 13.04%
393.9TS:Inoperative turn signal	1	6	6
Viol. Group: Brakes All Others	# of Violations: 1	Total Severity: 4	% of Total: 8.7%
396.3A1BL:Brake system pressure loss	1	4	4
Viol. Group: Wheels Studs Clamps Etc.	# of Violations: 1	Total Severity: 2	% of Total: 4.35%
393.205C:Wheel fasteners loose and/or missing	1	2	2
Viol. Group: Other Log/Form & Manner	# of Violations: 1	Total Severity: 1	% of Total: 2.17%
395.26B:Motor carrier failed to ensure that the ELD automa	1	1	1
Viol. Group: Not used in SMS Calculation	# of Violations: 1	Total Severity: 0	% of Total: 0%
392.2:Operating a commercial motor vehicle not in accord	1	0	0
olation Unit: Trailer	# of Violations: 3	Total Severity: 11	% of Total: 23.91%
Viol. Group: Brakes All Others	# of Violations: 1	Total Severity: 4	% of Total: 8.7%
Violation	Number of Occurences	Viol. Severity	Total Severity
393.53B:Automatic brake adjuster CMV manufactured on or af	1	4	4
Viol. Group: Brakes Out of Adjustment	# of Violations: 1	Total Severity: 4	% of Total: 8.7%
393.47E:Clamp/Roto-Chamber type brake(s) out of adjustment	1	4	4
Viol. Group: Other Vehicle Defect	# of Violations: 1	Total Severity: 3	% of Total: 6.52%
396.5A:Failing to ensure that vehicle is properly lubrica	1	3	3

Equipment Owner	rship ToC Equipment	Ownership (based on MCS-150) dated 4/16/2024)		
	Trucks	Tractors	Trailers	Motor Coaches	Vans
Owned	0	2	0	0	0
Term Leased	0	0	2	0	0
Trip Leased	0	0	0	0	0
Total No.	0	2	2	0	0

Equipment De	etails Power I	Units ToC							
VIN	Latest Insp Date	Year	Make	Model	Body Class	Body Type	Axles	Len	Fuel Type
1FUJGLDR8CS BJ8621	06/12/2024	2012	FREIGHTLINER	Cascadia	Truck-Tractor	-	-	-	Diesel
3AKJGLDR4HS HM5810	05/21/2024	2017	FREIGHTLINER	Cascadia	Truck-Tractor	-	-	-	Diesel
3AKJGLD52FS GD8471	03/17/2024	2015	FREIGHTLINER	Cascadia	Truck-Tractor	-	-	-	Diesel
Equipment De	etails Trailers	3							
VIN	Latest Insp Date	Year	Make	Model	Body Class	Body Type	Axles	Len	Fuel Type
1JJV532D8NL26 4783	06/12/2024	2022	WABASH NATIONAL	FRP Drop Frame	Trailer	Van Trailer	2	53	-
3UTVS2536P87 68717	05/21/2024	2023	-	Utility Trailer Manufacturer	Trailer	Box or Van Enclosed Trailer	2	53	Not Applicable
1JJV532D8ML2 85194	04/05/2024	2021	WABASH NATIONAL	Dry Van Duraplate	Trailer	Van Trailer	2	53	-
@ 2025 Camian	C - G		1 200 646 6	· · ·				•	Daga



Carrier Software 1-800-646-5152

info@CarrierSoftware.com

1JJV532W04L8 63127	03/17/2024	2004	WABASH NATIONAL	Wabash National Corporation	Trailer	Van Trailer	2	53	-
-----------------------	------------	------	--------------------	-----------------------------------	---------	-------------	---	----	---

ehicle Age ToC				
Year	# Power Units	PU Percentage	# Trailers	Trailres Percentage
2023	0	0.00%	1	25.00%
2022	0	0.00%	1	25.00%
2021	0	0.00%	1	25.00%
2017	1	33.33%	0	0.00%
2015	1	33.33%	0	0.00%
2012	1	33.33%	0	0.00%
2004	0	0.00%	1	25.00%

Based on 24 months of inspection data, see the live report for more options

States of Power Unit Registrations ToC						
State	CA	ID	NM	OR	тх	WA
Number of Power Units	3	1	1	1	1	2

Equipment Acquisitions - Table ToC											
	Power Units inspected for 1st time in past 12 months	Power Units inspected for 1st time in past 24 months	Power Units inspected during entire date range		Trailers inspected for 1st time in past 12 months	Trailers inspected for 1st time in past 24 months	Trailers inspected during entire date range				
Unique VINs	2	3	3		3	5	5				
Unique License Plates	2	3	3		3	5	5				
License Plate States	1	1	1		2	3	3				

Driver Details ToCDriver Details (based on MCS-150 dated 4/16/2024)									
	Within 100 mi	Beyond 100 mi	TOTAL						
# Drivers Interstate	0	2	2						
# Drivers Intrastate	# Drivers Intrastate 0		0						
TOTAL	0	2	/						
Avg. # Trip Lease Drivers/Mo: 0 # Drivers Grand Total: 2 # Drivers Commercially Licensed: 2									

Shared VIN Summary ToC

No Data

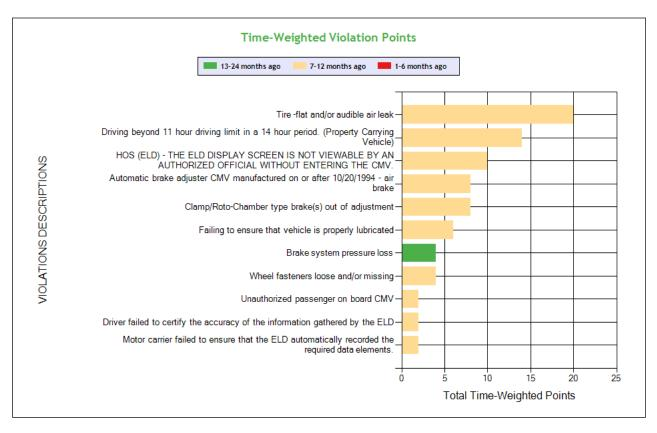
SHIPPERS DETAIL ToC based on Inspection results for the last 4 years

Shipper Name	Number of Inspections	Shipper Name	Number of Inspections
No Shipper listed	9	GUITTARD CHOCOLATE COMPANY	1
PROFICIUM	1	WESTERN SKY PRODUCE	1
WHOLE FOODS	1		

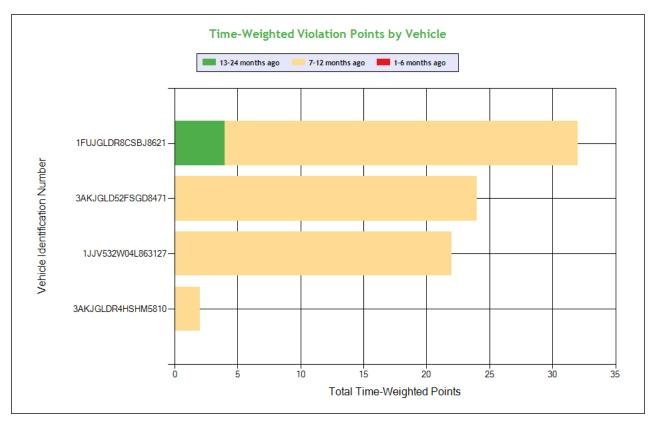


Carrier Underwriting Report Safety Summary ToC









See the Excel file for the complete analysis

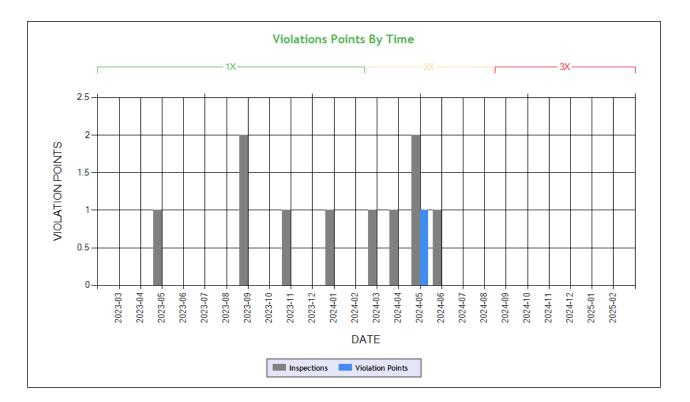
Violations is in (1-6/7-12/13-24mo)

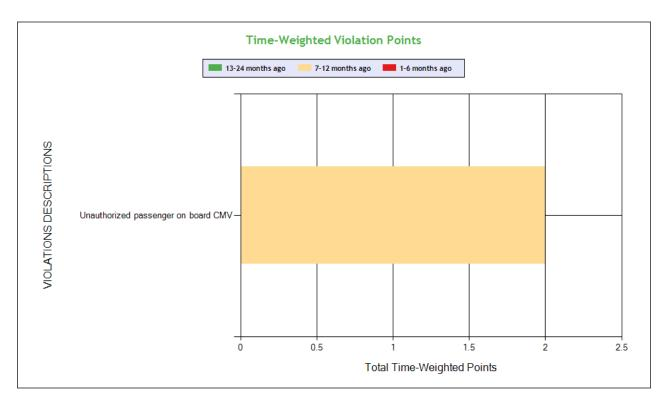
					Shaded = Ou	t Of Service	Violation					
Violation Group			Tires	Hours	Incomplete/Wr ong Log	Brakes Out of Adjustment		Other Vehicle Defect	Brakes, All Others	Wheels, Studs, Clamps, Etc.	Other Driver Violations	Other Log/Form & Manner
Violation Description	Total Time- weight ed Points by VIN	% of Total Time- weight ed Points by VIN	Tire -flat and/or audible air leak	Driving beyond 11 hour driving limit in a 14 hour period. (Property Carrying Vehicle)	HOS (ELD) - THE ELD DISPLAY SCREEN IS NOT VIEWABLE BY AN AUTHORIZED OFFICIAL WITHOUT ENTERING THE CMV.	Clamp/Roto- Chamber type brake(s) out of adjustment	Automatic brake adjuster CMV manufactured on or after 10/20/1994 - air brake	Failing to ensure that vehicle is properly lubricated	Brake system pressure loss	Wheel fasteners loose and/or missing	Unauthorized passenger on board CMV	Motor carrier failed to ensure that the ELD automatically recorded the required data elements.
Driver Resp			Yes	Yes	No	No	No	No	No	Yes	Yes	No
Total Time-weighted Points			20	14	10	8	8	6	4	4	2	2
% Total Time-Wt Pts			25.00	17.50	12.50	10.0	10.0	7.50	5.00	5.00	2.50	2.50
1FUJGLDR8CSBJ8621	32	40.0		14 (0/1/0)	10 (0/1/0)				4 (0/0/1)			2 (0/1/0)
3AKJGLD52FSGD8471	24	30.0	20 (0/1/0)							4 (0/1/0)		
1JJV532W04L863127	22	27.50				8 (0/1/0)	8 (0/1/0)	6 (0/1/0)				
3AKJGLDR4HSHM5810	2	2.50									2 (0/1/0)	



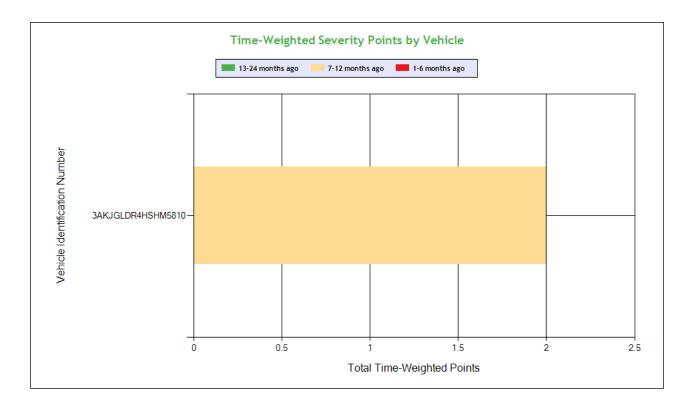
SAFETY ANALYSIS ToC

Unsafe Driving







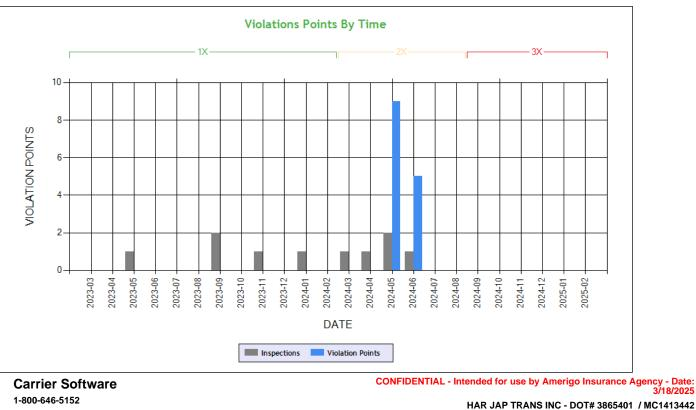


See the Excel file for the complete analysis

Violations is in (1-6/7-12/13-24mo)

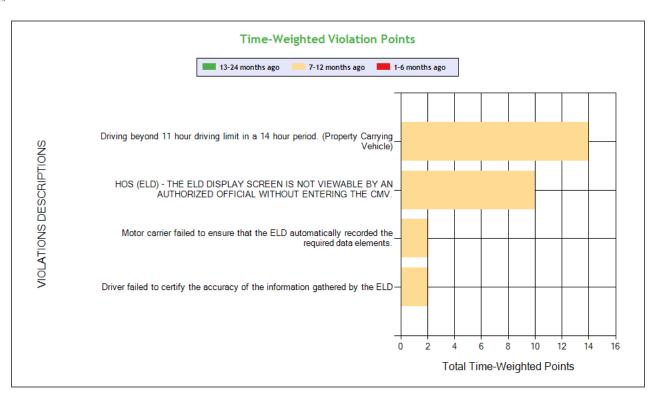
Shaded =	Out Of Service Violation		
Violation Group			Other Driver Violations
Violation Description	Total Time-weighted Points by VIN	% of Total Time- weighted Points by VIN	Unauthorized passenger on board CMV
Driver Resp			Yes
Total Time-weighted Points			2
% Total Time-Wt Pts			100
3AKJGLDR4HSHM5810	2	100	2 (0/1/0)

HOS Compliance



1-800-646-5152

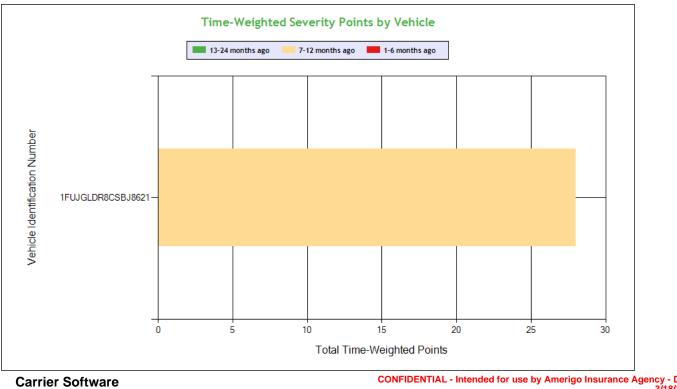
info@CarrierSoftware.com



See the Excel file for the complete analysis

Violations is in (1-6/7-12/13-24mo)

Shaded = Out Of Service Violation



1-800-646-5152

CONFIDENTIAL - Intended for use by Amerigo Insurance Agency - Date: 3/18/2025

info@CarrierSoftware.com

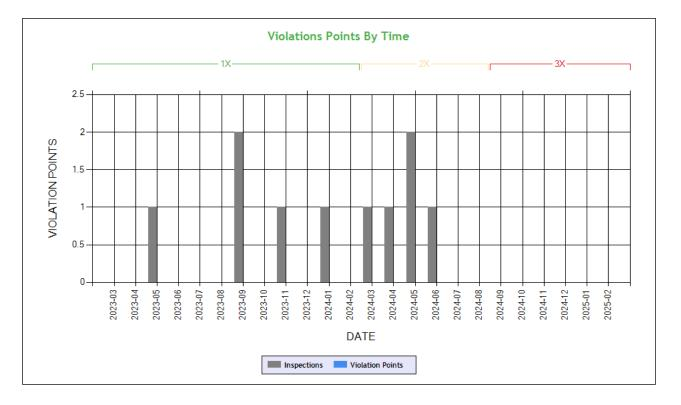
HAR JAP TRANS INC - DOT# 3865401 / MC1413442

		Hours	Incomplete/Wrong Log	Other Log/Form & Manner	Other Log/Form & Manner
Total Time- weighted Points by VIN	% of Total Time- weighted Points by VIN	Driving beyond 11 hour driving limit in a 14 hour period. (Property Carrying Vehicle)	HOS (ELD) - THE ELD DISPLAY SCREEN IS NOT VIEWABLE BY AN AUTHORIZED OFFICIAL WITHOUT ENTERING THE CMV.	Motor carrier failed to ensure that the ELD automatically recorded the required data elements.	Driver failed to certify the accuracy of the information gathered by the ELD
		Yes	No	No	Yes
		14	10	2	2
		50.0	35.71	7.14	7.14
28	100	14 (0/1/0)	10 (0/1/0)	2 (0/1/0)	2 (0/1/0)
	weighted Points by VIN	weighted Time- Weighted Points by VIN	Total Time- weighted Points by VIN % of Total Time- weighted Points by VIN Driving beyond 11 hour driving limit in a 14 hour period. (Property Carrying Vehicle) Vehicle Yes 14 14 50.0 9000000000000000000000000000000000000	Total Time- weighted Points by VIN % of Total Time- weighted Points by VIN Driving beyond 11 hour driving limit in a 14 hour period. (Property Carrying Vehicle) HOS (ELD) - THE ELD DISPLAY SCREEN IS NOT VIEWABLE BY AN AUTHORIZED OFFICIAL WITHORIZED OFFICIAL WITHORIZED OFFICIAL WITHORIZED OFFICIAL WITHORIZED OFFICIAL OFFICIAL 1 Yes No 14 10 50.0 35.71	Total Time- weighted Points by VIN % of Total Time- weighted Points by VIN Driving beyond 11 hour driving limit in a 14 hour period. (Property Carrying Vehicle) HOS (ELD) - THE ELD DISPLAY SCREEN IS. NO VIEWABLE BY AN AUTHORIZED OFFICIAL WITHOUT ETRING THE CMV. Motor carrier failed to ensure that the ELD automatically recorded the required data elements. 1 Yes No No 14 10 2 50.0 35.71 7.14



Carrier Software 1-800-646-5152 info@CarrierSoftware.com

Driver Fitness



Time-Weighted Violation Points - no data available to draw a chart Time-Weighted Severity Points by Vehicle - no data available to draw a chart

See the Excel file for the complete analysis

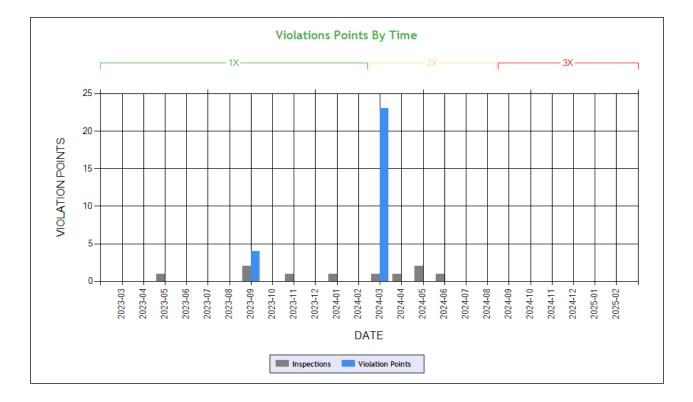
Violations is in (1-6/7-12/13-24mo)

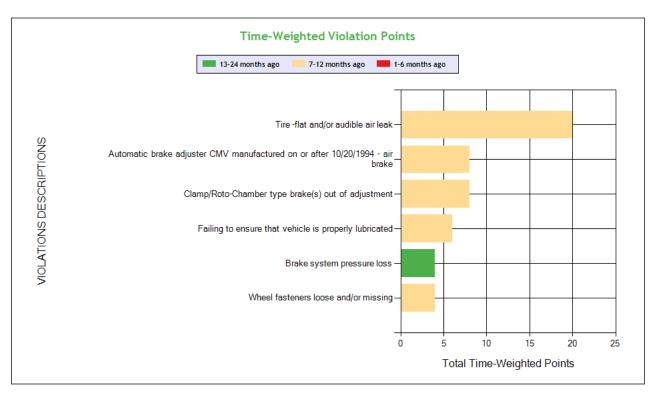
Shaded = Out Of Service Violation	<u>ı</u>	
Violation Group		
Violation Description	Total Time-weighted Points by VIN	% of Total Time-weighted Points by VIN
Driver Resp		
Total Time-weighted Points		
% Total Time-Wt Pts		

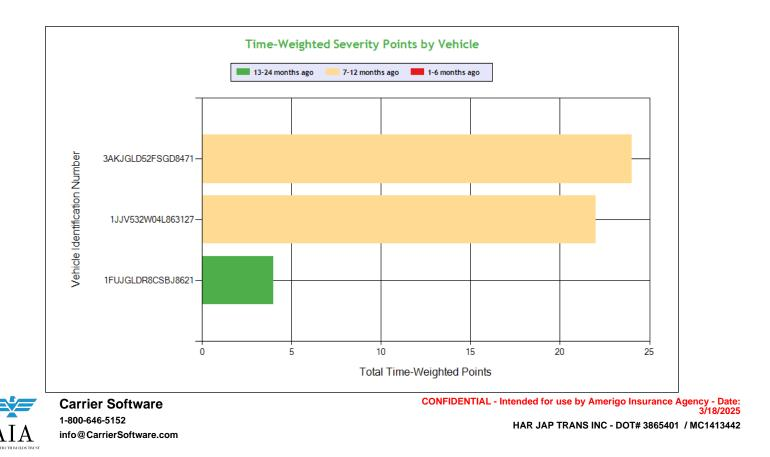


Carrier Software 1-800-646-5152 info@CarrierSoftware.com

Vehicle Maintenance







See the Excel file for the complete analysis

Violations is in (1-6/7-12/13-24mo)

	Shaded = Out Of Service Violation											
Violation Group			Tires	Brakes Out of Adjustment	Brakes, All Others	Other Vehicle Defect	Wheels, Studs, Clamps, Etc.	Brakes, All Others				
	Total Time- weighted Points by VIN	% of Total Time- weighted Points by VIN	Tire -flat and/or audible air leak	Clamp/Roto-Chamber type brake(s) out of adjustment	Automatic brake adjuster CMV manufactured on or after 10/20/1994 - air brake	Failing to ensure that vehicle is properly lubricated	Wheel fasteners loose and/or missing	Brake system pressure loss				
Driver Resp			Yes	No	No	No	Yes	No				
Total Time-weighted Points			20	8	8	б	4	4				
% Total Time-Wt Pts			40.0	16.00	16.00	12.00	8.00	8.00				
3AKJGLD52FSGD8471	24	48.00	20 (0/1/0)				4 (0/1/0)					
1JJV532W04L863127	22	44.00		8 (0/1/0)	8 (0/1/0)	6 (0/1/0)						
1FUJGLDR8CSBJ8621	4	8.00						4 (0/0/1)				

COLOR CODED CRASH TABLE ToC

No crashes have been reported by the DOT on this Motor Carrier INSPECTIONS WITH SHARED EQUIPMENT: No Data



LEGEND
Vehicle Information
Inspection for DOT # being analyzed
Inspection for Different DOT #
Crash Information for specific VIN

INSPECTION DETAILS for ALL Inspections

PDF shows the first 100 Power Unit & Trailer VINs with most recent inspections using data from the last 4 years

POWER UNIT Inspections Section

VIN: 1FUJGLD	R8CSBJ8621		Uni	it: Truck Tractor Year: 2012	Make: FREIG	HTLINER	
DOT No: 3865	401	Docket No: N	/IC1413442	Name: HAR JAP TRANS INC	Inters	state: Yes	
Date	Unit License	Unit Lic State	Violation Unit	Violation Description	Severity	005	Citation
06/12/2024	YP89310	CA	D	395.20BELDNV - HOS (ELD) - THE ELD DISPLAY SCREEN IS NOT VIEWABLE BY AN AUTHORIZED OFFICIAL WITHOUT ENTERING THE CMV.	5	No	
05/08/2024	YP89310	CA	1	392.2 - Operating a commercial motor vehicle not in accordance with the laws, ordinances, and regulations of the jurisdiction in which it is being operated - Unsafe Driving	0	No	
05/08/2024	YP89310	CA	1	395.26B - Motor carrier failed to ensure that the ELD automatically recorded the required data elements.	1	No	
05/08/2024	YP89310	CA	1	395.3A3PROP - Driving beyond 11 hour driving limit in a 14 hour period. (Property Carrying Vehicle)	7	No	
05/08/2024	YP89310	CA	D	395.30B1 - Driver failed to certify the accuracy of the information gathered by the ELD	1	No	
04/05/2024	YP89310	CA	-	-	-	-	-
11/07/2023	YP89310	CA	-	-	-	-	-
09/16/2023	YP89310	CA	1	396.3A1BL - Brake system pressure loss	4	No	DA39226
09/13/2023	YP89310	CA	-	-	-	-	-
09/07/2022	YP62700	CA	1	396.3A1B - Brakes (general)	4	No	
DOT No: 3113	715	Docket No: N	AC84074	Name: PIOUS TRANS INC	Inters	state: Yes	
Date	Unit License	Unit Lic State	Violation Unit	Violation Description	Severity	005	Citation
11/20/2019	2769785	IN	-	-	-	-	-
DOT No: 2460	078	Docket No: N	AC849887	Name: AGB EXPRESS CORP	Inters	state: Yes	
Date	Unit License	Unit Lic State	Violation Unit	Violation Description	Severity	00\$	Citation
12/06/2017	2609408	IN	1	392.2FT - State Or International Fuel Tax (Ifta) Violation	0	No	
DOT No: 2840	6	Docket No: N	AC124679	Name: C R ENGLAND INC	Inters	state: Yes	
Date	Unit License	Unit Lic State	Violation Unit	Violation Description	Severity	005	Citation
12/12/2012	2044566	IN	-	-	-	-	-
06/20/2012	2044566	IN	-	-	-	-	-
04/27/2012	2044566	IN	-	-	-	-	
04/02/2012	2044566	IN	-	-	-	-	-
01/28/2012	2044566	IN	-	-	-	-	-

VIN: 3AKJGLDR4HSHM5810	Unit: Truck Tractor	Year: 2017	Make: FREIGHTLINER
DOT No: 3865401	Docket No: MC1413442 Name: HAR	IAP TRANS INC	Interstate: Yes

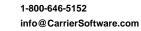
AIA

1-800-646-5152

info@CarrierSoftware.com

Date	Unit License	Unit Lic State	Violation Unit	Violation Description	Severity	OOS	Citation
05/21/2024	YP62826	CA	1	393.9TS - Inoperative turn signal	6	No	
05/21/2024	YP62826	CA	D	392.60A - Unauthorized passenger on board CMV	1	No	
01/02/2024	YP62826	CA	D	392.2SLLEWA1 - State/Local Laws - Excessive Weight - 1-2500 Lbs Over On An Axle/Axle Groups.	0	No	
05/02/2023	YP62826	CA	-	-	-	-	-
12/09/2022	YP62826	CA	1	392.2AU - State Operating Authority Violation	0	No	
11/18/2022	YP62826	CA	-	<u>-</u>	-	-	-
DOT No: 31137	715	Docket No: N	AC84074	Name: PIOUS TRANS INC	Inters	state: Yes	
Date	Unit License	Unit Lic State	Violation Unit	Violation Description	Severity	005	Citation
02/18/2022	3033524	IN	-	-	-	-	-
09/02/2021	3033524	IN	D	392.2SLLS4 - State/Local Laws - Speeding 15 or more miles per hour over the speed limit	10	No	WR735-2807
09/02/2021	3033524	IN	D	395.24D - Eld Cannot Transfer Eld Records Electronically	0	No	
09/02/2021	3033524	IN	D	395.8F01 - Drivers record of duty status not current	5	No	
01/07/2021	3033524	IN	-		-	-	-
10/21/2020	3033524	IN	-		-	-	-
DOT No: 28406	6	Docket No: N	AC124679	Name: C R ENGLAND INC	Inters	state: Yes	
Date	Unit License	Unit Lic State	Violation Unit	Violation Description	Severity	005	Citation
02/19/2019	2344830	IN	1	393.75B - Tire -front tread depth less than 4/32 of inch	8	No	
09/11/2018	2344830	IN	-	-	-	-	-
02/18/2017	2344830	IN	-	-	-	-	-
12/08/2016	2344830	IN	-	-	-	-	-

VIN: 3AKJGLI	D52FSGD8471		Uni	t: Truck Tractor Year: 2015	Make: FREIG	HTLINER	
DOT No: 2481	115	Docket No:	AC858627	Name: SPRINT CARRIERS INC	Inters	state: Yes	
Date	Unit License	Unit Lic State	Violation Unit	Violation Description	Severity	005	Citation
05/13/2024	ZP16842	CA	-	-	-	-	-
DOT No: 3865	401	Docket No:	AC1413442	Name: HAR JAP TRANS INC	Interstate: Yes		
Date	Unit License	Unit Lic State	Violation Unit	Violation Description	Severity	005	Citation
03/17/2024	ZP13680	CA	1	393.205C - Wheel fasteners loose and/or missing	2	No	
03/17/2024	ZP13680	CA	1	393.75A3 - Tire -flat and/or audible air leak	8	Yes	
DOT No: 3295	982	Docket No:	AC1044535	Name: SHA TRANSPORTATION LLC	Interstate: Yes		
Date	Unit License	Unit Lic State	Violation Unit	Violation Description	Severity	oos	Citation
03/04/2023	75334RP	WA	-	-	-	-	-
10/04/2021	75334RP	WA	1	396.3A1B - Brakes (general)	4	No	
DOT No: 2542	736	Docket No:	AC884856	Name: WASHINGTON FREIGHT SERVICE LLC	Inters	state: Yes	
Date	Unit License	Unit Lic State	Violation Unit	Violation Description	Severity	00S	Citation
05/24/2021	75334RP	WA	D	392.2SLLEWA1 - State/Local Laws - Excessive Weight - 1-2500 Lbs Over On An Axle/Axle Groups.	0	No	
04/22/2021	75334RP	WA	-	-	-	-	-
03/10/2021	75334RP	WA	1	393.9 - Inoperative required lamps	2	No	
DOT No: 2727	621	Docket No:	MC924161	Name: GURTEJ LINCOLN TRANS INC	Inters	state: Yes	



AIA

5

No

Date	Unit License	Unit Lic State	Violation Unit	Violation Description	Severity	005	Citation
12/18/2020	75334RP	WA	-	-	-	-	-
11/17/2020	75334RP	WA	-	-	-	-	-
06/10/2020	75334RP	WA	-	-	-	-	-
06/06/2020	75334RP	WA	1	393.11N - No retroreflective sheeting/reflex reflectors - Trailer manufactured on or after 12/1/1993	3	No	
06/06/2020	75334RP	WA	1	393.47A - Inadequate brakes for safe stopping	4	Yes	
06/06/2020	75334RP	WA	1	393.47E - Clamp/Roto-Chamber type brake(s) out of adjustment	4	No	
06/06/2020	75334RP	WA	1	393.53B - Automatic brake adjuster CMV manufactured on or after 10/20/1994 - air brake	4	No	
06/06/2020	75334RP	WA	1	396.3A1BOS - BRAKES OUT OF SERVICE: The number of defective brakes is equal to or greater than 20 percent of the service brakes on the vehicle or combination	0	Yes	
05/30/2020	75334RP	WA	-	-	-	-	-
DOT No: 3089	9645	Docket No: I	MC71228	Name: SAHIB LOGISTICS LLC	Inter	state: Yes	
Date	Unit License	Unit Lic State	Violation Unit	Violation Description	Severity	005	Citation
08/06/2019	75334RP	WA	D	395.3A3PROP - Driving beyond 11 hour driving limit in a 14 hour period. (Property Carrying Vehicle)	7	No	
08/06/2019	75334RP	WA	D	395.8AELD - ELD - No record of duty status (ELD Required)	5	Yes	
07/11/2019	75334RP	WA	-	-	-	-	-
06/25/2019	75334RP	WA	-	-	-	-	-
DOT No: 2878	3104	Docket No: I	MC965890	Name: AP TRUCK LINE LLC	Inter	state: Yes	
Date	Unit License	Unit Lic State	Violation Unit	Violation Description	Severity	005	Citation
05/29/2019	75334RP	WA	-	-	-	-	-
03/12/2019	75334RP	WA	1	393.95A - No/discharged/unsecured fire extinguisher	2	No	
DOT No: 5428	33	Docket No: I	MC136818	Name: SWIFT TRANSPORTATION CO OF ARIZONA	LLC Inters	state: Yes	
Date	Unit License	Unit Lic State	Violation Unit	Violation Description	Severity	005	Citation
09/08/2017	2308771	IN	-	-	-	-	-
09/01/2017	2308771	IN	-	-	-	-	-
07/28/2017	2308771	IN	-	-	-	-	-
05/26/2017	2308771	IN	-	-	-	-	-
09/18/2016	2308771	IN	-	-	-	-	-
01/19/2016	2308771	IN	1	396.3A1 - Inspection/repair and maintenance parts and accessories	2	No	
07/27/2015	2308771	IN	-	-	-	-	-
	-						-

TRAILER Inspections Section

392.2P - Improper passing

VIN: 1FUJGLDR8CSBJ8621	Unit:	Truck Tractor	Year: 2012	Make: FREIGHTLINER
DOT No: 3865401	Docket No: MC1413442	Name: HAR JAP TRANS INC		Interstate: Yes

06/12/2015

03/03/2015

2308771

2308771

IN

IN

-

D

-

1-800-646-5152



info@CarrierSoftware.com

Date	Unit License	Unit Lic State	Violation Unit	Violation Description	Severity	005	Citation
06/12/2024	YP89310	CA	D	395.20BELDNV - HOS (ELD) - THE ELD DISPLAY SCREEN IS NOT VIEWABLE BY AN AUTHORIZED OFFICIAL WITHOUT ENTERING THE CMV.	5	No	
05/08/2024	YP89310	CA	1	392.2 - Operating a commercial motor vehicle not in accordance with the laws, ordinances, and regulations of the jurisdiction in which it is being operated - Unsafe Driving	0	No	
05/08/2024	YP89310	CA	1	395.26B - Motor carrier failed to ensure that the ELD automatically recorded the required data elements.	1	No	
05/08/2024	YP89310	CA	1	395.3A3PROP - Driving beyond 11 hour driving limit in a 14 hour period. (Property Carrying Vehicle)	7	No	
05/08/2024	YP89310	CA	D	395.30B1 - Driver failed to certify the accuracy of the information gathered by the ELD	1	No	
04/05/2024	YP89310	CA	-	-	-	-	-
11/07/2023	YP89310	CA	-	-	-	-	-
09/16/2023	YP89310	CA	1	396.3A1BL - Brake system pressure loss	4	No	DA392261
09/13/2023	YP89310	CA	-	-	-	-	-
09/07/2022	YP62700	CA	1	396.3A1B - Brakes (general)	4	No	
DOT No: 3113	3715	Docket No:	MC84074	Name: PIOUS TRANS INC	Inters	state: Yes	
Date	Unit License	Unit Lic State	Violation Unit	Violation Description	Severity	005	Citation
11/20/2019	2769785	IN	-	-	-	-	-
DOT No: 2460	078	Docket No:	MC849887	Name: AGB EXPRESS CORP	Inters	state: Yes	
Date	Unit License	Unit Lic State	Violation Unit	Violation Description	Severity	005	Citation
12/06/2017	2609408	IN	1	392.2FT - State Or International Fuel Tax (Ifta) Violation	0	No	
DOT No: 2840)6	Docket No:	MC124679	Name: C R ENGLAND INC	Inters	state: Yes	
Date	Unit License	Unit Lic State	Violation Unit	Violation Description	Severity	005	Citation
12/12/2012	2044566	IN	-	-	-	-	-
06/20/2012	2044566	IN	-	-	-	-	-
04/27/2012	2044566	IN	-	-	-	-	-
04/02/2012	2044566	IN	-	-	-	-	-

VIN: 3AKJGLI	DR4HSHM5810		Uni	t: Truck Tractor Year: 2017	Make: FREIG	HTLINER	
DOT No: 3865	401	Docket No: MC1413442 Name: HAR JAP TRANS INC		Name: HAR JAP TRANS INC	Inters		
Date	Unit License	Unit Lic State	Violation Unit	Violation Description	Severity	005	Citation
05/21/2024	YP62826	CA	1	393.9TS - Inoperative turn signal	6	No	
05/21/2024	YP62826	CA	D	392.60A - Unauthorized passenger on board CMV	1	No	
01/02/2024	YP62826	CA	D	392.2SLLEWA1 - State/Local Laws - Excessive Weight - 1-2500 Lbs Over On An Axle/Axle Groups.	0	No	
05/02/2023	YP62826	CA	-	-	-	-	-
12/09/2022	YP62826	CA	1	392.2AU - State Operating Authority Violation	0	No	
11/18/2022	YP62826	CA	-	-	-	-	-
DOT No: 3113	715	Docket No: N	AC84074	Name: PIOUS TRANS INC	Interstate: Yes		
Date	Unit License	Unit Lic State	Violation Unit	Violation Description	Severity	005	Citation
02/18/2022	3033524	IN	-	-	-	-	-
09/02/2021	3033524	IN	D	392.2SLLS4 - State/Local Laws - Speeding 15 or more miles per hour over the speed limit	10	No	WR735-2807
09/02/2021	3033524	IN	D	395.24D - Eld Cannot Transfer Eld Records Electronically	0	No	
09/02/2021	3033524	IN	D	395.8F01 - Drivers record of duty status not current	5	No	
01/07/2021	3033524	IN	-	-	-	-	-
10/21/2020	3033524	IN	-	-	-	-	-
DOT No: 2840	6	Docket No: N	IC124679	Name: C R ENGLAND INC	Inters	state: Yes	
Date	Unit License	Unit Lic State	Violation Unit	Violation Description	Severity	005	Citation
02/19/2019	2344830	IN	1	393.75B - Tire -front tread depth less than 4/32 of inch	8	No	
09/11/2018	2344830	IN	-		-	-	-
02/18/2017	2344830	IN					

2344830

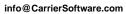
IN

12/08/2016



VIN: 3AKJGL	052FSGD8471		Uni	it: Truck Tractor Year: 2015	Make: FREIG	HTLINER	
DOT No: 2481	115	Docket No:	MC858627	Name: SPRINT CARRIERS INC	Inters	state: Yes	
Date	Unit License	Unit Lic State	Violation Unit	Violation Description	Severity	00S	Citation
05/13/2024	ZP16842	CA	-	-	-	-	-
DOT No: 3865	401	Docket No:	MC1413442	Name: HAR JAP TRANS INC	Inters	state: Yes	
Date	Unit License	Unit Lic State	Violation Unit	Violation Description	Severity	005	Citation
03/17/2024	ZP13680	CA	1	393.205C - Wheel fasteners loose and/or missing	2	No	
03/17/2024	ZP13680	CA	1	393.75A3 - Tire -flat and/or audible air leak	8	Yes	
DOT No: 3295	982	Docket No:	MC1044535	Name: SHA TRANSPORTATION LLC	Inters	state: Yes	
Date	Unit License	Unit Lic State	Violation Unit	Violation Description	Severity	005	Citation
03/04/2023	75334RP	WA	-	-	-	-	-
10/04/2021	75334RP	WA	1	396.3A1B - Brakes (general)	4	No	
DOT No: 2542	736	Docket No:	MC884856	Name: WASHINGTON FREIGHT SERVICE LLC	Inters	state: Yes	
Date	Unit License	Unit Lic State	Violation Unit	Violation Description	Severity	005	Citation
05/24/2021	75334RP	WA	D	392.2SLLEWA1 - State/Local Laws - Excessive Weight - 1-2500 Lbs Over On An Axle/Axle Groups.	0	No	
04/22/2021	75334RP	WA	-	-	-	-	-
03/10/2021	75334RP	WA	1	393.9 - Inoperative required lamps	2	No	
DOT No: 2727	621	Docket No:	MC924161	Name: GURTEJ LINCOLN TRANS INC	Inters	state: Yes	
Date	Unit License	Unit Lic State	Violation Unit	Violation Description	Severity	00S	Citation
12/18/2020	75334RP	WA	-	-	-	-	-
11/17/2020	75334RP	WA	-	-	-	-	-
06/10/2020	75334RP	WA	-	-	-	-	-
06/06/2020	75334RP	WA	1	393.11N - No retroreflective sheeting/reflex reflectors - Trailer manufactured on or after 12/1/1993	3	No	
06/06/2020	75334RP	WA	1	393.47A - Inadequate brakes for safe stopping	4	Yes	
06/06/2020	75334RP	WA	1	393.47E - Clamp/Roto-Chamber type brake(s) out of adjustment	4	No	
06/06/2020	75334RP	WA	1	393.53B - Automatic brake adjuster CMV manufactured on or after 10/20/1994 - air brake	4	No	
06/06/2020	75334RP	WA	1	396.3A1BOS - BRAKES OUT OF SERVICE: The number of defective brakes is equal to or greater than 20 percent of the service brakes on the vehicle or combination	0	Yes	
05/30/2020	75334RP	WA	-	-	-	-	-
DOT No: 3089	645	Docket No:	MC71228	Name: SAHIB LOGISTICS LLC	Inters	state: Yes	
Date	Unit License	Unit Lic State	Violation Unit	Violation Description	Severity	005	Citation
08/06/2019	75334RP	WA	D	395.3A3PROP - Driving beyond 11 hour driving limit in a 14 hour period. (Property Carrying Vehicle)	7	No	
08/06/2019	75334RP	WA	D	395.8AELD - ELD - No record of duty status (ELD Required)	5	Yes	
07/11/2019	75334RP	WA	-	-	-	-	-
06/25/2019	75334RP	WA	-	-	-	-	-
DOT No: 2878	104	Docket No:	MC965890	Name: AP TRUCK LINE LLC	Inters	state: Yes	
Date	Unit License	Unit Lic State	Violation Unit	Violation Description	Severity	005	Citation
05/29/2019	75334RP	WA	-	-	-	-	-
03/12/2019	75334RP	WA	1	393.95A - No/discharged/unsecured fire extinguisher	2	No	
DOT No: 5428	3	Docket No:	MC136818	Name: SWIFT TRANSPORTATION CO OF ARIZONA	LLC Inters	state: Yes	

Carrier Software 1-800-646-5152 AIA



Date	Unit License	Unit Lic State	Violation Unit	Violation Description	Severity	005	Citation
09/08/2017	2308771	IN	-	-	-	-	-
09/01/2017	2308771	IN	-	-	-	-	-
07/28/2017	2308771	IN	-	-	-	-	-
05/26/2017	2308771	IN	-	-	-	-	-
09/18/2016	2308771	IN	-	<u>-</u>	-	-	-
01/19/2016	2308771	IN	1	396.3A1 - Inspection/repair and maintenance parts and accessories	2	No	
07/27/2015	2308771	IN	-	-	-	-	-
06/12/2015	2308771	IN	-	-	-	-	-
03/03/2015	2308771	IN	D	392.2P - Improper passing	5	No	

Inspection Summary By Month (based on inspections from the last 4 years) ToC										
Year-Month	Number of Inspections	Number of Power Units	Total Violations	Total OOS Inspections	Total Severity Points	Number of Crashes				
2024-06	1	1	1	0	5	0				
2024-05	2	2	6	0	16	0				
2024-04	1	1	0	0	0	0				
2024-03	1	1	5	1	21	0				
2024-01	1	1	1	0	0	0				
2023-11	1	1	0	0	0	0				
2023-09	2	2	1	0	4	0				
2023-05	1	1	0	0	0	0				
2022-12	1	1	1	0	0	0				
2022-11	1	1	0	0	0	0				
2022-09	1	1	2	1	4	0				
Note: The most recent r	month's counts may not include a	Ill the inspections for that mo	nth.	•		•				

VIN Inspection	Violation Deta	ils <mark>ToC</mark>							
# of VINs:7 # of In:	sp: 14 Severity We	ight: 99 Avg. Weigh	t/VIN: 7.1 (based or	n inspections in the	last 4 years, showin	ig top 50 VINs inspe	cted most recently)		
VIN 1FUJGLD	R8CSBJ8621	# of Inspe	ections: 4	Total Se	verity: 22	Percentage of	Total: 22.22%	Avg. Weight Pe	Inspection: 5.5
Inspection Date	Inspection ID	Inspection State	Location Description	Total Severity	# of Violations	Shipper Name	Inspection Level	Post Accident	Out of Service
06/12/2024	81852275	OR	ASHLAND OR	5	1	PROFICIUM	3	No	No
BAS	SIC	Unit	Туре	Sev	erity	Desci	ription	Out of	Service
Hours-Of-Seriv	ce Compliance	Truck	Tractor		5	395.20BELDNV:HO DISPLAY SCREEN	OS (ELD) - THE ELD IS NOT VIEWABLE	N	0
Inspection Date	Inspection ID	Inspection State	Location Description	Total Severity	# of Violations	Shipper Name	Inspection Level	Post Accident	Out of Service
05/08/2024	81573350	CA	W/B ANTELOPE SCALE	9	4		3	No	No
BAS	SIC	Unit	Туре	Sev	erity	Desci	ription	Out of Service	
Hours-Of-Serivce Compliance		Truck	Tractor		7	395.3A3PROP:Driving beyond 11 hour driving limit in a 14 hour		No	
Hours-Of-Serivce Compliance		Truck Tractor		1		395.26B:Motor carrier failed to ensure that the ELD automa		No	
Hours-Of-Serivce Compliance		Truck Tractor		1		395.30B1:Driver failed to certify the accuracy of the infor		No	
Unsafe	Driving	Truck Tractor		0		392.2:Operating a commercial motor vehicle not in accord		No	
Inspection Date	Inspection ID	Inspection State	Location Description	Total Severity	# of Violations	Shipper Name	Inspection Level	Post Accident	Out of Service
09/16/2023	79735464	CA	W/B LIVERMORE PLATFORM SCALE	4	1		2	No	No
BAS	SIC	Unit	Туре	Severity		Description		Out of Service	
Vehicle Ma	intenance	Truck	Tractor	4		396.3A1BL:Brake system pressure loss		No	
Inspection Date	Inspection ID	Inspection State	Location Description	Total Severity	# of Violations	Shipper Name	Inspection Level	Post Accident	Out of Service
09/07/2022	76554807	NM	OROGRANDE PORT OF ENTRY	4	1	NA	1	No	Yes
BAS	SIC	Unit	Туре	Severity		Description		Out of Service	
Vehicle Ma	intenance	Truck	Tractor		4	396.3A1B:Bra	akes (general)	N	0
VIN 1JJV532	D8NL264783	# of Inspe	ections: 2	Total Se	verity: 14	Percentage of	Total: 14.14%	Avg. Weight Pe	Inspection: 7.0



1-800-646-5152 info@CarrierSoftware.com

Inspection Date	Inspection ID	Inspection State	Location Description	Total Severity	# of Violations	Shipper Name	Inspection Level	Post Accident	Out of Service
06/12/2024	81852275	OR	ASHLAND OR	5	1	PROFICIUM	3	No	No
BAS		Unit			erity		ription	Out of s	
Hours-Of-Serivo	ce Compliance	Semi 1	Trailer		5	395.20BELDNV:HC DISPLAY SCREEN	S (ELD) - THE ELD IS NOT VIEWABLE	N	D
Inspection Date	Inspection ID	Inspection State	Location Description	Total Severity	# of Violations	Shipper Name	Inspection Level	Post Accident	Out of Service
05/08/2024	81573350	CA	W/B ANTELOPE SCALE	9	3		3	No	No
BAS	SIC	Unit	Гуре	Sev	erity	Descr	ription	Out of s	Service
Hours-Of-Serive	ce Compliance	Semi 1	Frailer		7	395.3A3PROP:Driv driving limit	ing beyond 11 hour in a 14 hour	N	D
Hours-Of-Serivo	ce Compliance	Semi 1	railer		1	395.26B:Motor car that the E	rier failed to ensure LD automa	N	D
Hours-Of-Serive	ce Compliance	Semi 1	Frailer		1		ailed to certify the of the infor	N	D
VIN 3AKJGLDI	R4HSHM5810	# of Inspe	ctions: 3	Total Se	everity: 7	Percentage o	f Total: 7.07%	Avg. Weight Per	Inspection: 2.3
Inspection Date	Inspection ID	Inspection State	Location Description	Total Severity	# of Violations	Shipper Name	Inspection Level	Post Accident	Out of Service
05/21/2024	81758727	ID	I86MP60	7	2		3	No	No
BAS	SIC	Unit	Гуре	Sev	erity	Descr	ription	Out of \$	Service
Vehicle Ma	intenance	Truck 1	ractor		6	393.9TS:Inoperation	ative turn signal	N	0
Unsafe I	Driving	Truck 1	ractor		1	392.60A:Unauthor board	ized passenger on I CMV	N	D
Inspection Date	Inspection ID	Inspection State	Location Description	Total Severity	# of Violations	Shipper Name	Inspection Level	Post Accident	Out of Service
01/02/2024	80510422	WA	BOW WA	0	1		3	No	No
BAS	SIC	Unit	Гуре	Sev	erity	Descr	ription	Out of S	Service
		Truck 1	ractor		0		State/Local Laws - ht - 1-2500 Lbs O	N	D
Inspection Date	Inspection ID	Inspection State	Location Description	Total Severity	# of Violations	Shipper Name	Inspection Level	Post Accident	Out of Service
12/09/2022	77356521	CA	CORDELIA IF	0	1		2	No	No
BAS	SIC	Unit Type		Severity		Description		Out of Service	
			Truck Tractor		0		perating Authority ation	N	D
VIN 3UTVS25	36P8768717	# of Inspe	ctions: 2	Total Se	verity: 10	Percentage of	Total: 10.10%	Avg. Weight Per	Inspection: 5.0
Inspection Date	Inspection ID	Inspection State	Location Description	Total Severity	# of Violations	Shipper Name	Inspection Level	Post Accident	Out of Service
05/21/2024	81758727	ID	186MP60	6	1		3	No	No
BAS	SIC	Unit	Гуре	Sev	erity	Descr	ription	Out of S	Service
Vehicle Ma	intenance	Semi 1	Frailer		6	393.9TS:Inoperation	ative turn signal	N	D
Inspection Date	Inspection ID	Inspection State	Location Description	Total Severity	# of Violations	Shipper Name	Inspection Level	Post Accident	Out of Service
09/07/2022	76554807	NM	OROGRANDE PORT OF ENTRY	4	1	NA	1	No	Yes
BAS	SIC	Unit	Гуре	Sev	erity	Descr	ription	Out of s	Service
Vehicle Ma	intenance	Semi 1	Trailer		4	396.3A1B:Bra	akes (general)	N	0
VIN 1JJV532		# of Inspe		Total Se	verity: 21		Total: 21.21%	Avg. Weight Per	Inspection: 21.0
Inspection Date	Inspection ID	Inspection State	Location Description	Total Severity	# of Violations	Shipper Name	Inspection Level	Post Accident	Out of Service
03/17/2024	81145205	CA	COTTONWOOD IF	21	5		1	No	Yes
BAS Vehicle Ma		Unit ⁻ Semi 1			erity 8		ription t and/or audible air	Out of S	
Vehicle Ma		Semi 1		4		393.47E:Clamp/Roto-Chamber type		No	
Vehicle Ma	intenance	Semi 1	railer	4		brake(s) out of adjustment 393.53B:Automatic brake adjuster		No	
Vehicle Ma	intenance	Semi 1	Frailer	3		CMV manufactured on or af 396.5A:Failing to ensure that vehicle			
Vehicle Maintenance		Semi 1	railer	2		is properly lubrica 393.205C:Wheel fasteners loose and/or missing		No	
VIN 3AKJGLD52FSGD8471		# of Inspe	ections: 1	Total So	verity: 21		Total: 21.21%	Avg. Weight Per	Inspection: 21.0
Inspection Date	Inspection ID	Inspection State	Location	Total Severity	# of Violations	Shipper Name	Inspection Level	Post Accident	Out of Service
03/17/2024	81145205	CA	Description COTTONWOOD IF	21	5		1	No	Yes
BAS		Unit				Descr	ription	Out of S	
Vehicle Ma		Truck 1		Severity 8		393.75A3:Tire -flat and/or audible air leak		Ye	
Vehicle Maintenance		Truck 1	ractor		4	393.47E:Clamp/Roto-Chamber type brake(s) out of adjustment		No	
Vehicle Ma	Vehicle Maintenance							No	
	intenance	Truck 1	ractor		4	393.53B:Automa	tic brake adjuster ctured on or af	N	0



Carrier Software 1-800-646-5152

info@CarrierSoftware.com

Т

Vehicle Ma	aintenance	Truck	Tractor	2	2	393.205C:Wheel fasteners loose and/or missing		No	
VIN IJJV532	VIN IJJV532D8ML285194		ections: 1	Total Severity: 4		Percentage of Total: 4.04%		Avg. Weight Per	r Inspection: 4.0
Inspection Date	Inspection ID	Inspection State	Location Description	Total Severity	# of Violations	Shipper Name	Inspection Level	Post Accident	Out of Service
09/16/2023	79735464	CA	W/B LIVERMORE PLATFORM SCALE	4	1		2	No	No
BASIC		Unit Type		Severity		Description		Out of Service	
Vehicle Maintenance		Semi ⁻	Trailer		4		e system pressure No		o

-

Inspection Date	Report Number	Report State	Plate Number	Plate State	Туре	Severity Weight	Time Weight
06/12/2024	AP43050042	OR	YP89310	CA	Truck Tractor		2
FUJGLDR8CSBJ862 /IEWABLE BY AN AU	1 - Power Unit - Hours- THORIZED OFFICIAL	Of-Service Violation: 3 WITHOUT ENTERING	95.20BELDNVHOS (EL THE CMV.	.D) - THE ELD DISPLA	Y SCREEN IS NOT	5	
05/21/2024	0000238326	ID	YP62826	CA	Truck Tractor		2
AKJGLDR4HSHM58	10 - Power Unit - Unsaf	e Driving Violation: 392	2.60AUnauthorized pase	senger on board CMV		1	
AKJGLDR4HSHM58	10 - Power Unit - Vehic	le Maintenance Violatio	on: 393.9TSInoperative	turn signal		6	
05/08/2024	UE4H001152	CA	YP89310	CA	Truck Tractor		2
FUJGLDR8CSBJ862 ecorded the required (Of-Service Violation: 3	95.26BMotor carrier fail	ed to ensure that the E	LD automatically	1	
FUJGLDR8CSBJ862 pathered by the ELD	1 - Power Unit - Hours-	Of-Service Violation: 3	95.30B1Driver failed to	certify the accuracy of	the information	1	
IFUJGLDR8CSBJ862 Property Carrying Ver		Of-Service Violation: 3	95.3A3PROPDriving be	eyond 11 hour driving li	mit in a 14 hour period.	7	
IFUJGLDR8CSBJ862 aws, ordinances, and	1 - Power Unit - Unsafe regulations of the jurisc	e Driving Violation: 392 liction in which it is bei	.2Operating a commerc ng operated - Unsafe Dr	ial motor vehicle not in riving	accordance with the	0	
04/05/2024	2007000104	WA	YP89310	CA	Truck Tractor		2
03/17/2024	UDL9002771	CA	ZP13680	CA	Truck Tractor		2
AKJGLD52FSGD847	1 - Power Unit - Vehicle	e Maintenance Violatio	n: 393.205CWheel faste	eners loose and/or mis	sing	2	
AKJGLD52FSGD847	1 - Power Unit - Vehicle	e Maintenance Violatio	n: 393.47EClamp/Roto-	Chamber type brake(s) out of adjustment	4	
AKJGLD52FSGD847 0/20/1994 - air brake	1 - Power Unit - Vehicl	e Maintenance Violatio	n: 393.53BAutomatic br	ake adjuster CMV mar	nufactured on or after	4	
3AKJGLD52FSGD847	1 - Power Unit - OOS \	/ehicle Maintenance Vi	iolation: 393.75A3Tire -f	flat and/or audible air le	eak	8	
AKJGLD52FSGD847	1 - Power Unit - Vehicle	e Maintenance Violatio	n: 396.5AFailing to ensu	ure that vehicle is prop	erly lubricated	3	
01/02/2024	2066002541	WA	YP62826	CA	Truck Tractor		1
BAKJGLDR4HSHM58 Over On An Axle/Axle		Local Laws Violation: 3	392.2SLLEWA1State/Lo	ocal Laws - Excessive	Weight - 1-2500 Lbs	0	
11/07/2023	AASZ008974	OR	YP89310	CA	Truck Tractor		1
09/16/2023	UE2C003950	CA	YP89310	CA	Truck Tractor		1
FUJGLDR8CSBJ862	1 - Power Unit - Vehicle	e Maintenance Violatio	n: 396.3A1BLBrake sys	tem pressure loss		4	
09/13/2023	AAA2005661	OR	YP89310	CA	Truck Tractor		1
05/02/2023	NDUF003936	CA	YP62826	CA	Truck Tractor		1
12/09/2022	ND4P004939	CA	YP62826	CA	Truck Tractor		0
AKJGLDR4HSHM58	10 - Power Unit - State	Local Laws Violation:	392.2AUState Operating	g Authority Violation		0	
11/18/2022	6G5C0MWW59	ТХ	YP62826	CA	Truck Tractor		0
09/07/2022	4767M6YDK2	NM	YP62700	CA	Truck Tractor		0
	1 Bower Unit Vehicle	- Maintenance Violatio	n: 396.3A1BBrakes (gei	noral)		4	