

# **Table of Contents**

1. Overview	2. BASIC Scores History
3. BASIC Measures	4. KPI: BASIC Measures by Cargo Group
5. Estimated ISS Score	6. Investigation Results
7. Penalties History	8. Acute Critical Violations
9. Red Flag Violation Details	10. DOT Registration Information
11. DOT MCS-150 History	12. Crash Summary
13. Inspection Summary	14. KPI: Inspection Viol OOS Rates by Cargo Group
15. FHWA Registration Information	16. FHWA Insurance Information
17. FHWA Authorities	18. Severe Violations
19. Violation Report	20. Violation Summary
21. Violation Enforcement Chronology	22. Inspection Violations & OOS Counts
23. Radius Of Operation	24. Inspection & Crash Locations
25. Cargo Hot Spots	26. Inspection Violations & OOS Chronology
27. Percent of Insp & Crash by State	28. VIN Insp Summary by State
29. Violations By Unit Type	30. Equipment Ownership
31. Equipment Details	32. Vehicle Age
33. States of Power Unit Registrations	34. Equipment Acquisitions
35. Driver Details	36. Shared VIN Summary
37. Shipper Table	38. Safety Summary
39. Safety Details	40. Crash Detail Color Coded
41. Inspections with Shared Equipment	42. Inspection Tabular Details
43. Inspection Summary By Month	44. VIN Inspection Violation Details
45. Inspection History	



Business Address Contact Info FHWA Address Mailing Address

35 BIRCHWOOD PL (530)-713-5333 35 BIRCHWOOD PL 35 BIRCHWOOD PL

COLUSA, CA COLUSA, CA,95932 COLUSA, CA

JRGTRANSPORTINC2023@GMAIL.C

OM Phone: (530)-713-5333 95932-3273

Overview ToC

95932

**Operating Status:** AUTHORIZED FOR Property 3 other companies viewed this DOT in the past two months

Crash/PU ratio: 0.0%
Clean Inspection ratio: 83.33%

## Estimated BASIC Scores (as of 1/31/2025)

	Unsafe Driving	Hours of Service				HM Compliance	Crash
Relative Scores	0% ○	0% ○	0% ○	0% ○	0% 👁	0% ○	0% ○
Alert Status	No	No	No	No	No	No	No



Estimated Inspection Selection System (ISS) Score: 1

**Category:** Pass

There are no Scores for this BASIC

### BASIC Scores History - Hours of Service ToC

There are no Scores for this BASIC

#### BASIC Scores History - Driver Fitness ToC

There are no Scores for this BASIC

### BASIC Scores History - Controlled Substance ToC

There are no Scores for this BASIC

BASIC Scores History - Vehicle Maintenance ToC

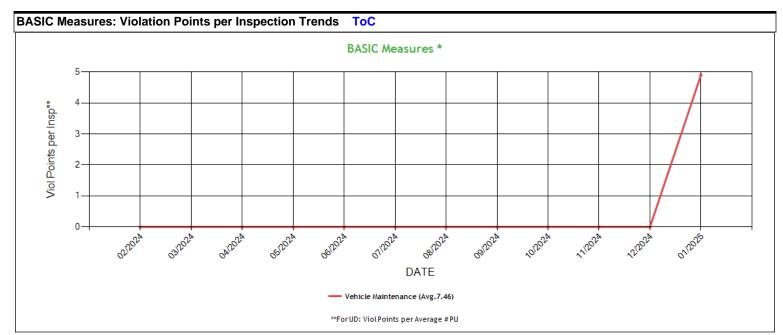
There are no Scores for this BASIC

BASIC Scores History - Crash ToC

There are no Scores for this BASIC

BASIC Scores History - Hazmat ToC

There are no Scores for this BASIC



<sup>\*</sup> BASIC Measures are the absolute SMS scores that are compared within each Safety Event Group to determine the BASIC Score percentiles. Averages based on fleets with 1-5 power units.



BASIC	Measures	s * - Tabl	e ToC												
UD-Unsafe	JD-Unsafe Driving, HOS-Hours of Service, DF-Driver Fitness, CS-Controlled Substances, VM-Vehicle Maintenance														
Date	UD Measure	UD AC	UD with Viol	HOS Measure	HOS AC	HOS with Viol	DF Measure	DF AC	DF with Viol	CS Measure	CS AC	CS with Viol	VM Measure	VM AC	VM with Viol
01/2025	0.00	N	0	0.00	Ν	0	0.00	Ν	0	0.00	N	0	4.90	Ν	1
12/2024	0.00	N	0	0.00	Ν	0	0.00	Ν	0	0.00	N	0	0.00	Ν	0
11/2024	0.00	N	0	0.00	N	0	0.00	N	0	0.00	N	0	0.00	Ν	0
10/2024	0.00	N	0	0.00	N	0	0.00	N	0	0.00	N	0	0.00	Ν	0
09/2024	0.00	N	0	0.00	N	0	0.00	N	0	0.00	N	0	0.00	Ν	0
08/2024	0.00	N	0	0.00	N	0	0.00	N	0	0.00	N	0	0.00	N	0
07/2024	0.00	N	0	0.00	N	0	0.00	N	0	0.00	N	0	0.00	Ν	0
06/2024	0.00	N	0	0.00	N	0	0.00	N	0	0.00	N	0	0.00	Ν	0
05/2024	0.00	N	0	0.00	N	0	0.00	N	0	0.00	N	0	0.00	N	0
04/2024	0.00	N	0	0.00	Ν	0	0.00	Ν	0	0.00	N	0	0.00	N	0
03/2024	0.00	N	0	0.00	N	0	0.00	N	0	0.00	N	0	0.00	N	0
02/2024	0.00	N	0	0.00	N	0	0.00	N	0	0.00	N	0	0.00	N	0

<sup>\*</sup> BASIC Measures are the absolute SMS scores that are compared within each Safety Event Group to determine the BASIC Score percentiles.

KPI: BASIC Measures	KPI: BASIC Measures by Fleet Size and Cargo Group ToC													
Fleet Size: 1-5 PUs														
	Unsafe D	nsafe Driving Hours of		Service	ce Driver Fitness		Controlled Substance		Vehicle Maintenance		HM Compliance		Crash	
Cargo Group (Companies)	Avg.	Comp. to Avg.	Avg.	Comp. to Avg.	Avg.	Comp. to Avg.	Avg.	Comp. to Avg.	Avg.	Comp. to Avg.	Avg.	Comp. to Avg.	Avg.	Comp. to Avg.
General Freight (483104)	0.79	Better	0.23	Better	0.20	Better	0.02	Better	1.91	Worse	0.01	Better	0.06	Better
JRG SHOKER TRANS INC	0.0	0	0.00	)	0.00	0	0.00	)	4.90	)	0.00	)	0.00	0

Estimated ISS Score: 1 Pass ToC About the Inspection Selection System

timated ISS Score History - Table ToC										
Date	Estimated ISS Score	Recommendation	Algorithm							
01/31/2025	1	Pass	Safety Algorithm							
12/27/2024	1	Pass	Safety Algorithm							
11/29/2024	1	Pass	Safety Algorithm							
10/25/2024	1	Pass	Safety Algorithm							
09/27/2024	1	Pass	Safety Algorithm							
08/30/2024	70	Optional Inspect	Insufficient Data Algorithm							
07/26/2024	70	Optional Inspect	Insufficient Data Algorithm							
06/28/2024	70	Optional Inspect	Insufficient Data Algorithm							
05/31/2024	70	Optional Inspect	Insufficient Data Algorithm							
04/26/2024	62	Optional Inspect	Insufficient Data Algorithm							
03/29/2024	63	Optional Inspect	Insufficient Data Algorithm							
02/23/2024	63	Optional Inspect	Insufficient Data Algorithm							

Investigation Results ToC

No Investigations reported on FMCSA website



Penalties History ToC

There is a problem with the Penalties data on FMCSA website.

Acute Critical Violations (Based on Investigations as per CSA Methodology Appendix A) ToC

No Data

No red flag violations in the last 24 months

<b>DOT Registration Info</b>	DOT Registration Information: The following information on this specific DOT # is from the Federal DOT (as of Operating Authority										
DOT Registration: 01/31/20	024 Total Power Uni	ts: 1 Total T	rucks: 1 To	otal Trailers: 1 Total Passenger Vehicles:							
Status	Entity Type	Organization Type	Nation	Total Cars	Drivers / CDL Drivers						
Α	С	-	US	0	1/1						
MCS-150 Date	Op Codes	Shipper Op Codes	Shipper HazMat Op Codes	Latest Review Type	Latest Review Document Number(Date)						
01/31/2024	А				()						
MCS-150 Mileage (Year)	Record Update Date	Transports Hazmats	DOT Census Date	Recordable Accident Rate	Preventable Accident Rate						
()*	01/31/2024	N	01/31/2024	0%	0%						
MCS-151 Mileage	Safety Rating (Date)	SEA Accident	SEA Driver	SEA Vehicle	SEA Management						
0	None (None)	0%	0%	0%	0%						
Classificat	Classification Codes Cargo Carried (per MCS-150)										
Authorized	d-For-Hire	General Freight									

DOT MCS-150 History ToC (as of - DOT census)

No Data for DOT MCS-150 History

Crash Summary Chart Toccrashes Summary - Chart (based on all available crash data)

No Data

Crashes Summary - Table	(ba	sed on all a	available cr	ash data)	ToC					
	TOTAL	Last 6 months	7-12 months	13-18 months	19-24 months	25-30 months	30-36 months	37-41 months	42-48 months	Over 49 months
Total Reportable	0	0	0	0	0	0	0	0	0	0
Fatalities	0	0	0	0	0	0	0	0	0	0
Injuries	0	0	0	0	0	0	0	0	0	0
Tow Away	0	0	0	0	0	0	0	0	0	0
With Citations	0	0	0	0	0	0	0	0	0	0
Federal Recordable	0	0	0	0	0	0	0	0	0	0
Preventable	0	0	0	0	0	0	0	0	0	0
Crash per Pwr Unit	-	0.0%	0.0%	0.0%	0.0%	0.0%	0.0%	0.0%	0.0%	-



Inspection Summary Too

The following inspection information is based on results for 24 months prior to: 03/06/2025. Please note that the total inspections number is not necessarily the total of the vehicle, driver and hazmat inspections, as one inspection may have included any combination of the below inspections.

	vollide, artist and independent, as one inspection may have included any combination of the soletime positions.											
Overall	Vehicle	Driver	Hazmat									
(Please note that the total inspections number is not necessarily the total of the vehicle, driverand hazmat inspections, as one inspection may have included any combination of the below inspections)  Total Inspections: 6 Total Out of Service: 0  Out of Service: 0% National Average: 21.33% Difference: -21.33%	Total Inspections: 4 Total Out of Service: 0 Out of Service: 0.00% National Average: 25.44% Difference: -25.44%	Total Inspections: 5 Total Out of Service: 0 Out of Service: 0.00% National Average: 6.78% Difference: -6.78%	Total Inspections: 0 Total Out of Service: 0 Out of Service: 0.00% National Average: 2.97% Difference: -2.97%									

KPI: Inspection Viol OOS Rates by Cargo Group ToC									
	OVERALL		VEHICLE		DRIVER		HAZMAT		
Cargo Group	Average	Compared to Average							
General Freight	28.67%	Better	25.03%	Better	12.50%	Better	0.21%	Better	
JRG SHOKER TRANS INC	0%		0%		0%		0%		

FHWA Regist	FHWA Registration Information: The following data on this Motor Carrier is from the Federal Hwy Administration (as of 3/13/2024)										
Docket Number	DOT Number	Company Name	DBA Name	Address	City	State	Country	ZIP Code			
MC1613455	4187911	JRG SHOKER TRANS INC		35 BIRCHWOOD PL	COLUSA	CA	US	95932			
Phone Number	Fax Number	Mail Address	Mail City	Mail State	Mail Contry	Mail ZIP Code	Mail Phone Number	Mail Fax Number			
(530)-713-5333		35 BIRCHWOOD PL	COLUSA	CA	US	95932-3273					
Date of Last Change	Freight	Passenger	Household Goods	Active Authority	Pending Authority	Revocation Pending Authority					
3/13/2024	Υ	N	N	/ Common /	/	/					

Insurance Required (as of 04/30/2024) ToC										
Docket Number	Insurance Type	Insurance Required	Insurance on File							
MC1613455	BIPD	\$750k	\$750k							
MC1613455	Cargo	No	No							
MC1613455	Bond	No	No							

Active / Pe	nding Ir	surance	(as of 04/30/2024)							
Docket Number	Form	Туре	Insurance Carrier	Policy/Suret y	Coverage From	Coverage To	Required	On File	Effective Date	Cancel Date
MC1613455	91X	BIPD/Prim ary	LANCER INSURANCE COMPANY	CM0079233	\$0k	\$750k	\$750k	\$750k	03/06/2024	-

Insurance History (as of 04/30/2024)

No Data for Insurance History (as of 04/30/2024)



FHWA Authoritie	FHWA Authorities (as of 04/30/2024) ToC													
Docket#	L&I Name	Active Authority	Inactive Authority	Pending Authority	Revocation Pending Authority	Freight	Passenger	Household Goods						
MC1613455	JRG SHOKER TRANS INC	Common /				Yes	No	No						

Authority History (as of 04/30/2024)													
Docket Number	Sub	Auth Type	Original Action	Disposition									
MC1613455		COMMON	GRANTED 3/13/2024 12:00:00 AM										

Severe Violations (i.e. those with >= 8 points) - Chart ToC

No Data

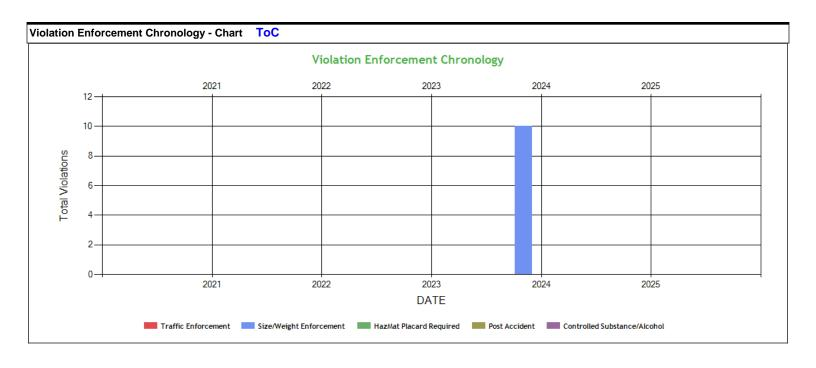
Severe Violations (i.e. those with >= 8 points) - Table

**No Data** 

Inspection Date	Inspection State	BASIC	Violation Description	oos	VIN	Severity Points
12/30/2024	CA	Vehicle Maintenance	393.55EB - AIR BRAKE - ABS MALFUNCTION LAMP DEFECTIVE ON TRAILERS MANUFACTURED ON OR AFTER MARCH 1 1998.	No	1JJV532D3ML247338	4
12/30/2024	CA	Vehicle Maintenance	393.45B2BAIR - AIR BRAKE - HOSE/TUBING DAMAGED OR NOT SECURED.	No	3AKJGLDR2HSHV5056	4
12/30/2024	CA	Vehicle Maintenance	393.11A1CSURR - CONSPICUITY SYSTEMS - TRUCK TRACTOR UPPER REAR RETRO REFLECTIVE SHEETING MISSING ON VEHICLE MANUFACTURED ON OR AFTER JULY 1 1997.	No	3AKJGLDR2HSHV5056	3
12/30/2024	CA	Vehicle Maintenance	393.11A1CSLRR - CONSPICUITY SYSTEMS - TRUCK TRACTOR LOWER REAR RETRO REFLECTIVE SHEETING MISSING ON VEHICLE MANUFACTURED ON OR AFTER JULY 1 1997.	No	3AKJGLDR2HSHV5056	3
12/30/2024	CA	Vehicle Maintenance	393.45B2B - AIR BRAKE - HOSE/TUBING DAMAGED OR NOT SECURED.	No	3AKJGLDR2HSHV5056	4

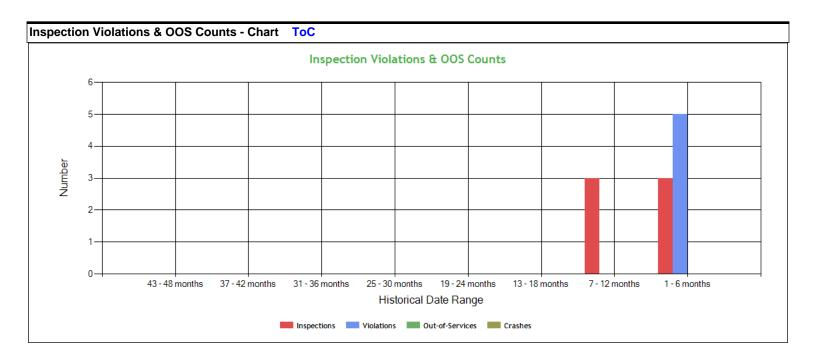


BASIC	Violation Group	Code	Description	# of Violations	# of OOS Violations	Severity Points
Vehicle Maintenance	Brakes All Others	393.55EB	AIR BRAKE - ABS MALFUNCTION LAMP DEFECTIVE ON TRAILERS MANUFACTURED ON OR AFTER MARCH 1 1998.	1	0	4
Vehicle Maintenance	Brakes All Others	393.45B2B	AIR BRAKE - HOSE/TUBING DAMAGED OR NOT SECURED.	1	0	4
Vehicle Maintenance	Brakes All Others	393.45B2BAIR	AIR BRAKE - HOSE/TUBING DAMAGED OR NOT SECURED.	1	0	4
Vehicle Maintenance	Reflective Sheeting	393.11A1CSURR	CONSPICUITY SYSTEMS - TRUCK TRACTOR UPPER REAR RETRO REFLECTIVE SHEETING MISSING ON VEHICLE MANUFACTURED ON OR AFTER JULY 1 1997.	1	0	3
Vehicle Maintenance	Reflective Sheeting	393.11A1CSLRR	CONSPICUITY SYSTEMS - TRUCK TRACTOR LOWER REAR RETRO REFLECTIVE SHEETING MISSING ON VEHICLE MANUFACTURED ON OR AFTER JULY 1 1997.	1	0	3





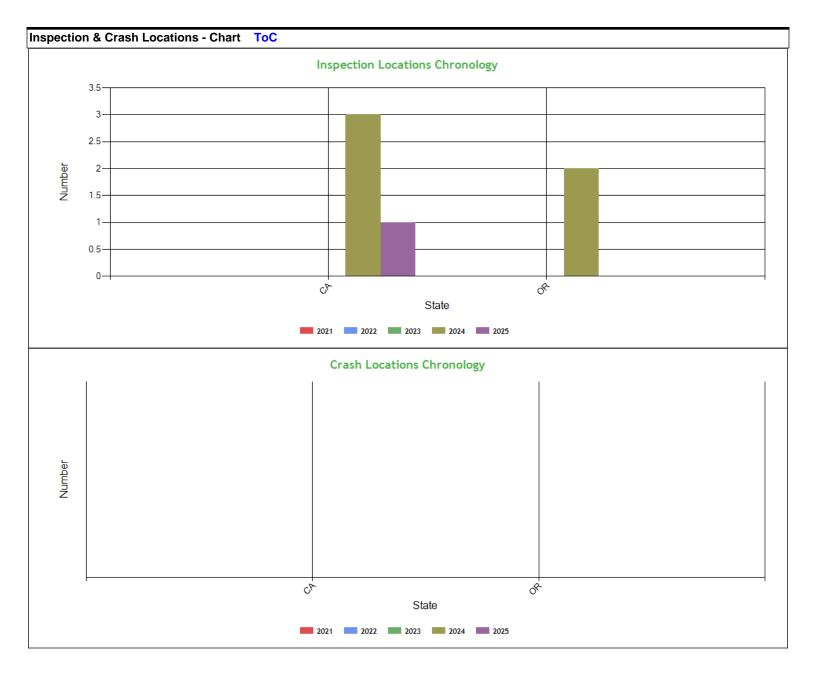
Violation Enforcement Chronology - Table	ToC				
	2021	2022	2023	2024	2025
Traffic Enforcement	0	0	0	0	0
Size/Weight Enforcement	0	0	0	10	0
HazMat Placard Required	0	0	0	0	0
Post Accident	0	0	0	0	0
Controlled Substance/Alcohol	0	0	0	0	0



nspection Violations & OOS Counts - Table												
Date Range	Inspections	Violations	Out-of-Services	Crashes								
TOTAL	6	5	0	0								
1 - 6 months	3	5	0	0								
7 - 12 months	3	0	0	0								
13 - 18 months	0	0	0	0								
19 - 24 months	0	0	0	0								
25 - 30 months	0	0	0	0								
31 - 36 months	0	0	0	0								
37 - 42 months	0	0	0	0								
43 - 48 months	0	0	0	0								

Radius of Ope	Radius of Operation (based on Inspections and Crashes during the past 3 years) ToC												
	Total	Drive between 0 and 50 miles radius	Drive between 51 and 200 miles radius	Drive between 201 and 300 miles radius	Drive between 301 and 400 miles radius	Drive between 401 and 500 miles radius	Drive between 501 and 600 miles radius	Drive beyond 600 miles radius					
Power Units (i.e. unique VINs)	1	0	0	0	1	0	0	0					
Percent	100%	0%	0%	0%	100%	0%	0%	0%					





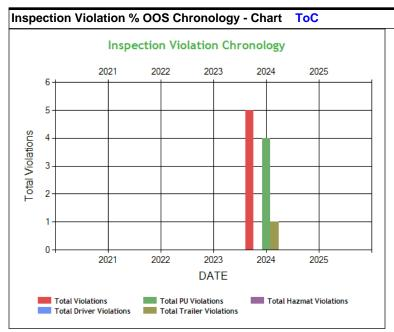
Insped	Inspection & Crash Locations - Table ToC																			
01.11		In	spection	าร		Violations				Out-of-Services				Crashes						
State	2021	2022	2023	2024	2025	2021	2022	2023	2024	2025	2021	2022	2023	2024	2025	2021	2022	2023	2024	2025
TOTA L	0	0	0	5	1	0	0	0	6	0	0	0	0	0	0	0	0	0	0	0
CA	0	0	0	3	1	0	0	0	6	0	0	0	0	0	0	0	0	0	0	0
OR	0	0	0	2	0	0	0	0	0	0	0	0	0	0	0	0	0	0	0	0

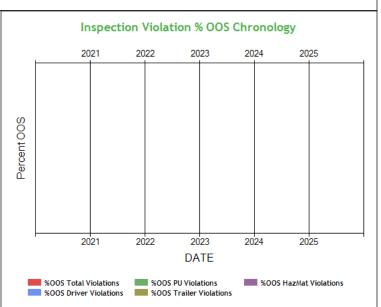
Hot Spo	Hot Spot Summary ToC														
Year	Month	Level 5	Level 5 %	Level 4	Level 4 %	Level 3	Level 3 %	Level 2	Level 2 %	Level 1	Level 1 %	Level 0	Level 0 %	Levels 1 - 5	Levels 1 - 5 %



2025	January (Partial)	0	0.00%	0	0.00%	0	0.00%	1	16.67%	0	0.00%	0	0.00%	1	16.67%
2024	December	0	0.00%	0	0.00%	1	16.67%	0	0.00%	0	0.00%	0	0.00%	1	16.67%
2024	September	0	0.00%	0	0.00%	0	0.00%	0	0.00%	0	0.00%	1	16.67%	0	0.00%
2024	July	0	0.00%	0	0.00%	0	0.00%	1	16.67%	0	0.00%	0	0.00%	1	16.67%
2024	May	0	0.00%	0	0.00%	0	0.00%	0	0.00%	0	0.00%	1	16.67%	0	0.00%
2024	April	0	0.00%	0	0.00%	0	0.00%	1	16.67%	0	0.00%	0	0.00%	1	16.67%
	Totals	0	0.00%	0	0.00%	1	16.67%	3	50.01%	0	0.00%	2	33.34%	4	66.68%

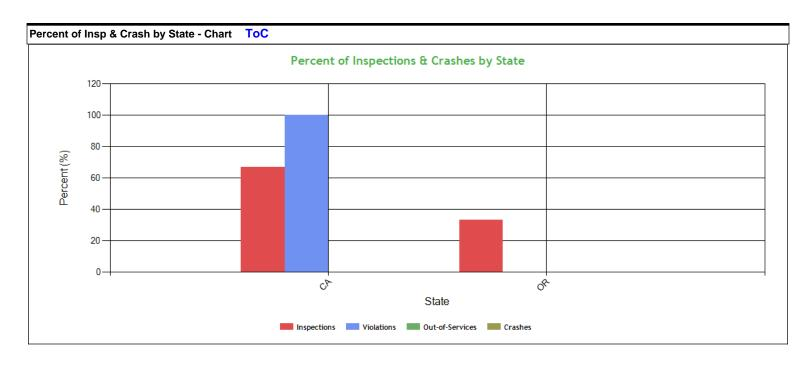
Hot Spot Analysis													
State	County	Level	Count	Percentage									
CA	Merced	3	1	16.67%									
CA	Tehama	2	2	33.33%									
CA	Colusa	2	1	16.67%									
Report generated using the last 12 full months of inspection data													





Inspection Violation % OOS Chronology - Table  ToC							
	2021	2022	2023	2024	2025		
Total Violations	0	0	0	5	0		
Total Out Of Services	0	0	0	0	0		
%OOS Total Violations	0	0	0	0	0		
Total Driver Violations	0	0	0	0	0		
Total Driver Out Of Services	0	0	0	0	0		
%OOS Driver Violations	0	0	0	0	0		
Total PU Violations	0	0	0	4	0		
Total PU Out Of Services	0	0	0	0	0		
%OOS PU Violations	0	0	0	0	0		
Total Trailer Violations	0	0	0	1	0		
Total Trailer Out Of Services	0	0	0	0	0		
%OOS Trailer Violations	0	0	0	0	0		
Total Hazmat Violations	0	0	0	0	0		
Total Hazmat Out Of Services	0	0	0	0	0		
%OOS HazMat Violations	0	0	0	0	0		





Percent of Insp	o & Crash by S	tate - Table	(based on Inspe	ction data from	the last 4 year	rs) ToC		
Inspections		ctions	Violations		Out-of-Services		Crashes	
State	Total	Percent	Total	Percent	Total	Percent	Total	Percent
	6	100	6	100	0	100	0	100
CA	4	66.7	6	100	0	0	0	0
OR	2	33.3	0	0	0	0	0	0

				each State	te			
VIN	Insp	Viol Pts	CA		Viol Pts CA			OR
		Insp	Viol Pts	Insp	Viol Pts			
TOTALS	12/ 28*	6/ 18**	4	18	2	0		
AKJGLDR2HSHV5056	6	14	4	14	2	0		
1JJV532D3ML247338	5	4	4	4	1	0		

Violations By Unit Type ToC								
# of Violations: 5 Total Severity: 18 based on inspections in the last 2 years								
Violation Unit: Power Unit	# of Violations: 4	Total Severity: 14	% of Total: 77.78%					
Viol. Group: Brakes All Others	# of Violations: 2	Total Severity: 8	% of Total: 44.44%					
Violation	Number of Occurences	Viol. Severity	Total Severity					
393.45B2B:AIR BRAKE - HOSE/TUBING DAMAGED OR NOT SECURED.	1	4	4					
393.45B2BAIR:AIR BRAKE - HOSE/TUBING DAMAGED OR NOT SECURED.	1	4	4					
Viol. Group: Reflective Sheeting	# of Violations: 2	Total Severity: 6	% of Total: 33.33%					
393.11A1CSLRR:CONSPICUITY SYSTEMS - TRUCK TRACTOR LOWER REAR RET	1	3	3					
393.11A1CSURR:CONSPICUITY SYSTEMS - TRUCK TRACTOR UPPER REAR RET	1	3	3					
/iolation Unit: Trailer	# of Violations: 1	Total Severity: 4	% of Total: 22.22%					



Viol. Group: Brakes All Others	# of Violations: 1	Total Severity: 4	% of Total: 22.22%
Violation	Number of Occurences	Viol. Severity	Total Severity
393.55EB:AIR BRAKE - ABS MALFUNCTION LAMP DEFECTIVE ON TRAI	1	4	4

Equipment Ownership ToCEquipment Ownership (based on MCS-150 dated 1/31/2024)							
	Trucks	Tractors	Trailers	Motor Coaches	Vans		
Owned	0	1	1	0	0		
Term Leased	0	0	0	0	0		
Trip Leased	0	0	0	0	0		
Total No.	0	1	1	0	0		

Equipment Details Power Units ToC									
VIN	Latest Insp Date	Year	Make	Model	Body Class	Body Type	Axles	Len	Fuel Type
3AKJGLDR2HS HV5056	01/14/2025	2017	FREIGHTLINER	Cascadia	Truck-Tractor	-	-	-	Diesel
Equipment Details Trailers									
	etano manera	•							
VIN	Latest Insp Date	Year	Make	Model	Body Class	Body Type	Axles	Len	Fuel Type

Vehicle Age ToC							
Year	# Power Units	PU Percentage	# Trailers	Trailres Percentage			
2021	0	0.00%	1	100.00%			
2017	1	100.00%	0	0.00%			
Based on 24 months of inspection of	data, see the live report for more option	ns					

States of Power Unit Registrations ToC		
State	CA	OR
Number of Power Units	1	1

Equipment Acquisitions - Table ToC								
	Power Units inspected for 1st time in past 12 months	Power Units inspected for 1st time in past 24 months	Power Units inspected during entire date range		Trailers inspected for 1st time in past 12 months	Trailers inspected for 1st time in past 24 months	Trailers inspected during entire date range	
Unique VINs	1	1	1		1	1	1	
Unique License Plates	1	1	1		1	1	1	
License Plate States	1	1	1		1	1	1	



Driver Details ToCDriver Details (based on MCS-150 dated 1/31/2024)							
	Within 100 mi	Beyond 100 mi	TOTAL				
# Drivers Interstate	0	1	1				
# Drivers Intrastate	0	0	0				
TOTAL	0	1	/				
Avg. # Trip Lease Drivers/Mo: 0 # Drivers Grand Total: 1 # Drivers Commercially Licensed: 1							

Shared	VIN	<b>Summary</b>	ToC
Oi iai ca	4 11 4	Oulling V	

No Data

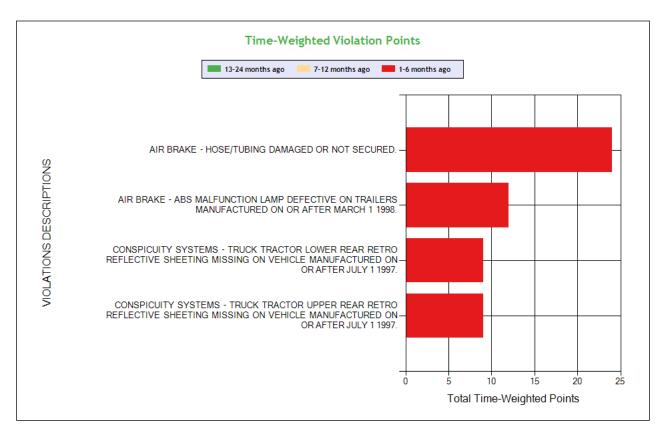
## SHIPPERS DETAIL ToC based on Inspection results for the last 4 years

Shipper Name	Number of Inspections	Shipper Name	Number of Inspections
No Shipper listed	3	HENRY SCHEIN INC	1
J R G SHOCKER	1	SHOKER TRANS INC	1

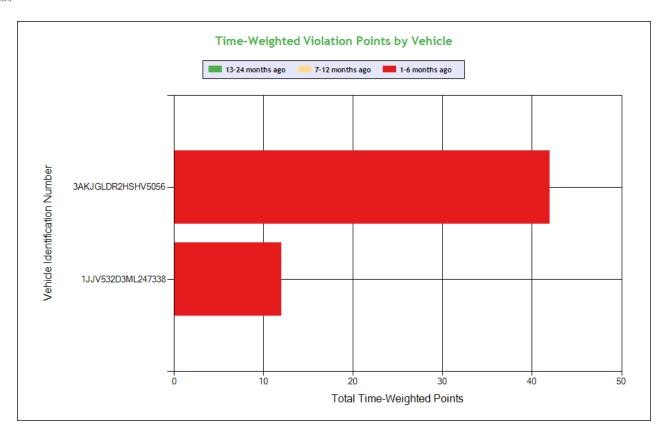


### Carrier Underwriting Report Safety Summary ToC









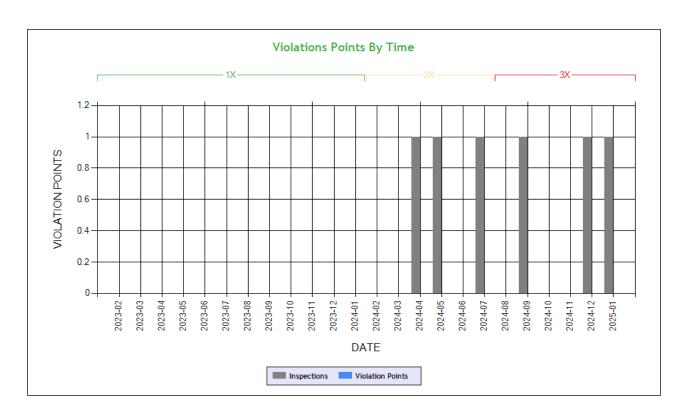
# See the Excel file for the complete analysis

# # Violations is in (1-6/7-12/13-24mo)

			Shaded = Out Of Ser	vice Violation			
Violation Group			Brakes All Others	Brakes All Others	Brakes All Others	Reflective Sheeting	Reflective Sheeting
Violation Description	Total Time- weighted Points by VIN	% of Total Time- weighted Points by VIN	AIR BRAKE - HOSE/TUBING DAMAGED OR NOT SECURED.	AIR BRAKE - HOSE/TUBING DAMAGED OR NOT SECURED.	AIR BRAKE - ABS MALFUNCTION LAMP DEFECTIVE ON TRAILERS MANUFACTURED ON OR AFTER MARCH 1 1998.	CONSPICUITY SYSTEMS - TRUCK TRACTOR LOWER REAR RETRO REFLECTIVE SHEETING MISSING ON VEHICLE MANUFACTURED ON OR AFTER JULY 1 1997.	CONSPICUITY SYSTEMS - TRUCK TRACTOR UPPER REAR RETRO REFLECTIVE SHEETING MISSING ON VEHICLE MANUFACTURED ON OR AFTER JULY 1 1997.
Driver Resp			Yes	Yes	Yes	Yes	Yes
Total Time-weighted Points			12	12	12	9	9
% Total Time-Wt Pts			22.22	22.22	22.22	16.67	16.67
3AKJGLDR2HSHV5056	42	77.78	12 (1/0/0)	12 (1/0/0)		9 (1/0/0)	9 (1/0/0)
1JJV532D3ML247338	12	22.22			12 (1/0/0)		

### SAFETY ANALYSIS TOC

## **Unsafe Driving**



Time-Weighted Violation Points - no data available to draw a chart
Time-Weighted Severity Points by Vehicle - no data available to draw a chart

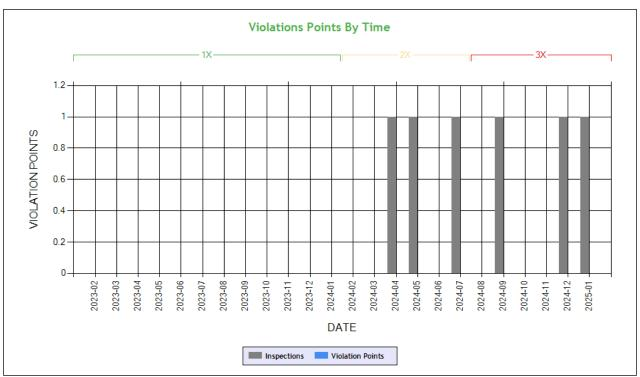
## See the Excel file for the complete analysis

# Violations is in (1-6/7-12/13-24mo)

Shaded = Out Of Service Violation		
Violation Group		
Violation Description	Total Time-weighted Points by VIN	% of Total Time-weighted Points by VIN
Driver Resp		
Total Time-weighted Points		
% Total Time-Wt Pts		

### **HOS Compliance**

Time-Weighted Violation Points - no data available to draw a chart Time-Weighted Severity Points by Vehicle - no data available to draw a chart





CONFIDENTIAL - Intended for use by Amerigo Insurance Agency - Date: 3/7/2025

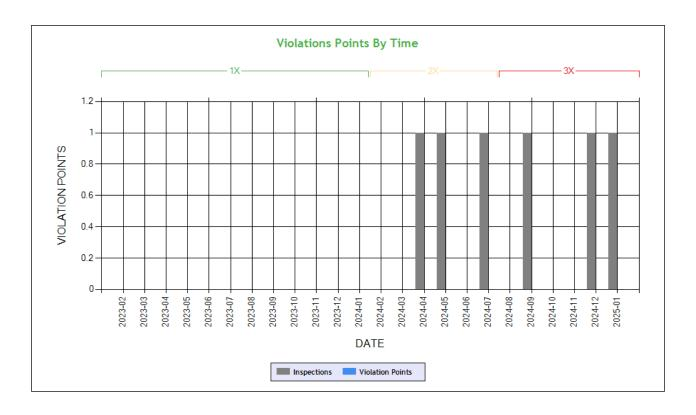
JRG SHOKER TRANS INC - DOT# 4187911 / MC1613455

# See the Excel file for the complete analysis

# Violations is in (1-6/7-12/13-24mo)

Shaded = Out Of Service Violation	I.	
Violation Group		
Violation Description	Total Time-weighted Points by VIN	% of Total Time-weighted Points by VIN
Driver Resp		
Total Time-weighted Points		
% Total Time-Wt Pts		

#### **Driver Fitness**



Time-Weighted Violation Points - no data available to draw a chart Time-Weighted Severity Points by Vehicle - no data available to draw a chart

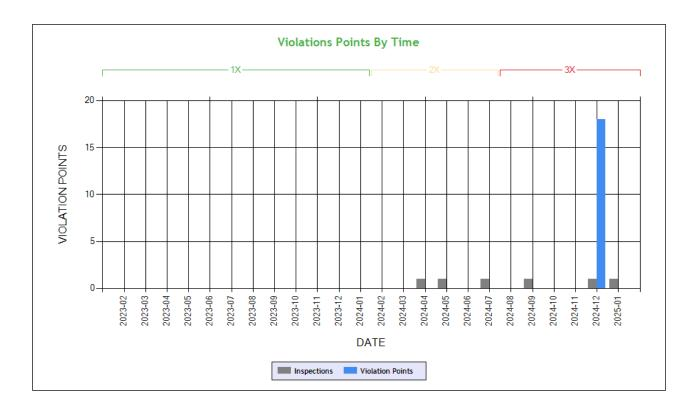
# See the Excel file for the complete analysis

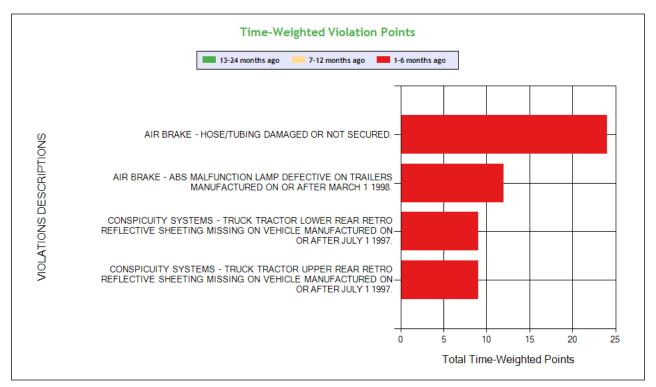
## # Violations is in (1-6/7-12/13-24mo)

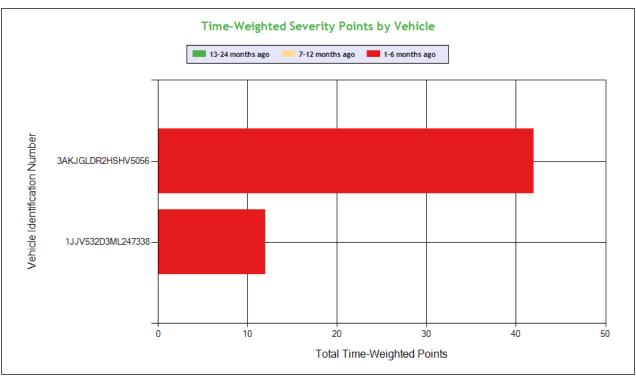
Shaded = Out Of Service Violation		
Violation Group		
Violation Description	Total Time-weighted Points by VIN	% of Total Time-weighted Points by VIN
Driver Resp		
Total Time-weighted Points		
% Total Time-Wt Pts		



#### **Vehicle Maintenance**









CONFIDENTIAL - Intended for use by Amerigo Insurance Agency - Date: 3/7/2025

JRG SHOKER TRANS INC - DOT# 4187911 / MC1613455

## See the Excel file for the complete analysis

## # Violations is in (1-6/7-12/13-24mo)

			Shaded = Out Of Ser	vice Violation			
Violation Group			Brakes All Others	Brakes All Others	Brakes All Others	Reflective Sheeting	Reflective Sheeting
Violation Description	Total Time- weighted Points by VIN	% of Total Time- weighted Points by VIN	AIR BRAKE - HOSE/TUBING HOSE/TUBING DAMAGED OR NOT SECURED.	AIR BRAKE - HOSE/TUBING DAMAGED OR NOT SECURED.	AIR BRAKE - ABS MALFUNCTION LAMP DEFECTIVE ON TRAILERS MANUFACTURED ON OR AFTER MARCH 1 1998.	CONSPICUITY SYSTEMS - TRUCK TRACTOR LOWER REAR RETRO REFLECTIVE SHEETING MISSING ON VEHICLE MANUFACTURED ON OR AFTER JULY 1 1997.	CONSPICUITY SYSTEMS - TRUCK TRACTOR UPPER REAR RETRO REFLECTIVE SHEETING MISSING ON VEHICLE MANUFACTURED ON OR AFTER JULY 1 1997.
Driver Resp			Yes	Yes	Yes	Yes	Yes
Total Time-weighted Points			12	12	12	9	9
% Total Time-Wt Pts			22.22	22.22	22.22	16.67	16.67
3AKJGLDR2HSHV5056	42	77.78	12 (1/0/0)	12 (1/0/0)		9 (1/0/0)	9 (1/0/0)
1JJV532D3ML247338	12	22.22			12 (1/0/0)		

### COLOR CODED CRASH TABLE TOC

No crashes have been reported by the DOT on this Motor Carrier INSPECTIONS WITH SHARED EQUIPMENT:
No Data



**LEGEND** 

**Vehicle Information** 

Inspection for DOT # being analyzed

Inspection for Different DOT #

**Crash Information for specific VIN** 

### **INSPECTION DETAILS for ALL Inspections**

PDF shows the first 100 Power Unit & Trailer VINs with most recent inspections using data from the last 4 years

### **POWER UNIT Inspections Section**

VIN: 3AKJGLDR2HSHV5056		Uni	Unit: Truck Tractor			Make: FREIGHTLINER			
rash Report No	o.	DOT	Date	State	Fatalities	Injuries	Tow Away	Veh	nicles Involved
R2017430069		1031258	01/25/2017	OR	0	0	Yes	2	
OT No: 41879	911	Docket No: N	/IC1613455	Name: JRG SH	OKER TRANS INC		Interst	ate: Yes	
Date	Unit License	Unit Lic State	Violation Unit	V	iolation Descriptio	n	Severity	oos	Citation
01/14/2025	ZP23500	CA	-		-		-	-	-
12/30/2024	ZP23500	CA	1	TRACTOR LOWER	R - CONSPICUITY SYS REAR RETRO REFLE IICLE MANUFACTURE JULY 1 1997.	ECTIVE SHEETING	3	No	
12/30/2024	ZP23500	CA	1	TRACTOR UPPER	R - CONSPICUITY SYS REAR RETRO REFLE IICLE MANUFACTURE JULY 1 1997.	CTIVE SHEETING	3	No	
12/30/2024	ZP23500	CA	1	393.45B2B - AIR BR	AKE - HOSE/TUBING SECURED.	DAMAGED OR NOT	4	No	DA249678
12/30/2024	ZP23500	CA	1	393.45B2BAIR - AIF	R BRAKE - HOSE/TUB NOT SECURED.	ING DAMAGED OR	4	No	DA249678
12/30/2024	ZP23500	CA	D		395.8D5HOSF		0	No	
09/19/2024	ZP23500	CA	-		-		-	-	-
07/31/2024	ZP23500	CA	-	<u> </u>	<u>-</u>	<u> </u>	-	-	-
05/10/2024	ZP23500	CA	-		-		-	-	-
04/17/2024	ZP23500	CA	-		-		-	-	-



Date	Unit License	Unit Lic State	Violation Unit	Violation Description	Severity	oos	Citation
08/03/2023	YP43179	CA	-	-	-	-	-
07/26/2023	YP43179	CA	-	-	-	-	-
06/17/2023	YP43179	CA	D	395.22H4 - Driver failed to maintain supply of blank driver's records of duty status graph-grids	1	No	
04/03/2023	YP43179	CA	-	<u>-</u>	-	-	-
03/27/2023	YP43179	CA	-	<u>-</u>	-	-	-
03/12/2023	YP43179	CA	-	-	-	-	-
02/13/2023	YP43179	CA	-	<u>-</u>	-	-	-
02/13/2023	YP43179	CA	1	393.45D - Brake connections with leaks/constrictions	4	No	
01/11/2023	YP43179	CA	-	-	-	-	-
12/31/2022	YP43179	CA	-	-	-	-	-
12/29/2022	YP43179	CA	-	-	-	-	-
12/26/2022	YP43179	CA	-	-	-	-	-
12/22/2022	YP43179	CA	1	393.48A - Inoperative/defective brakes	4	No	
12/22/2022	YP43179	CA	1	393.75A3 - Tire -flat and/or audible air leak	8	Yes	
12/22/2022	YP43179	CA	1	396.3A1B - Brakes (general)	4	No	
11/06/2022	YP43179	CA	-	-	-	-	-
10/31/2022	YP43179	CA	-	-	-	-	-
08/24/2022	YP43179	CA	-	-	-	-	-
08/23/2022	YP43179	CA	1	393.207A - Axle positioning parts defective/missing	7	Yes	
08/23/2022	YP43179	CA	1	393.45B2 - Failing to secure brake hose/tubing against mechanical damage	4	No	
08/23/2022	YP43179	CA	1	393.9TS - Inoperative turn signal	6	No	
08/10/2022	YP43179	CA	D	392.2C - Failure to obey traffic control device	5	No	
08/10/2022	YP43179	CA	D	395.22G - Portable ELD not mounted in a fixed position and visible to driver	1	No	
08/10/2022	YP43179	CA	D	395.8E1PC - False Record of Duty Status - Improper use of Personal Conveyance Exception	7	Yes	
08/04/2022	YP43179	CA	D	392.2C - Failure to obey traffic control device	5	No	
05/25/2022	YP43179	CA	-	-	-	-	
05/05/2022	YP43179	CA	-	-	-	-	-
04/24/2022	YP43179	CA	1	393.47E - Clamp/Roto-Chamber type brake(s) out of adjustment	4	No	VERBAL
04/24/2022	YP43179	CA	1	393.53B - Automatic brake adjuster CMV manufactured on or after 10/20/1994 - air brake	4	No	
OT No: 1771	426	Docket No: M	C646682	Name: STAR EXPRESS TRUCKING INC	Inters	state: Yes	
Date	Unit License	Unit Lic State	Violation Unit	Violation Description	Severity	oos	Citation
12/07/2021	XP77205	CA	1	393.9TS - Inoperative turn signal	6	No	
12/07/2021	XP77205	CA	1	396.3A1BL - Brake system pressure loss	4	No	
08/19/2021	XP77205	CA	1	393.45B2UV - Brake Hose or Tubing Chafing and/or Kinking Under Vehicle	4	Yes	
08/19/2021	XP77205	CA	1	393.9TS - Inoperative turn signal	6	No	CW77739
05/10/2021	XP77205	CA	-	<u>-</u>	-	-	-
02/11/2021	XP77205	CA	-	-	-	-	
08/03/2020	XP77205	CA	-	-	-	-	-
OT No: 1031	258	Docket No: M	C430316	Name: KELLE'S TRANSPORT SERVICE LLC	Inters	state: Yes	
Date	Unit License	Unit Lic State	Violation Unit	Violation Description	Severity	oos	Citation
11/27/2019	Z049108	UT	-	-	-	-	-
08/26/2018	Z049108	UT	-	-	-	-	-
04/16/2018	Z049108	UT	-	<del>-</del>	-	_	-
06/28/2017	Z049108	UT	-	-	-	_	
,, <b></b>							
12/14/2016	Z049108	UT	-	-	-	-	-

# **TRAILER Inspections Section**



VIN: 3AKJGLE	DR2HSHV5056		<u>U</u> ni	t: Truck Tractor		Year: 2017	Make: FREIGI	HTLINER	
Crash Report No		DOT	Date	State	Fatalities	Injuries	Tow Away		icles Involved
OR2017430069		1031258	01/25/2017	OR	0	0	Yes	2	
DOT No: 4187		Docket No: N			OKER TRANS INC			tate: Yes	
Date	Unit License	Unit Lic State	Violation Unit	Vio	olation Description		Severity	oos	Citation
01/14/2025	ZP23500	CA	-				-	-	-
12/30/2024	ZP23500	CA	1	TRACTOR LOWER I	- CONSPICUITY SYSTE REAR RETRO REFLECT CLE MANUFACTURED ( JULY 1 1997.	IVE SHEETING	3	No	
12/30/2024	ZP23500	CA	1	TRACTOR UPPER F	- CONSPICUITY SYSTE REAR RETRO REFLECT CLE MANUFACTURED ( JULY 1 1997.	IVE SHEETING	3	No	
12/30/2024	ZP23500	CA	1	393.45B2B - AIR BRA	KE - HOSE/TUBING DAN SECURED.	MAGED OR NOT	4	No	DA249678
12/30/2024	ZP23500	CA	1	393.45B2BAIR - AIR	BRAKE - HOSE/TUBING NOT SECURED.	DAMAGED OR	4	No	DA249678
12/30/2024	ZP23500	CA	D		395.8D5HOSF		0	No	
09/19/2024	ZP23500	CA	-		-		-	-	-
07/31/2024	ZP23500	CA	-		-		-	-	-
05/10/2024	ZP23500	CA	-		-		-	-	-
04/17/2024	ZP23500	CA	-				<u>-</u>	-	
DOT No: 3777	619	Docket No: N	MC1351097	Name: HERMES	S TRANS INC		Inters	tate: Yes	
Date	Unit License	Unit Lic	Violation		olation Description		Severity	oos	Citation
		State	Unit						
08/03/2023	YP43179	CA	<del>-</del>		-		-	-	
07/26/2023	YP43179	CA			-		-	-	
06/17/2023	YP43179	CA	D		ailed to maintain supply o s of duty status graph-grid		1	No	
04/03/2023	YP43179	CA			-		-	-	-
03/27/2023	YP43179	CA	<del>-</del>		-		-	-	-
03/12/2023	YP43179	CA	-		-		-	-	-
02/13/2023	YP43179	CA	-		-		-	-	-
02/13/2023	YP43179	CA	1	393.45D - Brake	connections with leaks/c	onstrictions	4	No	
01/11/2023	YP43179	CA	-		-		-	-	
12/31/2022	YP43179	CA	-		-		-	-	-
12/29/2022	YP43179	CA	-		-		-	-	-
12/26/2022	YP43179	CA	-		-		-	-	-
12/22/2022	YP43179	CA	1		- Inoperative/defective bra		4	No	
12/22/2022	YP43179	CA	1		Tire -flat and/or audible a	nir leak	8	Yes	
12/22/2022	YP43179	CA	1	396.	3A1B - Brakes (general)		4	No	
11/06/2022	YP43179	CA	<del>-</del>		-		-	-	-
10/31/2022	YP43179	CA	<del>-</del>		-		-	-	-
08/24/2022	YP43179	CA	-	000 0074			<u>-</u>	-	-
08/23/2022 08/23/2022	YP43179 YP43179	CA CA	<u>1</u> 1	393.45B2 - Failin	e positioning parts defecting to secure brake hose/tu		7 4	Yes No	
00/00/0000	VD40470	C^			mechanical damage	-l		NI-	
08/23/2022	YP43179	CA CA	1		rs - Inoperative turn signa		6	No No	
08/10/2022	YP43179	CA CA	D D		lure to obey traffic control ELD not mounted in a fixe		<u>5</u> 1	No No	
08/10/2022	YP43179				visible to driver				
08/10/2022	YP43179	CA	D	Person	Record of Duty Status - In nal Conveyance Exception	n	7	Yes	
08/04/2022	YP43179	CA	D	392.2C - Fai	lure to obey traffic control	I device	5	No	
05/25/2022	YP43179	CA	<del>-</del>		-		-	-	-
05/05/2022	YP43179	CA	<del>-</del>				<u>-</u>	-	-
04/24/2022	YP43179	CA	1		o-Chamber type brake(s)		4	No No	VERBAL
04/24/2022	YP43179	CA	1	afte	brake adjuster CMV mar er 10/20/1994 - air brake		4	No	
DOT No: 1771	426	Docket No: N	MC646682	Name: STAR EX	KPRESS TRUCKING	INC	Inters	tate: Yes	



Date	Unit License	Unit Lic State	Violation Unit	Violation Description	Severity	oos	Citation
12/07/2021	XP77205	CA	1	393.9TS - Inoperative turn signal	6	No	
12/07/2021	XP77205	CA	1	396.3A1BL - Brake system pressure loss	4	No	
08/19/2021	XP77205	CA	1	393.45B2UV - Brake Hose or Tubing Chafing and/or Kinking Under Vehicle	4	Yes	
08/19/2021	XP77205	CA	1	393.9TS - Inoperative turn signal	6	No	CW777397
05/10/2021	XP77205	CA	-	-	-	-	-
02/11/2021	XP77205	CA	-	-	-	-	-
08/03/2020	XP77205	CA	-	-	-	-	-
DOT No: 1031	258	Docket No: I	MC430316	Name: KELLE'S TRANSPORT SERVICE LLC	Interstate: Yes		
Date	Unit License	Unit Lic State	Violation Unit	Violation Description	Severity	oos	Citation
11/27/2019	Z049108	UT	-	-	-	-	-
08/26/2018	Z049108	UT	-	-	-	-	-
04/16/2018	Z049108	UT	-	<u>-</u>	-	-	-
06/28/2017	Z049108	UT	-	- -	-	-	-
12/14/2016	Z049108	UT	-	-	-	-	-
08/23/2016	Z049108	UT	-	-	-	_	-

Inspection Summary By Month (based on inspections from the last 4 years) ToC											
Year-Month	Number of Inspections	Number of Power Units	Total Violations	Total OOS Inspections	Total Severity Points	Number of Crashes					
2025-01	1	1	0	0	0	0					
2024-12	1	1	6	0	18	0					
2024-09	1	1	0	0	0	0					
2024-07	1	1	0	0	0	0					
2024-05	1	1	0	0	0	0					
2024-04	1	1	0	0	0	0					

VIN Inspection	Violation Deta	ils ToC								
# of VINs: 2 # of Ir	sp: 2 Severity Wei	ght: 36 Avg. Weight	/VIN: 18.0 (based o	n inspections in the	last 4 years, showin	g top 50 VINs inspec	ted most recently)			
VIN 1JJV532	D3ML247338	# of Inspe	ections: 1	Total Severity: 18		Percentage of Total: 50.00%		Avg. Weight Per	Inspection: 18.0	
Inspection Date	Inspection ID	Inspection State	Location Description	Total Severity	# of Violations	Shipper Name	Inspection Level	Post Accident	Out of Service	
12/30/2024	83508375	CA	CHOWCHILLA RIVER IF	18	5	SHOKER TRANS INC	1	No	No	
BASIC		Unit	Туре	Sev	erity	Descr	iption	Out of	Service	
Vehicle M	aintenance	Semi Trailer			4	393.45B2B:A HOSE/TUBING DA SECU	AMAGED OR NOT	N	lo	
Vehicle Maintenance		Semi Trailer			4		393.45B2BAIR:AIR BRAKE - HOSE/TUBING DAMAGED OR NOT SECURED.		o	
Vehicle Maintenance		Semi Trailer			4	393.55EB:AIR BRAKE - ABS MALFUNCTION LAMP DEFECTIVE ON TRAI		N	No	
Vehicle M	aintenance	Semi	Trailer		3	393.11A1CSLRR:CONSPICUITY SYSTEMS - TRUCK TRACTOR LOWER REAR RET		N	o	
Vehicle Maintenance		Semi Trailer		3		393.11A1CSURR:CONSPICUITY SYSTEMS - TRUCK TRACTOR UPPER REAR RET		N	o	
VIN 3AKJGLI	VIN 3AKJGLDR2HSHV5056		# of Inspections: 1		verity: 18	Percentage of	Total: 50.00%	Avg. Weight Per	Inspection: 18.0	
Inspection Date	Inspection ID	Inspection State	Location Description	Total Severity	# of Violations	Shipper Name	Inspection Level	Post Accident	Out of Service	
12/30/2024	83508375	CA	CHOWCHILLA RIVER IF	18	6	SHOKER TRANS INC	1	No	No	
ВА	SIC	Unit	Туре	Sev	erity	Descr	iption	Out of Service		
Vehicle Maintenance		Truck	Truck Tractor		4		393.45B2B:AIR BRAKE - HOSE/TUBING DAMAGED OR NOT SECURED.		No	
Vehicle M	aintenance	Truck	Tractor		4	393.45B2BAIR:AIR BRAKE - HOSE/TUBING DAMAGED OR NOT SECURED.		No		



Vehicle Maintenance	Truck Tractor	4	393.55EB:AIR BRAKE - ABS MALFUNCTION LAMP DEFECTIVE ON TRAI	No
Vehicle Maintenance	Truck Tractor	3	393.11A1CSLRR:CONSPICUITY SYSTEMS - TRUCK TRACTOR LOWER REAR RET	No
Vehicle Maintenance	Truck Tractor	3	393.11A1CSURR:CONSPICUITY SYSTEMS - TRUCK TRACTOR UPPER REAR RET	No
	Truck Tractor	0	395.8D5HOSF	No

Inspection History	ToC						
Inspection Date	Report Number	Report State	Plate Number	Plate State	Туре	Severity Weight	Time Weight
01/14/2025	NEKW002954	CA	ZP23500	CA	Truck Tractor		3
12/30/2024	NDLY008707	CA	ZP23500	CA	Truck Tractor		3
3AKJGLDR2HSHV5056 - Power Unit - State/Local Laws Violation: 395.8D5HOSF							
3AKJGLDR2HSHV5056 - Power Unit - Vehicle Maintenance Violation: 393.11A1CSLRRCONSPICUITY SYSTEMS - TRUCK TRACTOR LOWER REAR RETRO REFLECTIVE SHEETING MISSING ON VEHICLE MANUFACTURED ON OR AFTER JULY 1 1997.							
3AKJGLDR2HSHV5056 - Power Unit - Vehicle Maintenance Violation: 393.11A1CSURRCONSPICUITY SYSTEMS - TRUCK TRACTOR UPPER REAR RETRO REFLECTIVE SHEETING MISSING ON VEHICLE MANUFACTURED ON OR AFTER JULY 1 1997.							
3AKJGLDR2HSHV5056 - Power Unit - Vehicle Maintenance Violation: 393.45B2BAIR BRAKE - HOSE/TUBING DAMAGED OR NOT SECURED.							
3AKJGLDR2HSHV5056 - Power Unit - Vehicle Maintenance Violation: 393.45B2BAIRAIR BRAKE - HOSE/TUBING DAMAGED OR NOT SECURED.							
3AKJGLDR2HSHV5056 - Power Unit - Vehicle Maintenance Violation: 393.55EBAIR BRAKE - ABS MALFUNCTION LAMP DEFECTIVE ON TRAILERS MANUFACTURED ON OR AFTER MARCH 1 1998.							
09/19/2024	AW36280045	OR	ZP23500	CA	Truck Tractor		3
07/31/2024	NDRU001177	CA	ZP23500	CA	Truck Tractor		3
05/10/2024	AAYB008534	OR	ZP23500	CA	Truck Tractor		2
04/17/2024	NEKW002019	CA	ZP23500	CA	Truck Tractor		2
Only the first 20 inspec	ctions are shown. See t	he live report for more	data.	<u> </u>		<u> </u>	

Page 26 © 2025 Carrier Software 1-800-646-5152 www.carriersoftware.com