

Table of Contents

1. Overview	2. BASIC Scores History
3. BASIC Measures	4. BASIC Measures by Cargo Group
5. Estimated ISS Score	6. Investigation Results
7. Penalties History	8. Acute Critical Violations
9. Red Flag Violation Details	10. DOT Registration Information
11. DOT MCS-150 History	12. Crash Summary
13. Inspection Summary	14. Inspection Viol OOS Rates by Cargo Group
15. FHWA Registration Information	16. FHWA Insurance Information
17. Severe Violations	18. Violation Report
19. Violation Summary	20. Violation Enforcement Chronology
21. Inspection Violations & OOS Counts	22. Radius Of Operation
23. Inspection & Crash Locations	24. Inspection Violations & OOS Chronology
25. Percent of Insp & Crash by State	26. Violations By Unit Type
27. Equipment Ownership	28. Equipment Details
29. Vehicle Age	30. Equipment Acquisitions
31. Driver Details	32. Shared VIN Summary
33. Shipper Table	34. Safety Summary
35. Crash Detail Color Coded	36. Inspections with Shared Equipment
37. Inspection Summary By Month	



Business Address Contact Info FHWA Address Mailing Address

5139 E RUSTIC PATCH RD (801)-810-7082 5139 E RUSTIC PATCH RD 5139 E RUSTIC PATCH RD

EAGLE MOUNTAIN, UT EAGLE MOUNTAIN, UT,84005 EAGLE MOUNTAIN, UT

84005 KARAMLLC13@GMAIL.COM **Phone:**(801)-810-7082 84005-6573

Overview ToC

Operating Status: NOT AUTHORIZED *Please Note: NOT AUTHORIZED does not apply to Private or

Intrastate operations.

One other company viewed this DOT in the past two months

Crash/PU ratio: 0.0%
Clean Inspection ratio: -100.0%

Estimated SMS Basic Scores (as of DATE 7/26/2024)

		Hours of Service			Vehicle Maintenance	HM Compliance	Crash
Relative Scores	0% ○	0% ○	0% ○	0% ○	0% ○	0% ○	0% ○
Alert Status	No	No	No	No	No	No	No

Estimated Inspection Selection System (ISS) score: 63

Category: Optional Inspect

* The Estimated ISS score is based on Insufficient Data Algorithm *

RΔ	SIC	Scores	History -	. I Incafa	Driving	ToC
DA	JIC.	ocores	HISTOLA .	· Ulisale	DHVIIIU	100

There are no Scores for this BASIC

BASIC Scores History - Hours of Service ToC

There are no Scores for this BASIC

BASIC Scores History - Driver Fitness ToC

There are no Scores for this BASIC

BASIC Scores History - Controlled Substance ToC

There are no Scores for this BASIC



BASIC Scores History - Vehicle Maintenance ToC

There are no Scores for this BASIC

BASIC Scores History - Crash ToC

There are no Scores for this BASIC

BASIC Scores History - Hazmat ToC

There are no Scores for this BASIC

BASIC Measures: Violation Points per Inspection Trends ToC

No inspection violations

BASIC Measures by Cargo Group ToC														
Fleet Size: 1-5 PUs														
	Unsafe Driving		Hours of Service Driver Fitness		Controlled Substance		Vehicle Maintenance		HM Compliance		Crash			
Cargo Group (Companies)	Avg.	Comp. to Avg.	Avg.	Comp. to Avg.	Avg.	Comp. to Avg.	Avg.	Comp. to Avg.	Avg.	Comp. to Avg.	Avg.	Comp. to Avg.	Avg.	Comp. to Avg.
General Freight (490371)	0.80	Better	0.25	Better	0.20	Better	0.02	Better	1.91	Better	0.01	Better	0.06	Better
KARAM LLC	0.0)	0.00)	0.00	0	0.0	0	0.00	0	0.00)	0.0	0

Estimated ISS Score: 63 Optional Inspect ToC About the Inspection Selection System

Investigation Results ToC

No Investigations reported on FMCSA website

Penalties History ToC

No Penalties reported on FMCSA website.

Acute Critical Violations (Based on Investigations as per CSA Methodology Appendix A) ToC

No Data

No red flag violations in the last 24 months



DOT Registration Info	rmation: The following	information on this s	pecific DOT # is from the	ne Federal DOT (as of (Operating Authority		
DOT Registration: 04/30/2	024 Total Power Uni	ts: 1 Total T	rucks: 1 To	otal Trailers: 1 Total Passenger Vehicle			
Status	Entity Type	Organization Type	Nation	Total Cars	Drivers / CDL Drivers		
A	С	-	US	0	1/1		
MCS-150 Date	Op Codes	Shipper Op Codes	Shipper HazMat Op Codes	Latest Review Type	Latest Review Document Number(Date)		
04/30/2024	A				- (01/01/1900)		
MCS-150 Mileage (Year)	Record Update Date	Transports Hazmats	DOT Census Date	Recordable Accident Rate	Preventable Accident Rate		
0 ()*	04/30/2024	N	01/01/1900	0%	0%		
MCS-151 Mileage	Safety Rating (Date)	SEA Accident	SEA Driver	SEA Vehicle	SEA Management		
0	None (None)	0%	0%	0%	0%		
Classificat	tion Codes	Cargo Carried (per MCS-150)					
Authorize	d-For-Hire		Genera	l Freight			

DOT MCS-150 History ToC (as of - DOT census)

No Data for DOT MCS-150 History

Crash Summary Chart ToCcrashes Summary - Chart (based on all available crash data)

No Data

Inspection Summary ToC

The following inspection information is based on results for 24 months prior to: 08/07/2024. Please note that the total inspections number is not necessarily the total of the vehicle, driver and hazmat inspections, as one inspection may have included any combination of the below inspections.

(Please note that the total inspections number is not necessarily the total of the vehicle, driver and hazmat inspections, as one inspection may have included any combination of the below inspections)

Total Inspections: 0
Total Out of Service: 0

Out of Service: 0% National Average: 22.21% Difference: -22.21% Vehicle
Total Inspections: 0
Total Out of Service: 0

Out of Service: 0.00% National Average: 25.88% Difference: -25.88% Driver
Total Inspections: 0
Total Out of Service: 0

Out of Service: 0.00% National Average: 7.28% Difference: -7.28% Hazmat

Total Inspections: 0
Total Out of Service: 0

Out of Service: 0.00% National Average: 3.47% Difference: -3.47%

Inspection Viol OOS Rates by Cargo Group ToC								
	OVERALL		VEHICLE		DRIVER		HAZMAT	
Cargo Group	Average	Compared to Average						
KARAM LLC	0%		0%		0%		0%	
No data								



FHWA Registration Information: The following data on this Motor Carrier is from the Federal Hwy Administration (as of 5/14/2024)									
Docket Number	DOT Number	Company Name	DBA Name	Address	City	State	Country	ZIP Code	
MC1638043	4233158	KARAM LLC		5139 E RUSTIC PATCH RD	EAGLE MOUNTAIN	UT	US	84005	
Phone Number	Fax Number	Mail Address	Mail City	Mail State	Mail Contry	Mail ZIP Code	Mail Phone Number	Mail Fax Number	
(801)-810-7082		5139 E RUSTIC PATCH RD	EAGLE MOUNTAIN	UT	US	84005-6573			
Date of Last Change	Freight	Passenger	Household Goods	Active Authority	Pending Authority	Revocation Pending Authority			
5/14/2024	Υ	N	N	/	/ Common /	/			

Insurance Required (as of 08/09/2024) ToC									
Docket Number	Insurance Type	Insurance Required	Insurance on File						
MC1638043	BIPD	\$750k	\$0k						
MC1638043	Cargo	No	No						
MC1638043	Bond	No	No						

Active / Pending Insurance (as of 08/09/2024)

No Data

Insurance History (as of 08/09/2024)

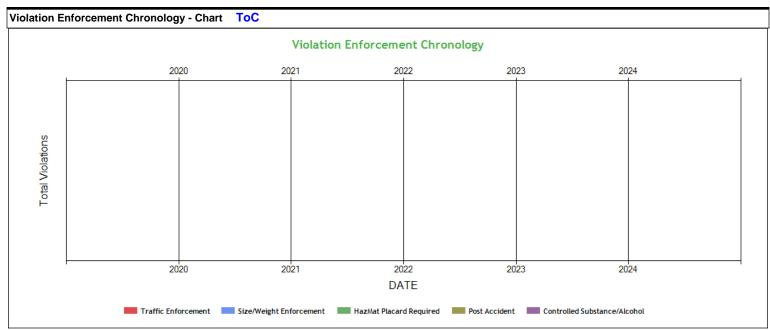
No Data for Insurance History (as of 08/09/2024)

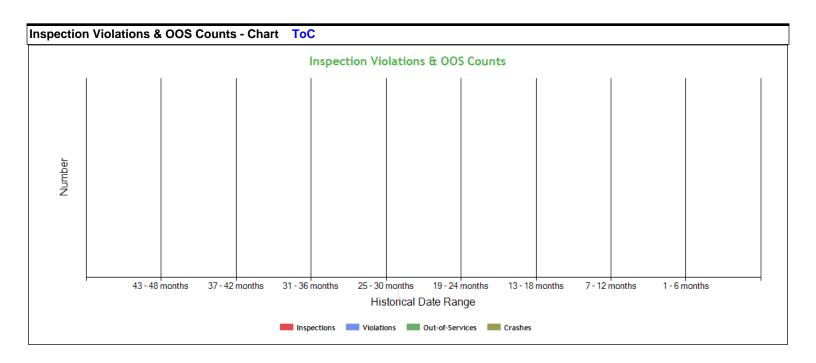
Severe Violations (i.e. those with >= 8 points) - Chart ToC

No Data

No data for Violation Report ToC

No data for Violation Summary







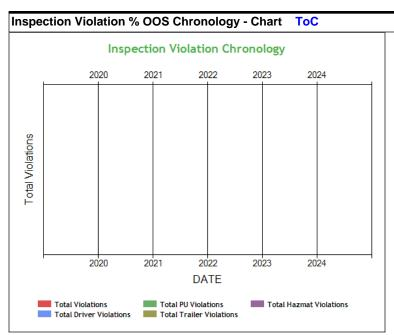
Something went wrong while generating Radius Of Operation

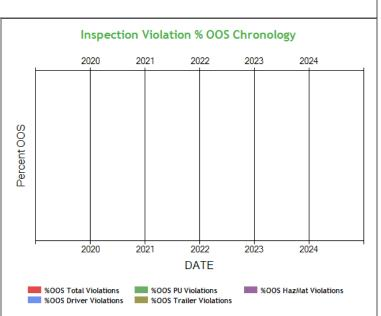
Inspection & Crash Locations - Table ToC

No Data



Carrier Software 1-800-646-5152 info@CarrierSoftware.com





Percent of Insp	p & Crash by S	tate - Table (based on Inspe	ction data from	the last 4 year	s) ToC		
24.44	Inspections		Viola	tions	Out-of-S	Services	Crashes	
State	Total	Percent	Total	Percent	Total	Percent	Total	Percent
	0	100	0	100	0	100	0	100

Violations By Unit Type ToC
of Violations: 0 Total Severity: 0

Equipment Owner	rship ToCEquipment	ToCEquipment Ownership (based on MCS-150 dated 4/30/2024)							
	Trucks	Tractors	Trailers	Motor Coaches	Vans				
Owned	0	1	1	0	0				
Term Leased	0	0	0	0	0				
Trip Leased	0	0	0	0	0				
Total No.	0	1	1	0	0				

No Equipment Details data No Vehicle Age data

Equipment Acquisitions - Table ToC									
	Power Units inspected for 1st time in past 12 months	Power Units inspected for 1st time in past 24 months	Power Units inspected during entire date range		Trailers inspected for 1st time in past 12 months	Trailers inspected for 1st time in past 24 months	Trailers inspected during entire date range		
Unique VINs	0	0	0		0	0	0		
Unique License Plates	0	0	0		0	0	0		
License Plate States	0	0	0		0	0	0		



Driver Details ToCDriver Details (based on MCS-150 dated 4/30/2024)									
	Within 100 mi	Beyond 100 mi	TOTAL						
# Drivers Interstate	0	1	1						
# Drivers Intrastate	0	0	0						
TOTAL	0	1	/						
Avg. # Trip Lease Drivers/Mo: 0 # Drivers Grand Total: 1 # Drivers Commercially Licensed: 1									

Shared VIN Summary	ToC

No Data

SHIPPERS DETAIL ToC based on Inspection results for the last 4 years

No Data



Carrier Underwriting Report Safety Summary ToC



Time-Weighted Violation Points - no data available to draw a chart
Time-Weighted Violation Points by Vehicle - no data available to draw a chart

See the Excel file for the complete analysis

Violations is in (1-6/7-12/13-24mo)

Shaded = Out Of Service Violation			
Violation Group			
Violation Description	Total Time-weighted Points by VIN	% of Total Time-weighted Points by VIN	
Driver Resp			
Total Time-weighted Points			
% Total Time-Wt Pts			

COLOR CODED CRASH TABLE TOC

No crashes have been reported by the DOT on this Motor Carrier INSPECTIONS WITH SHARED EQUIPMENT:
No Data

No data for Inspection Summary By Month